DOI: 10.1002/col.22639

RESEARCH ARTICLE



The impact of surface properties on photovoltaics' colour angular sensitivity: A comparison study for façade integration

Changying Xiang^{1,4,5} | Phil Green^{2,3} | Barbara Szybinska Matusiak^{1,4,5,6,7}

¹Department of Architecture and Technology, Norwegian University of Science and Technology (NTNU), Trondheim, Norway

²Department of Computer Science, Norwegian University of Science and Technology (NTNU), Trondheim, Norway

³Norwegian Colour and Visual Computing Laboratory, Department of Computer Science and Media Technology, Norwegian University of Science and Technology (NTNU), Trondheim, Norway

⁴Energy & Environment Group, Department of Architecture and Technology, Norwegian University of Science and Technology (NTNU), Trondheim, Norway

⁵The Light & Colour Centre, Department of Architecture and Technology, Norwegian University of Science and Technology (NTNU), Trondheim, Norway

⁶The Norwegian Academy of Technological Sciences (NTVA), Trondheim, Norway

⁷The International Daylight Academy (DLA), Zürich, Switzerland

Correspondence

Changying Xiang, Department of Architecture and Technology at Norwegian University of Science and Technology (NTNU), Trondheim, Norway. Email: changying.xiang@ntnu.no

Funding information

Norges Forskningsråd; Norges Teknisk-Naturvitenskapelige Universitet

Abstract

Revised: 5 February 2021

Facade integrated photovoltaics are a promising way to employ renewable energy technology in the built environment. The colours of facade integrated photovoltaics are essential to the overall aesthetic quality of buildings, especially in urban context. Currently, several brands of coloured photovoltaics are available in the market for architects, however, unlike traditional façade materials, the colorimetric characteristics of coloured PVs are rarely studied. To provide a foundation for further aesthetic research on facade integrated photovoltaics and to develop architectural design guidelines with facade integrated photovoltaics, a series of colour angular sensitivity experiments have been carried out on six different types of opaque coloured photovoltaics. The photovoltaic samples were measured from different distances and at different angles with a PR-655 spectroradiometer, in a series of laboratory and outdoor experiments. The experimental results show that the surface properties including colour, texture, and surface gloss have a strong impact on the photovoltaic's colour angular sensitivity. Goniochromatic phenomena have been found in samples with a spectrally selective coating technique (Kromatix photovoltaics) and samples with anti-reflective coatings with metallic texture (LOF metallic photovoltaics). Samples with selective filter technique and low-gloss rough finishing (ISSOL photovoltaics) show angular insensitivity for hue in different illumination conditions. Samples with mineral coating techniques (Sunage photovoltaics) show colour angular insensitivity in overcast illumination, while matt finishing leads to larger colour angular difference than gloss finishing in direct sunlight illumination. This study also proposed basic design suggestions to integrate different coloured photovoltaics according to their colour angular sensitivity characteristic from architectural perspective.

KEYWORDS

angular sensitivity, colour difference, FIPVs, gloss, goniochromism, PV, texture

This is an open access article under the terms of the Creative Commons Attribution-NonCommercial-NoDerivs License, which permits use and distribution in any medium, provided the original work is properly cited, the use is non-commercial and no modifications or adaptations are made. © 2021 The Authors. Color Research and Application published by Wiley Periodicals LLC.

1 | INTRODUCTION

Façade integrated photovoltaics (FIPVs) belongs to one of the most promising strategies to employ renewable energy in the building environment and to reduce greenhouse gas emissions. Traditional PV panels are not ideal for façade integration in many circumstances due to their black or dark blue colors, which are outside of the colour palette of most urban settlements. Recently, advanced techniques have been developed that can provide more colour options for opaque PVs, including (a) coloured anti-reflective coatings on solar cells, (b) products with special solar filters, (c) products with spectrally selective coatings, (d) products with mineral coatings etc.¹

From the architectural perspective, colour is a key factor of FIPVs that influences the aesthetic quality of building facades and urban images.^{2,3} It is essential for architects to understand the colour properties of these newly emerging façade materials and to be able to predict their potential colour appearance in different viewing scenarios illuminated by natural daylight. When integrated into the façades, opaque colour PVs will be seen from a wide range of observation locations, giving rise to different viewing angles and viewing distances, under different weather conditions. To have a better insight into the colour properties of current colour PVs and to promote the architectural application of FIPVs, 10 novel opaque coloured PV samples from 4 brands were collected (Table 1 and Figure 1) and examined in this study. From them, six representative coloured PVs are studied with a focus on their colour angular sensitivities.

The ISSOL white PV employs a technology developed by the Solaxess company. Kromatix green PV from company Swissinso uses a multi-layered coating with the interference effect to obtain a greenish colour. LOF PV samples are from the company LOF Solar: LOF Metallic gold and LOF Disco pink PVs have a highly directional, metallic texture while the Tile red and Lavender PVs have a more evenly distributed brown colour appearances. For the Sunage brand PV products, a mineral coating technique is applied to obtain different colours with a matt or a glossy surface.¹

2 | RESEARCH QUESTIONS

Choosing the right FIPVs and harmoniously integrating them into façades to match design visions is a challenge for architects. Architects need to know the colour characteristics of coloured PVs and to predict their colour performance in different viewing conditions, including the various viewing angles and distances from which they may be seen. This study aims to answer the following research questions:

- 1. For the collected opaque PV samples, how do the optical surface properties influence PVs angular colour sensitivities?
- 2. Is the angular colour sensitivity dependent on the viewing distance?
- 3. How can architects utilize these PVs for different façade integration scenarios?

Name	Colour technique	Finishing	Numbers in Figure 1
ISSOL white	Selective scattering and reflection filter	Low-medium glossy rough glass	1
Kromatix green	Spectrally selective coating	Low glossy transparent front cover	2
LOF metallic gold	Coloured anti-reflective coatings showing metallic texture	High glossy glass	3
LOF tile red	Coloured anti-reflective coatings hiding metallic texture	High glossy glass	4
LOF disco pink	Coloured anti-reflective coatings showing metallic texture	High glossy glass	5
LOF lavender	Coloured anti-reflective coatings hiding metallic texture	High glossy glass	6
Sunage terracotta glossy	Coloured mineral coating	Low-medium glossy glass	7
Sunage terracotta matt	Coloured mineral coating	Matte glass	8
Sunage light gray glossy	Coloured mineral coating	Low-medium glossy glass	9
Sunage anthracite matt	Coloured mineral coating	Matte glass	10

TABLE 1 List of 10 photovoltaic samples




FIGURE 1 Photovoltaic samples

TABLE 2 Experiments list

Experiments	Date	Place	Lighting condition	Measuring devices	Measuring distance and angles
NTNU daylight	Mar. 2019	NTNU Daylight lab	Artificial light mimics	RP-655	0.55 m
lab experiment	Jan. 2021		overcast diffusing daylight	Lux meter	45°
Outdoor	11 ам-1:30 рм	Urban open space,	Overcast daylight	RP-655	0.55/1.75/3.5/7 m
experiment 1	July 14, 2019	Trondheim, Norway		Lux meter	45°
Outdoor	13:40 рм-5:46 рм	Urban open space,	Direct sunlight	RP-655	0.55/1.75/3.5/7 m
experiment 2	July 17, 2019	Trondheim, Norway		Lux meter	45°



FIGURE 2 Artificial sky in Daylight lab of NTNU

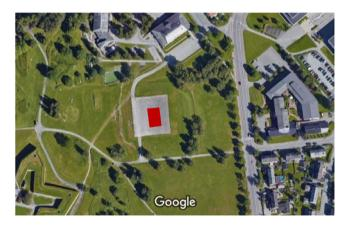



FIGURE 4 Outdoor experiment location (red square)



 $FIGURE \ 3 \quad \ \ Inside \ the \ artificial \ skylight \ octagonal \ cylinder$

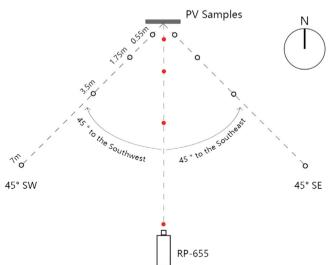


FIGURE 5 Experiment measurement diagram

▲ WILEY COLOR

3 | METHOD

3.1 | Literature review

Previous research shows that specular reflection properties of a surface (ie, gloss) can influence the colour appearance of traditional building materials such as wood. A wooden surface with a glossy coating can appear to have greater colour saturation than a one with a rough surface.⁴ Goniochromism (iridescence) is also an interesting phenomenon in which the observed colours of some surfaces change dramatically as the viewing angle changes. When a metallic flake pigment, pearlescent pigment, or light interference pigment is used in the material or coating, goniochromism can occur and may result in a variation of hue, lightness, and saturation.⁵ Ji et al present a novel approach of creating bright-coloured photovoltaics panels with excellent angular insensitivity by topping solar panels with a five-layer transreflective color filter. However, this type of PV product is not yet commercialized. Our review of XIANG ET AL.

the literature shows a paucity of research specifically addressing the relationship between the surface properties and the colour appearance of opaque coloured PVs for façade integration.

3.2 | Experimental methods

Through a series of measurements made in the laboratory and outdoors (summarized in Table 2), this study investigates the colorimetric properties of collected opaque colour PVs samples with changing parameters including viewing angles and viewing distance. In the first stage, measurements in well-controlled artificial skylight laboratory are conducted. In the second stage, semi-controlled outdoor experiments are carried out in overcast and sunny weather in Trondheim, Norway (63°N, 10°E).

A Photo Research PR-655 Spectroradiometer is used as the main measurement device. The aperture of the instrument has an angular subtense 1° , and thus the area of the

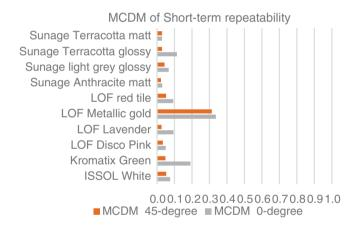
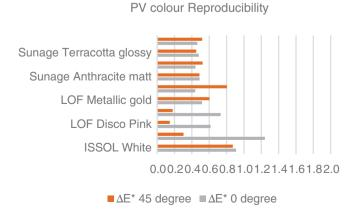
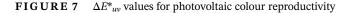


FIGURE 6 Mean colour difference from the mean value for short-term repeatability





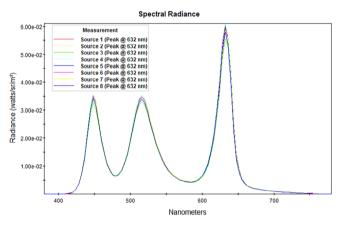


FIGURE 8 Spectral radiances of artificial sky source

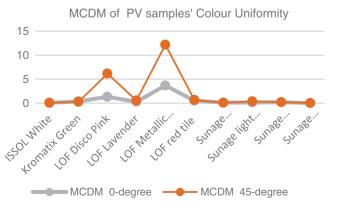


FIGURE 9 Mean colour difference from the mean of photovoltaic samples' colour uniformity

surface which is sampled varies with the measurement distance.

Spectral radiance measurements of the panels in different conditions were made with the PR-655. In each condition, a white reflectance standard (RS-3 Reflectance Standard) was also measured, and this measurement used to provide a reference white in colorimetric calculations, using the CIE 1964 standard colorimetric observer. CIE X_{10} , Y_{10} , Z_{10} , and CIELUV L_{10} , u' and v' values were obtained directly from the PR-655 interface, while CIELUV L^* , u^* , v^* , hue, chroma, and ΔE^*_{uv} values were calculated with Equations (1–3) below.

$$L * = 116f(Y/Y_n) - 16; u * = 13L * (u - u'_n); v * = 13L * (v - v'_n)$$
(1)

$$h_{uv} = \arctan(v * / u *); C *_{uv} = (u^{*2} + v^{*2})^{1/2}.$$
 (2)

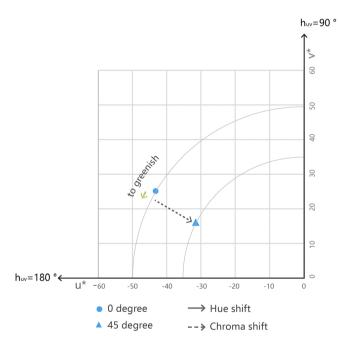




TABLE 3	MCDM value for PV colour uniformity	
---------	-------------------------------------	--

$$\Delta E *_{\rm uv} = \left((\Delta L *)^2 + (\Delta u *)^2 + (\Delta v *)^2 \right)^{1/2}.$$
 (3)

where: L^* , h_{uv} , C^* represents lightness, hue, and chroma, respectively.

 $f(Y/Y_n) = (Y/Y_n)1/3$ for $Y/Y_n > (6/29)3$ or $f(Y/Y_n) = (841/108) (Y/Y_n) + 4/29$ for $Y/Y_n \le (6/29)3$;

 u'_n, v'_n are values of u', v' for the reference white.

When colour difference $\Delta E^*_{uv} \le 2$, colours can be said to match. When $\Delta E^*_{uv} > 5$, two samples can be seen as two different colours with a noticeable difference between them.⁶ However, it should be noted that colour difference experiments normally use different viewing conditions than those that apply in our study.

3.2.1 | NTNU Daylight Lab experiment

Well-controlled experiments were carried out in the Daylight Laboratory in the Department of Architecture and Technology, NTNU. The Daylight Laboratory has a mirror box-type artificial sky, which can mimic evenly illuminated overcast daylight conditions (Figure 2). The ceiling of the artificial sky is made of regularly distributed RGBW LED-chips on top of two layers of diffusing canopy, and

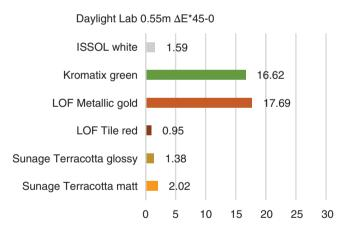


FIGURE 11 Daylight Lab 0.55 m ΔE^* 45-0 at 6500 K

PV	ISSOL white	Kromatix green	LOF disco pink	LOF lavender	LOF metallic gold	LOF red tile	Sunage anthracite matt	Sunage light gray glossy	Sunage terracotta glossy	Sunage terracotta matt
MCDM 0°	0.088	0.371	1.324	0.289	3.685	0.512	0.132	0.127	0.206	0.020
MCDM 45°	0.056	0.267	6.153	0.560	12.188	0.671	0.070	0.387	0.193	0.025

Abbreviations: MCDM, mean colour difference from the mean; PV, photovoltaic.

0.55 m distance	Measuring degree	Y ₁₀	u ′	ν'	L^*	u *	<i>v</i> *	Hue	Chroma	ΔE^*_{uv}
ISSOL	0	585.8	0.185	0.47	79.49	-11.99	-3.62	16.79	12.52	0.00
	45	560.3	0.1855	0.47	78.09	-11.27	-3.76	18.43	11.88	1.59
Kromatix green	0	225.1	0.1343	0.51	53.43	-43.27	25.49	-30.50	50.22	0.00
	45	163.7	0.1453	0.50	46.43	-30.97	16.78	-28.45	35.22	16.62
LOF metallic gold	0	119.7	0.2535	0.50	40.25	29.77	15.96	28.19	33.78	0.00
	45	135.7	0.2207	0.51	42.65	13.36	22.12	58.87	25.84	17.69
LOF red tile	0	7.601	0.2468	0.50	6.44	4.20	2.90	34.65	5.11	0.00
	45	7.496	0.2362	0.51	6.34	3.26	2.98	42.43	4.42	0.95
Sunage terracotta-glossy	0	49.17	0.2592	0.48	25.81	21.01	4.36	11.73	21.45	0.00
	45	53.43	0.2579	0.48	26.99	21.50	4.88	12.78	22.05	1.38
Sunage terracotta-matt	0	81.04	0.2403	0.48	33.39	18.97	4.17	12.39	19.42	0.00
	45	88.07	0.2416	0.48	34.78	20.34	4.66	12.89	20.87	2.02

TABLE 4 Colorimetric values of photovoltaic samples specified in daylight lab

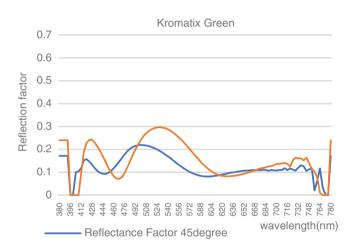


FIGURE 12 Spectral reflectance distribution of Kromatix Green photovoltaic at 0° and 45°

below the ceiling is an octagonal space where experiments can be carried out. The upper part of the octagonal space is equipped with mirrors to reflect light and the lower part is covered with black curtains to avoid any leakage of light between the interior and exterior. According to Matusiak and Braczkowski, this artificial sky can simulate CCT skylight in the range of 2000 to 18 000 K with a high fit to Planck's curve and possesses a high Colour Rendering Index, that is, $R_a > 85$ in the illuminance range of 2000 to 10 000 K. In the present study, the CCT was set at 6500 K to simulate overcast daylight. PV samples were mounted on a rotatable stage on the top of the operation table situated at the center of the artificial sky, such that change of measurement angle can be achieved by rotation of the stage. The PR-655 was mounted on a tripod, leveled at the same height as the center of the PV panels and was oriented with the optical axis pointed toward this center (Figure 3). The measurement distance was 0.55 m. By

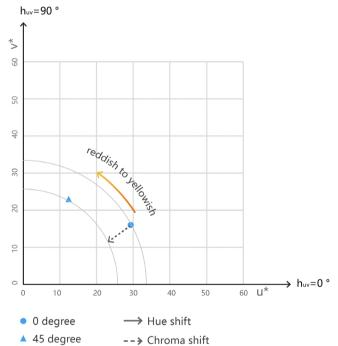


FIGURE 13 Hue and chroma shift of Kromatix Green photovoltaic in Daylight lab 6500 K condition

rotation of the stage, measurements were made at 0° and 45° to the normal of the panel.

3.2.2 | Outdoor experiments in overcast and sunny weather

Outdoor measurements in overcast weather were carried out at a park near Kristiansten Festning in Trondheim, Norway on 14th of July 2019 (Figure 4). These measurements were made from 11 AM to 1:30 PM (windspeed

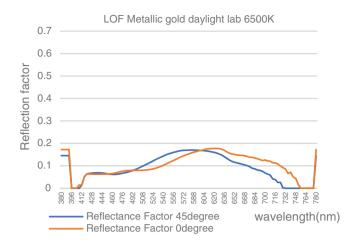


FIGURE 14 Reflectance factor of LOF metallic gold photovoltaic at 0° and 45°

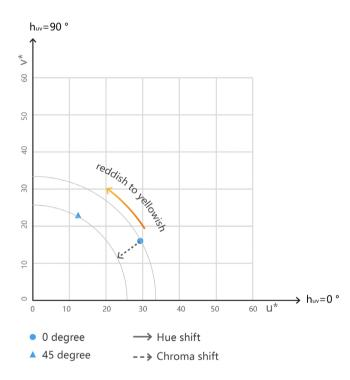


FIGURE 15 Hue and chroma shift of LOF metallic gold sample in Daylight lab 6500 K condition

approx 2-3 m/s, horizontal illumination level gradually rising from 20 100 to 37 000 lx). The PV panels were placed vertically on a tripod facing south at 1.35 m above the ground. The measurement distances were 0.55, 1.75, 3.5, and 7 m. Three different measurement angles were used as variable parameters: 0° , 45° southwest (45SW), and 45° southeast (45SE) (Figure 5).

Outdoor measurements in sunny weather were also made on 17th of July 2019 in Trondheim city, Norway. The measurement period was from 3:40 PM to 5:46 PM. The experimental setup was the same as for the outdoor experiment in overcast sky condition, with measuring 7

angles of 0° and 45° , while the measuring distance changes from 0.55 to 7 m (Figure 5).

4 | RESULTS

4.1 | Laboratory condition

Before the colour angular sensitivity investigation, shortterm repeatability, reproducibility, and the colour uniformity of 10 PV samples are tested. The mean colour difference from the mean (MCDM)⁷ is used for reporting instrumental short-term repeatability. All PV samples are measured continuously 25 times at 0.55 m distance in 6500 K CCT artificial skylight, with a measurement time interval between 5 and 10 seconds. Figure 6 shows the MCDM values of the 10 coloured PVs with measurement angles of 0° and 45° . The measurement instruments show reasonable short-term repeatability with all MCDMs less than 0.4 and most of them are less than 0.1. Then the colour reproducibility of the PVs and the light source is also tested. The PR-655 and artificial sky have been setup multiple times to measure the same spots on PV samples, Figure 7 shows the ΔE^*_{uv} values between different measurements.

The reproducibility of the artificial sky source and its measurement was tested by measuring the RS-3 Reflectance Standard eight times at a 45° angle and 0.55 m distance, resulting in an MCDM of 0.2072. The spectral radiance of multiple source measurements is demonstrated in Figure 8. The small ΔE^*_{uv} values and MCDM values show reasonable colour reproducibility in this experiment.

In the colour uniformity tests, colours of 5 locations on each panel are measured and the MCDM values calculated (Figure 9 and Table 3). All PVs show good colour uniformity except the LOF PVs with metallic texture: LOF Disco pink PV and LOF Metallic gold PV share obvious colour non-uniformity. Sunage glossy PVs have very good colour uniformity but the matt ones present even better colour uniformity. The colour uniformity test shows that, for various coloured PVs from LOF and Sunage brand, PVs' surface colour uniformity is largely dependent on their surface texture and gloss properties other than colour,; therefore, LOF metallic gold PV and LOF red tile PV could be used to represent the two typical LOF PVs, while Sunage Terracotta glossy PV and Terracotta matt PV are suitable to represent the Sunage brand.

Based on the results from the short-term repeatability, reproducibility, and colour uniformity tests, 6 coloured PVs from 10 samples were chosen for detailed colour angular sensitivity investigation: ISSOL White PV, Kromatix Green PV, LOF metallic gold PV, LOF red tile PV, Sunage Terracotta glossy PV and Sunage Terracotta matt PV. Table 3 shows the colorimetric values of the PV samples measured at 0.55 m in 6500 K CCT artificial skylight (Figure 10), and

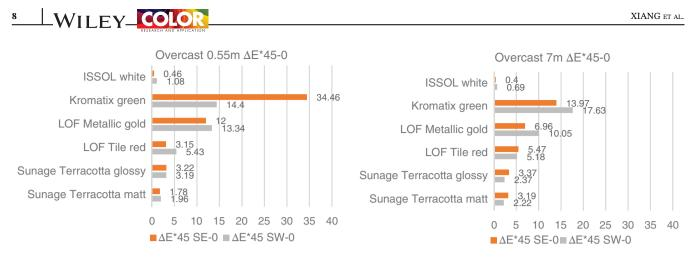


FIGURE 16 ΔE^* 45SW and ΔE^* 45SE in overcast condition at 0.55 m(left) and 7 m(right)

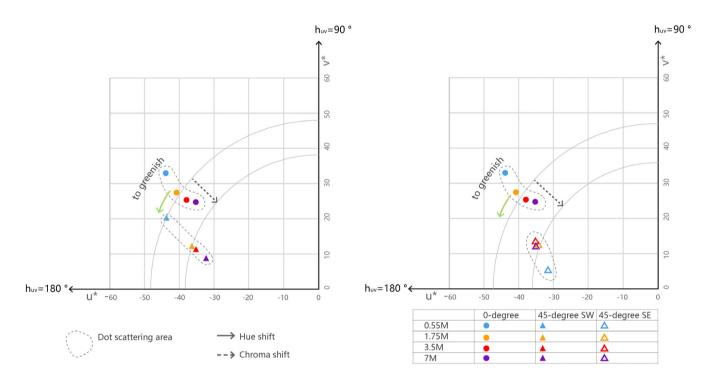


FIGURE 17 Hue and chroma shift of Kromatix Green photovoltaic in overcast condition

the colour difference between 45° and 0° measurements of all PV samples are illustrated in Figure 11 (Table 4).

In the Daylight Lab at 0.55 m measuring distance and measuring angle of 0° and 45°, Kromatix Green PV and LOF metallic gold PV show goniochromatic phenomena with high colour angular sensitivity (colour difference $\Delta E^*_{uv} \ge 10$), while other PV samples demonstrate stable colours (colour difference ΔE^*_{uv} less or close to 2). The detailed results are as below:

- 1. ISSOL white PV is stable in lightness, hue, and chroma values.
- 2. Kromatix Green PV shows a small hue shift in a greenish direction and large decreases in chroma (see Figures 12 and 13).

- 3. LOF metallic gold PV shows a hue shift to yellowish direction, a small chroma decrease (see Figures 14 and 15).
- 4. LOF red tile PV shows stable hue and chroma values.
- 5. Both Sunage terracotta PVs show stable hue and chroma values.

4.2 | Overcast condition

In the overcast condition, measurements from 45° SW and 45° SE are similar. Figure 12 shows the colour differences between different measuring angles at measurement distances of 0.55 and 7 m. LOF metallic gold PV

h_{uv}=90 ° huv=90 */ * 0 0 9 reddish to yellowish reddish to yellowish huv=180 ° =180 → huv=0 ° 50 -10 10 30 40 50 60 u* -10 60 U 20 0 40 0-degree 45-degree SW 45-degree SE 0.55M Dot scattering area → Hue shift 1 75M 3.5M -> Chroma shift



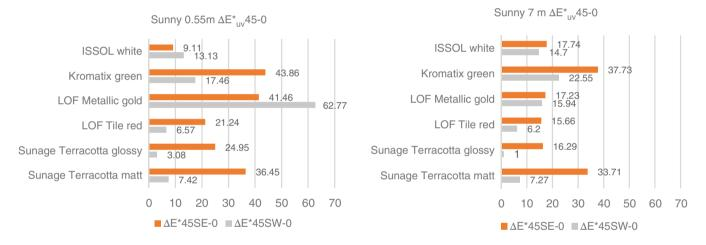


FIGURE 19 ΔE^*_{uv} 45SW and ΔE^*_{uv} 45SE in sunny condition at 0.55 m (left) and 7 m (right)

and Kromatix Green PV have the largest colour difference (ΔE^*_{uv} close or larger than 10), ISSOL white PV has the smallest colour difference (ΔE^*_{uv} close to 1) while other PV samples have colour differences ΔE^*_{uv} in the range of 2 to 6. For measuring distances of 1.75 and 3.5 m, the colour difference results have very similar trends to the data shown in Figure 16. In general, the experimental results in overcast daylight shows a good correlation with the results obtained in daylight lab, although the fluctuations of the outdoor illuminance may also amplify the colour angular difference.

Considering the hue and chroma of the panels: LOF metallic gold PV and Kromatix green PV demonstrated the same trend of hue and chroma shift as in the artificial lighting condition, the LOF red tile PV shows a slight

hue shift toward yellow (Figures 17 and 18), and other PV samples show stable hue and chroma values. When measurement distance increased to 7 m, the angular colour difference of LOF metallic gold PV reduced significantly. This could possibly be an effect of sampling a larger area.

4.3 | Sunny weather condition

In sunny weather, for all PV samples, direct sunlight incidence has a strong impact on the angular colour difference, and 45° SW and 45° SE measurements are not always similar. Figure 19 shows the general colour difference of PV samples measured at different angles at 0.55 and 7 m

9

COLOR_WILEY

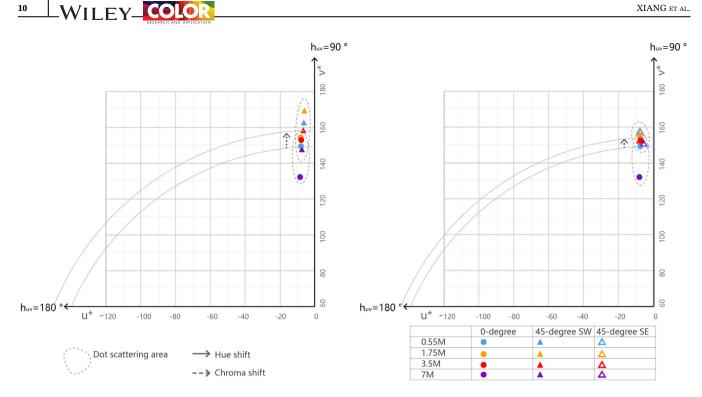


FIGURE 20 Hue and chroma shift of ISSOL photovoltaic in sunny condition

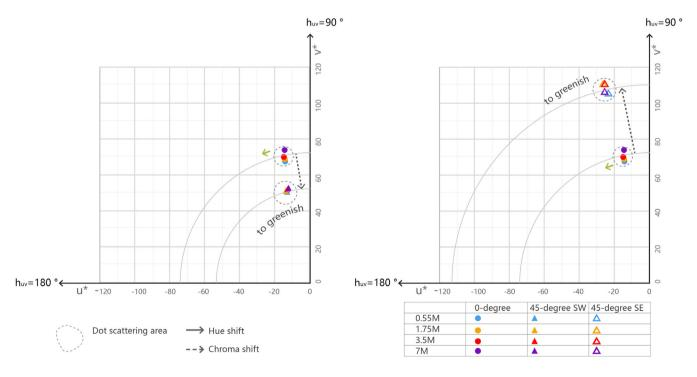


FIGURE 21 Hue and chroma shift of Kromatix green photovoltaic in sunny condition

distances: all PVs show large colour angular difference (ΔE^*_{uv} larger than 10) in at least one measuring angle, which is in common with results from measuring distances of 1.75 and 3.5 m. In detail, ISSOL white PV shows excellent hue angular stability in direct sunlight (Figure 20), while LOF metallic gold PV, LOF red tile PV and Kromatix

green PV share the same hue shift trend as in the overcast condition (Figures 21-23). Sunage terracotta glossy PV and Sunage terracotta matt PV show hue stability in different measurement angles but the chroma values fluctuate and contribute to the larger colour difference in sunny daylight compared with overcast condition.

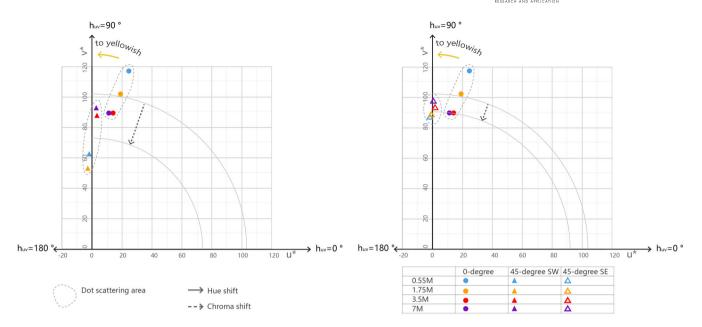


FIGURE 22 Hue and chroma shift of LOF metallic gold in sunny condition

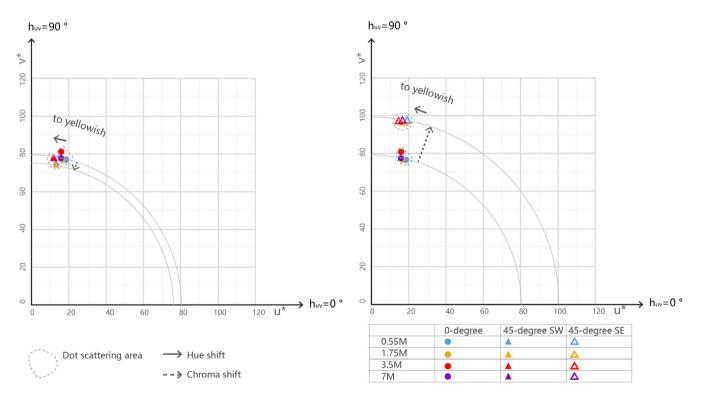


FIGURE 23 Hue and chroma shift of LOF red tile photovoltaic in sunny condition

ISSOL PV also shows hue stability but chroma fluctuation at different viewing distances. Both Sunage terracotta PVs and LOF red tile PV have more stable hue and chroma values than PVs with higher colour angular sensitivities (Kromatix green PV and LOF metallic gold PV).

5 | DISCUSSION

Regarding our first research question (how do the optical surface properties influence PVs angular colour sensitivities?), the measurements described above show that surface properties like coloration technology, texture, and

¹² WILEY COLOR

finishing glossiness have a strong impact on the panels' colour angular sensitivity. Kromatix PV with spectrally selective coating technique and LOF Metallic PV with anti-reflective coatings showing metallic texture are strongly goniochromatic. The LOF Tile red PV also shows a noticeable colour difference in overcast conditions. Sunage PVs with mineral coating techniques show very low colour angular sensitivity. ISSOL white PV with selective filter technique and low-gloss rough finishing shows colour angular insensitivity.

The answer for our second question (the impact of the viewing distance) is most clear for the samples having little or no angular colour sensitivity (ISSOL and Sunage Terracota PV) where the distance does not result in a large difference in colour. On the other hand, products with high angular colour sensitivity may change the colour appearance with the viewing distance in a somewhat unpredictable way, and more research is needed to explore these phenomena.

For our third question, for the opaque PV samples in our study, how can architects utilize them for different façade integration scenarios? The following recommendations can be given to architects depending on the urban context:

- For façade integration in a traditional urban context (eg, old city centers) where colour harmony is essential,^{8,9} the PVs should fit into the existing urban colour palette and preferably possess low colour angular sensitivity to obtain a stable colour performance. Generally, goniochromatic PVs should be avoided (Figure 24). The only exception could be that the colour of the selected PV changes in a desirable direction, for example, a hue shift from red toward yellow in a neighborhood dominated by yellow-red houses.
- For façade integration in a less sensitive urban context such as suburban areas or districts of new development,¹⁰ PVs with goniochromatic phenomena can be a good solution to create some "moderate complexity"¹¹ to arouse people's visual experience and create a sense of novelty (Figure 25).

For instance, the Kromatix PVs have already been applied in the International School in Copenhagen at new construction area of Nordhavn.¹² The PVs on façades are tilted at different angles, creating moderate colour variations, which gives an attractive aesthetic effect.

In this study, a spectroradiometer was employed to measure the colour of PV panels. There are possibilities to use other systems such as RGB cameras or multispectral imaging systems to capture an image, allowing the colorimetric values in a given illumination to be calculated from the obtained spectral reflectance measured

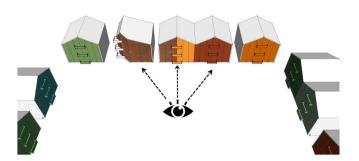


FIGURE 24 Photovoltaics with low angular sensitivity are suitable for traditional context



FIGURE 25 Photovoltaics with high angular sensitivity are suitable for new development district

under uncontrolled illumination.¹³⁻¹⁵ Similar linear methods with a cheaper RGB camera could also be used to estimate the spectral and colorimetric coordinates of PV panels in urban environments.

With parameters of changing measuring angles and distances, this study explored the colour difference by analyzing hue and chroma changes of selected PVs. Another factor influencing colour difference that could be investigated in a future study is the relative brightness, which is also an interesting factor associated with electricity productivity.¹⁶

6 | CONCLUSION

The results reported in this study provide useful information on colour angular sensitivity of six types of opaque colour PV products. Architects can utilize different PVs according to their design purposes and different urban context. Use of coloured PVs for façade integration is still in its infancy, and in further research, psychophysical experiments can be performed to explore, for example, the relationship between specified (nominal) colour angular difference and the perceived colour angular difference. The proposed design recommendations in this study can be applied and evaluated in an urban context.

ACKNOWLEDGEMENTS

This research received solid support from SINTEF industry. Acknowledge is given to Tore Kolås and Arne Karstein Røyset from Materials and Nanotechnology department at SINTEF, who gathered and provided the PV samples for the experiments. This work was performed within The Norwegian Research Center for Sustainable Solar Cell Technology (FME SUSOLTECH, project number 257639/E20). The center is co-sponsored by the Research Council of Norway and its research and industry partners.

DATA AVAILABILITY STATEMENT

Here I confirm that the availability of data presented in the manuscript 'The Impact of Surface Properties on Photovoltaics Colour Angular Sensitivity- A Comparison Study for Facade Integration ', related inquiry and academic communication are very welcome!

ORCID

Changying Xiang https://orcid.org/0000-0002-8271-0801

REFERENCES

- [1] Eder G, Peharz G, Trattnig R, Bonomo P, Saretta E, Frontini F, Polo López CS, Wilson HS, Eisenlohr J, Nuria MC, Karlsson S, Jakica N, Zanelli A, *Coloured BIPV-Market, Research and Development IEA PVPS Task 15, Subtask E Report T15-07*; Paris, France: IEA; 2019;16-30. https://iea-pvps.org/key-topics/ieapvps-15-r07-coloured-bipv-report/. Accessed May 31, 2019.
- [2] Femenias P, Thuvander L, Gustafsson A, Park S, Kovacs P. Improving the market up-take of energy producing solar shading: a communication model to discuss preferences for architectural integration across different professions. 9th Nordic Conference on Construction Economics and Organization. Göteborg, Sweden; Chalmers University of Technology; 2017: 1-12.
- [3] Munari Probst MC, Roecker C. Criteria and policies to master the visual impact of solar systems in urban environments: the LESO-QSV method. *Sol Energy*. 2019;184:672-687. https://doi. org/10.1016/J.SOLENER.2019.03.031.
- [4] Choudhury AKR. Colour and appearance attributes. Principles of Colour and Appearance Measurement. Cambridge, United Kingdom: Woodhead Publishing; 2014:103-143. https://doi.org/10.1533/9780857099242.103.
- [5] CS MC. Observation and measurement of the appearance of metallic materials. Part I. macro appearance. *Color Res Appl.* 1996;21(4):13.
- [6] Mokrzycki W, Tatol M. Color difference delta E-A survey. Mach Graph Vis. 2011;20(4):383-411.
- Billmeyer FW, Alessi PJ. Assessment of color-measuring instruments. *Color Res Appl.* 1981;6(4):195-202. https://doi. org/10.1002/col.5080060403.
- [8] Cold B. A visual journey into environmental aesthetics. Raw: Architectural Engagements with Nature. New York, NY: Ashgate Publishing; 2014:47-62.

[9] Booker A, Angelo K. Architectural colour design in defense of identity and place; the challenges and potential strategies for the future in urban Colour in the built environment. *Proceedings of the International Colour Association (AIC) Conference*; Lisboa, Portugal: AIC; 2018:81-86.

COLOR_WILFY_

- [10] Florio P, Roecker C, Munari Probst MC. Urban acceptability of solar installations: LESO-QSV GRID, a software tool to support municipalities. *International Conference CISBAT 2015 Future Buildings and Districts Sustainability from Nano to Urban Scale*. Lausanne, Switzerland; EPFL; 2015:981-986.
- [11] Nasar JL. The evaluative image of places. In: Walsh WB, Craik KH, Price RH, eds. Person-Environment Psychology: New Directions and Perspectives. 2nd ed. Mahwah, NJ: L. Erlbaum; 2000.
- [12] Jolissaint N, Hanbali R, Hadorn J-C, Schüler A. Colored solar façades for buildings. *Energy Procedia*. 2017;122:175-180. https://doi.org/10.1016/J.EGYPRO.2017.07.340.
- [13] Slavuj R, Green P. To develop a method of estimating spectral reflectance from camera RGB values. 2013 Colour and Visual Computing Symposium, CVCS. Gjøvik, Norway: IEEE Computer Society; 2013. https://doi.org/10.1109/CVCS.2013. 6626288.
- [14] Khan HA, Thomas J-B, Hardeberg JY, Laligant O. Multispectral camera as spatio-spectrophotometer under uncontrolled illumination. *Opt Express.* 2019;27(2):1051-1070. https://doi. org/10.1364/oe.27.001051.
- [15] Khan HA, Thomas JB, Hardeberg JY. Multispectral constancy based on spectral adaptation transform. 20th Scandinavian Conf. On Image Analysis; Tromsø, Norway: Springer; 2017: 459-470.
- [16] Røyset A, Kolås T, Jelle BP. Coloured building integrated photovoltaics: influence on energy efficiency. *Energy Build*. 2020; 208. https://doi.org/10.1016/J.ENBUILD.2019.109623.

AUTHOR BIOGRAPHIES

Changying Xiang is PhD in the Faculty of Architecture and Design at Norwegian University of Science and Technology (NTNU), Trondheim, Norway. He is a member in the Light & Colour Centre, NTNU, and a member in the Energy & Environment Group, NTNU. He has an MArch degree from Harbin Institute of Technology in China and an MSC in sustainable architecture from Aalborg University in Denmark.

Phil Green is Professor of Colour Imaging in the Department of Computer Science at NTNU in Gjøvik, and a member of the Norwegian Colour and Visual Computing Laboratory at NTNU. He teaches post-graduate students, supervises research students, and engages in his own research. He is also Technical Secretary of the International Color Consortium and a member of several ISO and CIE technical committees and working groups.

Barbara Szybinska Matusiak is Professor in Faculty of Architecture at NTNU, Trondheim. She has 7 years of architectural practice and she won several closed architectural competitions in Norway. She joined the Faculty of Architecture at NTNU in 1994 as a research fellow. Her teaching activities are devoted to daylight, artificial light, and colour in architecture. She is the supervisor for five PhD-candidates and one post.doc. and she is the head of Light & Colour Centre, NTNU. She is also the member of the Norwegian Academy of Technological Sciences (NTVA) and the member of the international Daylight Academy (DLA).

SUPPORTING INFORMATION

Additional supporting information may be found online in the Supporting Information section at the end of this article.

How to cite this article: Xiang C, Green P,

Matusiak BS. The impact of surface properties on photovoltaics' colour angular sensitivity: A comparison study for façade integration. *Color Res Appl*. 2021;1–14. <u>https://doi.org/10.1002/col.22639</u>