

Citation: Amoah ID, Abubakari A, Stenström TA, Abaidoo RC, Seidu R (2016) Contribution of Wastewater Irrigation to Soil Transmitted Helminths Infection among Vegetable Farmers in Kumasi, Ghana. PLoS Negl Trop Dis 10(12): e0005161. doi:10.1371/journal.pntd.0005161

Editor: Pablo Maravilla, Hospital General, MEXICO

Received: May 25, 2016

Accepted: November 3, 2016

Published: December 6, 2016

Copyright: © 2016 Amoah et al. This is an open access article distributed under the terms of the Creative Commons Attribution License, which permits unrestricted use, distribution, and reproduction in any medium, provided the original author and source are credited.

Data Availability Statement: All data used are submitted with the manuscript.

Funding: This study was supported with funding from the Research Council of Norway under the INTWASTE Project (No: 204066) granted to RS. Additional funding was received from the South African Research Chairs Initiative of the Department of Science and Technology, the National Research Foundation of South Africa and the Bill and Melinda Gates Foundation (Grant Number: OPP1122681) given to IDA and TAS in writing the manuscript. The funders had no role in

RESEARCH ARTICLE

Contribution of Wastewater Irrigation to Soil Transmitted Helminths Infection among Vegetable Farmers in Kumasi, Ghana

Isaac Dennis Amoah^{1,3}*, Amina Abubakari³, Thor Axel Stenström¹, Robert Clement Abaidoo³, Razak Seidu²

1 Institute for Water and Wastewater Technology, Durban University of Technology, Durban, South Africa,

2 Department of Civil Engineering, Norwegian University of Science and Technology, Ålesund, Norway,

3 Department of Theoretical and Applied Biology, Kwame Nkrumah University of Science and Technology, Kumasi, Ghana

* amoahkid@gmail.com

Abstract

Wastewater irrigation is associated with several benefits but can also lead to significant health risks. The health risk for contracting infections from Soil Transmitted Helminths (STHs) among farmers has mainly been assessed indirectly through measured quantities in the wastewater or on the crops alone and only on a limited scale through epidemiological assessments. In this study we broadened the concept of infection risks in the exposure assessments by measurements of the concentration of STHs both in wastewater used for irrigation and the soil, as well as the actual load of STHs ova in the stool of farmers and their family members (165 and 127 in the wet and dry seasons respectively) and a control group of non-farmers (100 and 52 in the wet and dry seasons, respectively). Odds ratios were calculated for exposure and non-exposure to wastewater irrigation. The results obtained indicate positive correlation between STH concentrations in irrigation water/soil and STHs ova as measured in the stool of the exposed farmer population. The correlations are based on reinfection during a 3 months period after prior confirmed deworming. Farmers and family members exposed to irrigation water were three times more likely as compared to the control group of non-farmers to be infected with Ascaris (OR = 3.9, 95% CI, 1.15–13.86) and hookworm (OR = 3.07, 95% CI, 0.87-10.82). This study therefore contributes to the evidence-based conclusion that wastewater irrigation contributes to a higher incidence of STHs infection for farmers exposed annually, with higher odds of infection in the wet season.

Author Summary

Wastewater irrigation in agriculture is a common reality in many developing cities, linked to rapid urbanization. Approximately 50%-90% of urban dwellers in West Africa consume wastewater/ polluted surface water irrigated-vegetables within cities with 10% of the population involved in the practice. Viral, bacterial and parasitic pathogens can all be found in

study design, data collection and analysis, decision to publish, or preparation of the manuscript.

Competing Interests: The authors have declared that no competing interests exist.

wastewater putting exposed populations at risk of pathogenic infections. The biggest risk however is to helminth infections, due to their long survival time in the environment. Wastewater irrigation has been practiced in Ghana for many years, however few studies have investigated the epidemiological link between the practice and helminth infections among the farmers. In this study the authors measured the helminth ova concentration in wastewater used for irrigation and the infection loads of farmers as well as a non-farmer control group in Ghana. They reported high concentrations of helminth ova in the wastewater as well as soil on the farms, above the World Health Organization (WHO) guidelines for wastewater irrigation, which resulted in a three times higher probability of infections with helminths for farmers as compared to the non-farmer control group. This research provides information on the direct link between wastewater irrigation and helminth infection in exposed individuals.

Introduction

Wastewater use in agriculture has been promoted as part of the concept of sustainable development. In many cities in developing countries, wastewater irrigation is a common reality linked to rapid urbanization. The practice improves farmers' livelihoods, contributes to the urban food basket and slightly improves the urban environment by diverting wastewater to agricultural fields [1]. In Sub-Saharan Africa (SSA), it is estimated that 10% of the population in cities are involved in the practice of wastewater irrigation, with 50% to 90% of urban dwellers in West Africa reported to consume vegetables irrigated with wastewater or polluted surface water within or close to cities [2]. In Ghana, a significant proportion of untreated wastewater is discharged into drains and nearby water bodies, which is then used by farmers for irrigation. Wastewater irrigation in the cities of Ghana is mainly for the production of vegetables, such as cabbage, lettuce, spring onion and carrots [3].

Although there are many benefits associated with wastewater irrigation, the practice can lead to significant health risk if not undertaken in a safe manner [4]. All enteric pathogens of viral, bacterial and parasitic (helminthic and protozoan) origins can be found in wastewater; and can be transmitted to farmers using the wastewater for irrigation, consumers of wastewater-irrigated vegetables and communities close to wastewater irrigated fields [5]. Several studies have shown a significant relationship between Ascaris infection and exposure to wastewater (either treated or untreated) [6,7,8]. This is because soil transmitted helminths (STHs) (such as Ascaris) can survive for long periods of time under severe adverse environmental conditions [9] contributing to their high risk of infection. STHs are common worldwide with more than a billion people infected [10, 11]. Estimates suggest that Ascaris lumbricoides infects over 1 billion people, Trichuris trichiura 795 million, and hookworms (Ancylostoma duodenale and Necator americanus) 740 million [12]. Farmers in Pakistan using wastewater for irrigation have been reported to be five times more likely to be infected with hookworms than others using canal water [13] and in Dakar, Senegal the reported incidence of amoebiasis and ascariasis is 60% in farmers involved in wastewater irrigation [14]. In a study in Mexico, irrigation with untreated or partially treated wastewater was directly responsible for 80% of all A. lumbricoides infections and 30% of diarrheal disease in farm-workers and their families [15]. The health risk can differ depending on age and gender. An epidemiological study by Habbari et al. [16] undertaken in Morocco to determine possible health risks associated with raw wastewater use in agriculture found ascariasis infection to be approximately five times higher, especially in children in wastewater impacted regions compared to control regions. In another study

Fuhrimann *et al* [35] found that farmers exposed to wastewater in Uganda were more likely to be infected with helminths than slum dwellers and workers involved in sludge collection. However, in Vietnam, Trang *et al.* [17] found no evidence that rice cultivation with wastewater posed any significant helminth infection risk to farmers, even though they were exposed to wastewater containing 40–200 helminth eggs/L. Prevalence of and risk factors for helminth infections have been studied in Ghana [18]. Although wastewater irrigation has been the practice for many years in Ghana, especially in major cities (e.g. Accra, Kumasi, Tamale), there are no studies that have investigated the epidemiological link between the practice and helminth infections among the farmers. Studies in Ghana have reported a mean helminth ova concentration of 5–10 helminth ova per liter in water used for irrigation by farmers [19,20].

In this regard this study aimed at determining the association between STHs ova concentration in wastewater used for irrigation as well as in farm soil that farmers are exposed to and the actual infection loads in order to ascertain the epidemiological link between wastewater irrigation and risk of STHs infection for farmers. The aim of this study was achieved as it was deduced that farmers had a higher probability of infection than non-farmers.

Methods

Study Area

The study was conducted in wastewater irrigated vegetable farms in the Kumasi Metropolitan Area of Ghana (Fig 1). The Metropolis has two major seasons, the rainy (April to October) and the dry one (November to March). Relative humidity ranges from 60–84% with daily minimum and maximum temperatures of 21.5°C and 30.7°C, respectively [21]. The majority of vegetable farms in Kumasi are irrigated with wastewater which is most predominant in the dry season. Wastewater from domestic and small-scale industrial (e.g vehicle garages, saw mills, welding shops, tanneries etc) sources are discharged directly into stormwater drains and streams and collected for irrigation by farmers.

Inclusion and Exclusion Criteria

An initial survey was carried out in the Kumasi Metropolis to identify the farms using wastewater for irrigation. This included a detailed explanation of the purpose of the study and farmers and control-group who gave consent to be part of the study were recruited. Non-farmer (control group) inhabited the same areas as the farmers and recruitment was made concomitantly. The control group thereby constituted members of families of their communities who did not take part in the practice of wastewater irrigation but stayed in the same neighborhood (as can be seen in Fig 1 below). An initial prevalence survey was undertaken after which participants were dewormed and the efficiency of the deworming exercise assessed directly afterwards. The farmer group consisted of 165 (in the wet season) farmers and family members dropping to 127 in the dry season, while the control group originally consisted of 100 individuals (in the wet season), dropping to 52 in the dry season.

The exclusion criteria was arrived at after the administration of the questionnaires to all participants, afterwards any participant who did not fall within the criteria set (based on self-reporting) was not included in the final data used for analysis, hence the dropout rate, but the project team still visited them and administered antihelminthic drugs when needed so as to encourage participation in subsequent studies.

Wastewater farmers recruited into the cohort met the following inclusion criteria: a) did not consume vegetable salad irrigated with wastewater from their farms; b) used improved toilet facilities at home and at work; c) did not use protective clothing during farm work; and d) had access to treated drinking water in their homes/communities.

Ethics Statement

The Committee on Human Research, Publications and Ethics (CHRPE) of the Kwame Nkrumah University of Science and Technology (KNUST) approved the study (No. CHRPE/RC/ 051/12) with additional informed oral consent received from all participants. Informed oral consent of parents or guardians was received for all children who participated in the study, which was written on the field questionnaire administered to each person. The purpose and details of the study was explained to all participants in Twi (a local dialect) in the presence of a witness and those willing to participate gave their consent, which was noted on the questionnaires. Each participant was given a unique identifier which was used throughout the study for confidentiality. After the initial deworming exercise all participants who became re-infected were treated again with 400 mg of albendazole (XL Laboratories PVT Ltd).

Sampling

Irrigation water was collected from August 2012 to October 2012 to represent the wet season and December 2012 to March 2013 to represent the dry season. Irrigation water samples were

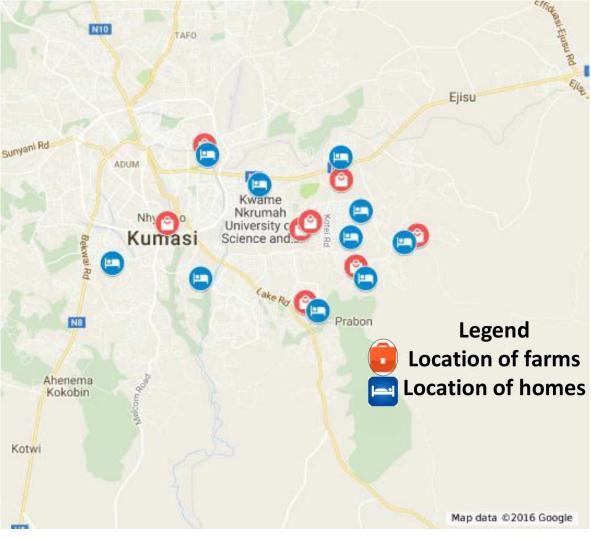


Fig 1. A map of Kumasi showing the location of the wastewater farms and homes of the farmers and control (courtesy Google Maps).

doi:10.1371/journal.pntd.0005161.g001

taken from storm drains, streams, shallow wells and potable water pipes (in a few instances), which represented the sources of water in use by the farmers. Soil samples were taken from the vegetable beds that were irrigated with the water types sampled as stated above. In all, 214 and 156 samples (for soil and irrigation water) were taken during the wet and dry seasons, respectively. All samples were collected in the morning between 06.00 and 10.00 (Greenwich Mean Time (GMT) on each day of sampling. Irrigation water and soil samples were collected in triplicates into sterile pre-labeled sample bottles (about 4 L for the wastewater) and plastic re-sealable bags (30 g composite soil sample each) and kept in a cooling box and transported to the laboratory where they were processed and analyzed for helminth eggs using the Modified EPA Method [22]. The helminths eggs were identified on the basis of their shape and size with the aid of bench aids for the Diagnosis of Intestinal Parasites [23]. Only viable helminth eggs were counted, viability was assessed based on the presence of motile larvae within the eggs. Stool samples were collected from farmers and family members as well as the non-farmer control group and analyzed using the formal-ether concentration method [23]. After three months, stool samples were taken again from the participants for assessment of re-infections.

Statistical Analysis

Descriptive analysis was undertaken to assess the mean concentration and distribution of ova in the irrigation water and soil and described by box plots (Stata, Statacorp, Texas, USA). Analysis of variance was performed to determine the statistical difference between the concentrations of *Ascaris* spp and hookworm in the dry and wet seasons. The relationship between STHs loads in irrigation water/soil and actual STHs ova per gram of faecal matter from the farmers was determined using Poisson regression analysis (Stata, Statacorp, Texas, USA). The odds ratio (OR), its standard error and 95% confidence intervals were calculated according to Altman [24].

Results

STHs Ova Concentration in Irrigation Water and Soil

Ova of *Ascaris* spp, hookworm and *Schistosoma* spp (*Schistosoma* spp was found only in the irrigation water and is not further reported in this article) were identified in the irrigation water and soil in the vegetable farms. In general ova concentrations were higher in the wet season than the dry season for both irrigation water and soil samples (Refer to Table 1). Statistically there was difference in the concentration of hookworm ova in the two seasons and *Ascaris* spp concentration in the soil for between the seasons (Table 1). Figs 2 and 3 shows the distribution of the ova of *Ascaris* spp and hookworm in the irrigation water and soil for both the wet and dry seasons.

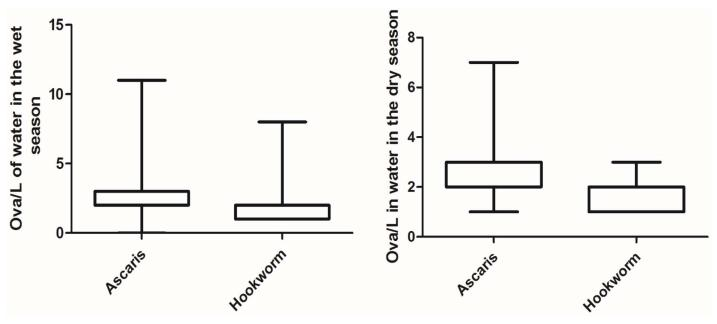
Prevalence of Ascaris spp and Hookworms among Farmers

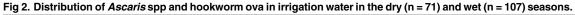
Infection with the two parasites differed between seasons and between the farmers and the control group. The prevalence of *Ascaris* spp infection in the wet season was 15.77% (n = 165)

Table 1. Mean concentration (±S.D) of Ascaris spp and hookworm ova in irrigation water and soil for the dry and wet season in Kumasi, Ghana.

	Water		Soil			
	Wet season (n = 107)	Dry season (n = 78)	P value	Wet season (n = 107)	Dry season (n = 78)	P value
Ascaris spp (ova/L)	2.82 (±0.25)	2.62 (±0.13)	0.41	3.70 (±0.23)	2.90 (±0.21)	0.01
Hookworm (ova/L)	2.05 (±0.23)	1.38 (±0.10)	0.01	2.01(±0.16)	1.67 (±0.14)	0.16

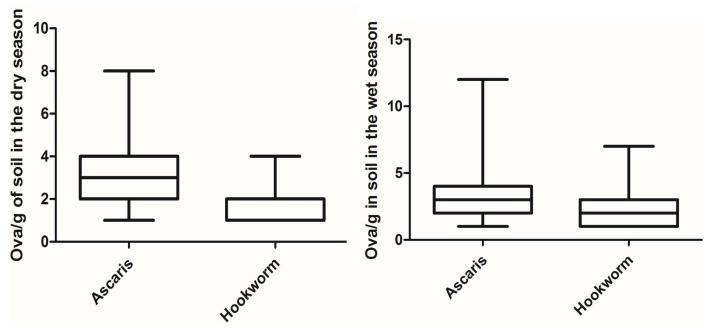
doi:10.1371/journal.pntd.0005161.t001

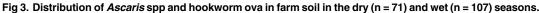




doi:10.1371/journal.pntd.0005161.g002

for the farmers and 6.00% (n = 100) for the control group. Similarly, the prevalence of hookworm infection in the wet season was 12.73% (n = 165) for the farmers and 2.00% (n = 100) for the control group. In the dry season prevalence of *Ascaris* spp. was lower for both groups, the farmers had a prevalence of 11.02% (n = 127) and 5.74% (n = 52) for the control group. A much lower prevalence was recorded for hookworm infections for farmers with 4.72%





doi:10.1371/journal.pntd.0005161.g003

	Farmers			Non-farmers (Control group)		
	Wet season (n = 165)	Dry season (n = 127)	P value	Wet season (n = 100)	Dry season (n = 52)	P value
Ascaris spp (epg)	4–223	3–124	0.01	8–112	19–68	0.35
Hookworm (epg)	2–84	4–20	0.06	9–54	15–57	0.40

Table 2. Range of eggs per gram (epg) of Ascaris spp and hookworm infection intensity in wastewater farmers and a control group in Kumasi	,
Ghana.	

doi:10.1371/journal.pntd.0005161.t002

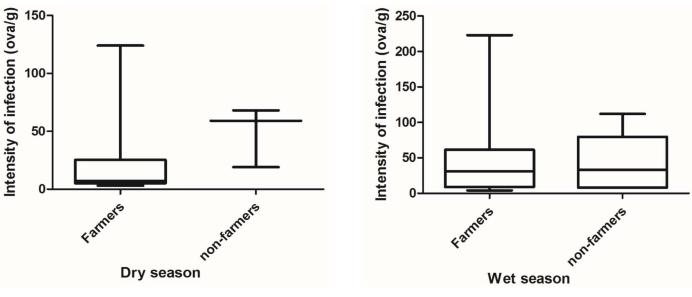
(n = 127) however same prevalence as reported for *Ascaris spp* was reported for hookworm infections of the control group, but with different mean infections. Table 2 above shows the details of the range and significant difference and Figs 4 and 5 distribution of infection intensity.

Relationship between Parasite Ova in the Irrigation Water and Soil and the Incidence of Infection in Farmers

The concentration of the ova of the two reported helminths in both the irrigation water and soil and the intensity of infection of the exposed farmers showed a significantly positive relationship (p < 0.05) in the wet season (regression coefficient of 0.04; 95% CI: 0.203–0.69). The opposite was the case in the dry season (regression coefficient of -.0023; 95% CI: -.020 - .016), however this was not statistically significant (p > 0.05).

Odds of Infection for Farmers and Non-Exposed Populations

The probability of farmers getting infected with STHs compared to the control group as a result of exposure to the ova in the irrigation water and the soil was higher in the wet season than in the dry season for the two STHs (Table 3). In the wet season, farmers exposed to irrigation water and soil were more likely than the control group to be infected with *Ascaris* spp (OR = 3.99, 95% CI: 1.15-13.86) and Hookworm (OR = 3.07, 95% CI: 0.87-10.82). However, there was lesser probability of infection in the dry season as shown in Table 3.





doi:10.1371/journal.pntd.0005161.g004

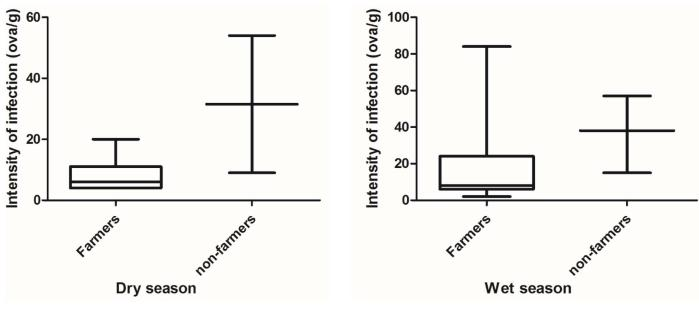


Fig 5. Distribution of hookworm infection intensity for farmers and non-farmers in both seasons.

doi:10.1371/journal.pntd.0005161.g005

Discussion

Helminth contamination of irrigation water is a serious public health issue, due to their persistence in the environment and their low infective dose. To safeguard human health, the WHO formulated guidelines for the use of wastewater in unrestricted agriculture [4], with a guideline value of <1 ova/L aimed at reducing the risk of infection. In this study, the mean concentration of STHs ova was higher than the recommended guideline value, especially for Ascaris spp (2.62 ova/L and 2.82 ova/L for dry and wet seasons, respectively) and hookworm (2.05 ova/L in the wet season), in line with similar results reported from studies in Ghana [3, 19, 20, 29] as well as other countries [25, 30, 35]. There was seasonal variation in the mean concentration of the STHs ova in the irrigation water, with the wet season showing higher concentrations than the dry season. Keraita et al. [26] reported similar patterns of helminth ova concentration in irrigation water from studies conducted in Kumasi. This occurrence could be attributed to rainfall and reduced temperatures which extend the survival period of the ova. However in general, helminth ova are resistant to many types of inactivation, with ova of Ascaris spp and *Taenia* spp having the highest resistance and survival rates [27, 28]. In addition to the lower temperatures and much lesser UV irradiation in the wet season, ova concentration could be increased during this period of the year due to run-offs from agricultural fields and other surrounding areas. Open defecation in areas close to these wastewater irrigated farms could also potentially lead to higher STHs ova concentrations after rainfalls. Wastewater irrigation does not only increase risk of STH infection due to exposure to the irrigation water but also exposure to the farm soil. Exposure to the farm soil in wastewater irrigated farms may result in higher risk of infection with STHs than risk attributable to the wastewater alone [29, 30]. This is due to a higher concentration of STHs ova in the soil as was seen in this study. Irrigation with wastewater result in accumulation of STHs ova in the soil, and therefore accounts for the higher concentration of ova. A. lumbricoides eggs have been found to attach to soil particles (especially clay) thereby contributing to their high concentrations in the soil samples [31]. In addition, contamination of soils could serve as a source for re-introduction of eggs into the irrigation water channels.

	DRY SEASON*	WET SEASON ^{\$}
Ascaris spp	0.92 (95% CI; 0.33-2.56)	3.99 (95% Cl; 1.15–13.86)
Hookworm	1.21 (95% CI; 0.24-6.20)	3.07 (95% CI; 0.87–10.82)

Table 3. Odds of infection with Ascaris spp and hookworm for farmers involved in wastewater irrigation compared with a control group in Kumasi, Ghana.

*In the dry season the study population was 127 for farmers and 52 for the control group ^{\$}In the wet season the study population was 165 for farmers and 100 for the control group

doi:10.1371/journal.pntd.0005161.t003

The elevated concentrations of STHs ova, above the WHO guideline levels, in the irrigation water and soil pose a risk of infection for farmers involved in the practice of wastewater irrigation. However, there is always a difference between the estimated risk and actual infections. The potential health risk is based on the number of pathogens in the wastewater or soil, while the actual health risk depends on an expansion of this concept, including: i) the period pathogens survive in water or soil; ii) the dose in which pathogens are infective to a human host and iii) host immunity for pathogens circulating in the environment [32]. The seasonal variation in STHs ova concentration in the irrigation water and soil was also apparent in the STHs infection intensity of the farmers, reflected in higher infection frequency in the wet season. There are other factors such as, climate, types of soils and hygiene behavior, which might have also contributed to this variation in infection rate [33]. The interrelationship with other confounding factors was seen with the correlation analysis where there was a weak association between the load or concentration in the irrigation water/soil and the intensity of the STH infection for the farmers, especially in the dry season.

To quantify the actual contribution of wastewater irrigation to STHs infection a control group of non-farmers who had no exposure to the irrigation water and soil but used same sanitation and portable water infrastructure as the farmers (staying in the same suburbs as the farmers) was needed. The increased probability of infection for farmers was expected due to a higher exposure to STHs ova over the course of the year as compared to the non-farmers. Infection with Ascaris spp and hookworm for the farmers is three times more likely than it is for non-farmers. This clearly indicates that wastewater use in irrigation contributes significantly to the incidence of helminthiases, as reported by many other studies [13, 29, 34, 35], especially in the wet season (Table 3). In the dry season the odds of infection for both farmers and non-farmers is not significantly different. This could be attributed to the lower concentrations of ova recorded in the irrigation water and soil during this time of the year.

It can be concluded from the results obtained in this study that exposure to STHs ova in irrigation water and soil contributes to infections in farmers and that farmers involved in the practice are three times likely to be infected with Ascaris spp and hookworm than unexposed populations. This is particularly so during the wet season where there is an increase in the concentration of the STHs ova. The results obtained show an epidemiological link between wastewater irrigation and helminth infection in Ghana, therefore emphasizing the need for regulations and interventions aimed at making the practice safer for the farmers which in turn would contribute significantly in breaking the cycle of infection.

Supporting Information

S1 Checklist. (DOC)

S1 Appendix. Tables containing descriptive analysis of data. (DOCX)

S1 Data Tables. Tables containing the raw data recorded for each sample of irrigation water, soil and stool. (XLSX)

(XLSX

Acknowledgments

The authors are grateful to all the field and laboratory assistants for the help in sample collection and laboratory analysis. We are also grateful to the Department of Theoretical and Applied Biology of the Kwame Nkrumah University of Science and Technology for the use of laboratory space and equipment.

Author Contributions

Conceived and designed the experiments: IDA RS AA RCA TAS.

Performed the experiments: IDA AA.

Analyzed the data: IDA RS TAS.

Contributed reagents/materials/analysis tools: RS.

Wrote the paper: IDA RS AA RCA TAS.

References

- van der Hoek W, Hassan MUI, Ensink JHJ, Feenstra S, Raschid-Sally L, Munir S, et al. Urban Wastewater: A Valuable Resource for Agriculture: a Case Study from Haroonabad, Pakistan'. Research Report 63, Colombo, Sri Lanka. International Water Management Institute. 2002. pp 2–5.
- 2. Drechsel P, Graefe S, Sonou M, Cofie O. Informal irrigation in urban West Africa: An overview, Research Report 102, International Water Management Institute, Colombo, Sri Lanka. 2006
- Andoh L. Helminth contamination of lettuce and associated risk factors at production sites, markets, and street food vendor sites in urban and peri-urban Kumasi. [M.Sc thesis presented to the Department of Theoretical and Applied Biology], Kwame Nkrumah University Science and Technology. Kumasi. 2008
- 4. WHO (World Health Organization). Guidelines for the safe use of wastewater, excreta and grey water: Wastewater use in agriculture (Volume 2). Report of a WHO Scientific Group. WHO Technical Report Series 778. World Health Organization, Geneva, Switzerland. 2006. pp 74–219.
- 5. Asano T. Wastewater Reclamation and Reuse: Water Quality Management Library, Volume 10. CRC Press LLC. Florida. 1998.
- Mara D, Sleigh A. Estimation of norovirus and *Ascaris* infection risks to urban farmers in developing countries using wastewater for crop irrigation. J Water Health 2010; 8:572–576. doi: 10.2166/wh.2010. 097 PMID: 20375486
- Cutolo SA, Piveli RP, Santos JG, Martes CR, Sundefeld G, Campos F, et al. Parasitological risk assessment from wastewater reuse for disposal in soil in developing countries. Water Sci Technol. 2012; 65:1357–1367. doi: 10.2166/wst.2012.012 PMID: 22466580
- Seidu R, Sjölander I, Abubakari A, Amoah ID, Larbi JA, Stenström TA. Modeling the die-off of *E. coli* and *Ascaris* in wastewater-irrigated vegetables: implications for microbial health risk reduction associated with irrigation cessation. Water Sci Technol 2013; 68:1013–1021. doi: <u>10.2166/wst.2013.335</u> PMID: 24037151
- Katakam KK, Majer H, Dalsgaard A, Kyvsgaard NC, Thamsborg SM. Survival of Ascaris suum and Ascaridia galli eggs in liquid manure at different ammonia concentrations and temperatures. Vet Parasitol 2014; 264: 249–257.
- WHO (World Health Organization). Prevention and control of Schistosomiasis and soil-transmitted helminthiasis: report of a WHO expert committee. World Health Organization Technical Report Series; 2002; 912:1–57.
- Bethony J, Brooker S, Albonico M, Geiger SM, Loukas A, Diemert D. Soil-transmitted helminth infections: ascariasis, trichuriasis and hookworm. Lancet 2006; 367:1521–1532. doi: 10.1016/S0140-6736 (06)68653-4 PMID: 16679166

- de Silva NR, Brooker S, Hotez PJ, Montresor A, Engels D, Savioli L. Soil-transmitted helminth infections: updating the global picture. Trends Parasitol 2003; 19: 547–551. PMID: 14642761
- 13. Ensink JH, van der Hoek W, Mukhtar M, Tahir Z, Amerasinghe FP. High risk of hookworm infection among wastewater farmers in Pakistan. T Roy Soc Trop Med H 2005; 99:809–818.
- Faruqui N, Niang S, Redwood M. Untreated wastewater reuse in market gardens: a case study of Dakar, Senegal. In: Scott CA, Faruqui NI, Raschid-Sally L, eds. Wastewater use in irrigated agriculture: Confronting the livelihood and environmental realities. Wellingon, CAB International in association with IWMI and IDRC. 2004. pp 113–125.
- Cifuentes E, Blumenthal U, Ruiz-Palacios G, Bennett S, Quigley M. Health risks in agricultural villages practising wastewater irrigation in Central Mexico: perspectives for protection In *Water Sanitation and Health* (eds Chorus I., Ringelband U., Schlag G. and Schmoll O.), IWA Publishing, London. 2000. pp. 249–256.
- Habbari K, Tifnouti A, Bitton G, Mandil A. Geohelminth infections associated with raw wastewater reuse for agricultural purposes in Beni-Mallal, Morocco. Parasitol Int. 2000; 48:249–254. PMID: 11227765
- Trang DT, van der Hoek W, Cam PD. Low risk for helminth infection in wastewater-fed rice cultivation in Vietnam. J Water Health. 2006; 4:321–331. PMID: 17036840
- Humphries D, Mosites E, Otchere J, Twum WA, Woo L, Jones-Sanpei H, et al. Epidemiology of Hookworm Infection in Kintampo North Municipality, Ghana: Patterns of Malaria Coinfection, Anemia, and Albendazole Treatment Failure. Am J Trop Med Hyg. 2011; 84:792–800. doi: <u>10.4269/ajtmh.2011.11-</u> 0003 PMID: <u>21540391</u>
- Obiri-Danso K, Weobong CAA, Jones K. Aspects of health-related microbiology of the Subin, an urban river in Kumasi, Ghana. J Water Health. 2005; 3:69–76. PMID: 15952454
- Amoah P, Keraita B, Akple M, Drechsel P, Abaidoo RC, Konradsen F. Low-cost Options for Reducing Consumer Health Risks from Farm to Fork where Crops Are Irrigated with Polluted Water in West Africa International Water Management Institute. Research Report 141, 2011. pp. 4
- MOFA (Ministry of Food and Agriculture). Kumasi Metropolitan Assembly, Ministry of Food and Agriculture.http://mofa.gov.gh/site/?page_id=859 Date accessed: 16 April 2015.
- 22. Schwartzbrod J. Methods of Analysis of Helminth Eggs and Cysts in Wastewater, Sludge, Soils and Crops. Université Henry Poincare, Nancy, France. 1998.
- WHO (World Health Organization). Basic laboratory methods in medical parasitology. Geneva, Switzerland. 1991. pp. 3.
- 24. Altman DG. Practical Statistics for Medical Research, Chapman and Hall, UK. 1991.
- 25. Fuhrimann S, Stalder M, Winkler MS, Niwagaba CB, Babu M, Masaba G, Kabatereine N B, Halage AA, Schneeberger PHH, Utzinger J, Cissé G. Microbial and chemical contamination of water, sediment and soil in the Nakivubo wetland area in Kampala, Uganda. Environ Monit Assess. 2015; 187: 474–489
- Keraita B, Konradsen F, Drechsel P, Abaidoo RC. Effect of low-cost irrigation methods on microbial contamination of lettuce irrigated with untreated wastewater. Trop Med Int Health. 2007; 12:15–22.
- 27. Feachem RG, Bradley DJ, Garelick H, Mara D. Sanitation and Disease: Health Aspects of Excreta and Wastewater Management. Wiley, New York. 1983.
- Gaasenbeek CPH, Borgsteede FHM. Studies on the survival of Ascaris suum eggs under laboratory and simulated field conditions. Vet Parasitol 1998; 75: 227–234. PMID: 9637224
- 29. Seidu R, Heistad A, Amoah P, Drechsel P, Jenssen P D, Stenström TA. Quantification of the health risk associated with wastewater reuse in Accra, Ghana: a contribution toward local guidelines. J Water Health 2008; 6:461–471. doi: 10.2166/wh.2008.118 PMID: 18401111
- Verbyla ME, Iriarte M, Mercado A, Coronado O, Almanza M, Mihelcic JR. Pathogens and fecal indicators in waste stabilization pond systems with direct reuse for irrigation: Fate and transport in water, soil and crops. Sci Total Environ. 2016; 551–552:429–437 doi: <u>10.1016/j.scitotenv.2016.01.159</u> PMID: 26881733
- Landa-Cansigno O, Durán-Álvarez JC, Jiménez-Cisneros B, Retention of Escherichia coli, Giardia lamblia cysts and Ascaris lumbricoides eggs in agricultural soils irrigated by untreated wastewater. J Environ Manage. 2013; 128:22–29 doi: 10.1016/j.jenvman.2013.04.049 PMID: 23722173
- Strauss M, Blumenthal UJ. Human Waste Use in Agriculture and Aquaculture- Utilization Practices and health perspectives. International Reference Centre for Waste Disposal (now SANDEC), Duebendorf, Switzerland. Report no. 08/90 (main report). 1990.
- Olsen A, Samuelsen H, Onyango-Ouma W. A study of risk factors for intestinal helminths infections using epidemiological and anthropological approaches. J Biosoc Sci. 2001; 33:569–584. PMID: 11683225

- 34. Peasey A. Human exposure to Ascaris infection through wastewater reuse in irrigation and its public health significance. PhD thesis, University of London, UK. 2000.
- 35. Fuhrimann S, Winkler MS, Kabatereine NB, Tukahebwa EM, Halage AA, Rutebemberwa E, Medlicott K, Schindler C, Utzinger J, Cissé G. Risk of Intestinal Parasitic Infections in People with Different Exposures to Wastewater and Fecal Sludge in Kampala, Uganda: A Cross-Sectional Study. PLoS Negl Trop Dis. 2016; 10(3): e0004469. doi: 10.1371/journal.pntd.0004469 PMID: 26938060