



Article

An Analysis of the Most Adopted Rating Systems for Assessing the Environmental Impact of Buildings

Elena Bernardi ^{1,2}, Salvatore Carlucci ^{1,*} , Cristina Cornaro ² and Rolf André Bohne ¹

- Department for Civil and Environmental Engineering, Faculty of Engineering, Norwegian University of Science and Technology, NTNU, 7491 Trondheim, Norway; elenabernardi.eb@gmail.com (E.B.); rolf.bohne@ntnu.no (R.A.B.)
- Department of Enterprise Engineering, University of Rome 'Tor Vergata', 00133 Rome, Italy; cornaro@uniroma2.it
- * Correspondence: salvatore.carlucci@ntnu.no; Tel.: +47-735-946-34

Received: 22 April 2017; Accepted: 8 July 2017; Published: 13 July 2017

Abstract: Rating systems for assessing the environmental impact of buildings are technical instruments that aim to evaluate the environmental impact of buildings and construction projects. In some cases, these rating systems can also cover urban-scale projects, community projects, and infrastructures. These schemes are designed to assist project management in making the projects more sustainable by providing frameworks with precise criteria for assessing the various aspects of a building's environmental impact. Given the growing interest in sustainable development worldwide, many rating systems for assessing the environmental impact of buildings have been established in recent years, each one with its peculiarities and fields of applicability. The present work is motivated by an interest in emphasizing such differences to better understand these rating systems and extract the main implications to building design. It also attempts to summarize in a user-friendly form the vast and fragmented assortment of information that is available today. The analysis focuses on the six main rating systems: the Building Research Establishment Environmental Assessment Methodology (BREEAM), the Comprehensive Assessment System for Built Environment Efficiency (CASBEE), the Deutsche Gesellschaft für Nachhaltiges Bauen (DGNB), the Haute Qualité Environnementale (HQETM), the Leadership in Energy and Environmental Design (LEED), and the Sustainable Building Tool (SBTool).

Keywords: rating systems; building environmental impact; sustainability; BREEAM; CASBEE; DGNB; HQE; LEED; SBTool

1. Introduction

Rachel Carson's book *Silent Spring* (1962), in which she describes the powerful—and often negative—effect humans have on the natural world, gave birth to the modern environmental movement. Initially, the environmental movement was mostly concerned about toxics such as Dichlorodiphenyltrichloroethane (DDT) and other pesticides. Later, the focus shifted to air pollution, such as acid rain, and there is a current focus on the continued global warming and the accumulation of plastics in the oceans. Awareness of the damage being done to the planet has gradually pushed scientists and policy-makers to struggle with the problem of climate change (among other issues) because of anthropic activity. In this regard, the concepts of sustainable development [1] and sustainability, which are closely related to each other, were introduced into public discussion. However, the definition of sustainable development introduced by the Brundtland Report has been criticized for its focus on continued economic growth in a limited world [2,3], in opposition to the theories on *limits to growth* [4,5]. So far, economic growth has been almost directly correlated with the exergy from fossil fuel combustion [6]. Thus, continued industrialization and technological development, conceived as human

Sustainability **2017**, *9*, 1226 2 of 27

triumph over nature [7], has led to a rapid overexploitation of natural resources without ensuring a maximum long-term use. Continued economic growth has led to an overuse of environmental resources. Global warming is an example of the overuse of waste sinks, as greenhouse gases are wastes (i.e., an unwanted product from the burning of fossil fuel) emitted into the atmosphere. In this context, it is of paramount importance that all economic sectors contribute to ensuring a long-term ecological balance that fosters an exploitation of the natural resources aligned with the restoring capacity of the planet. This is the foundation of sustainability that, in technical terms, is commonly examined through three dimensions: the effect of a phenomenon or system on society (often referred to as *social sustainability*), its impact on the environment (often referred to as *environmental sustainability*), and its economic implications (often referred to as *economic sustainability*). This threefold depiction (Figure 1) is called the triple bottom line (TBL) of sustainability; it was first introduced by Elkington [8] in 1994 and is still used nowadays.



Figure 1. Triple bottom line of sustainabiliy. Source: [8].

The aim of the TBL is to consider the impact of resource consumption and the value creation in terms of integration among the three dimensions, assuming that each of them is equally important.

According to the Western Australia Council of Social Services [9], *social sustainability* is the capacity to provide a good quality of life by creating healthy and livable communities based on equity, diversity, connectivity, and democracy. This *moral capital* requires the maintenance and the replenishment of shared values and equal rights. Human capital is accepted today as part of economic development [10]. In this regard, it is necessary to define *economic sustainability* as the optimal employment of existing resources, so that a responsible and beneficial balance can be achieved over the long-term to reach the preservation of the capital. Economic sustainability concerns the real economic impact that a society has on its economic environment. The final definition to complete the triad of the TBL is *environmental sustainability*. It is defined as the capacity to use natural resources without exceeding their regenerative capacity and protecting the "natural capital" to prevent harm to humans and the environment. This means constraining the scale of the human economic system within the biophysical limits of the overall ecosystem on which it depends; therefore, environmental sustainability is inherently linked with the concepts of sustainable production and sustainable consumption [9].

Going into the details of the TBL framework, and based on the three sustainability dimensions, a wide variety of rating systems have been developed for assessing the environmental performance of buildings, and these are currently available on the market.

These tools have been proposed by different research institutions and have been shaped to reflect specific needs. Crawley and Aho [11] provided the first comparison between some of the major environmental assessment methods in 1999. They focused on the building sector and assessed the environmental sustainability specifically by comparing the scopes of four schemes and identifying general trends. Later, a milestone in categorizing tools was carried out in 2008 by Haapio and Viitaniemi [12] in which the schemes are classified by building types, users, phase of the life cycle,

Sustainability **2017**, *9*, 1226 3 of 27

databases accessed, and the form in which the results are presented, such as graphs, tables, grades, certificates, and reports. In the same year, Ding [13] proposed an overview of the role of the building assessment methods in developing a sustainability index that might be used for assessing projects and then for setting out a conceptual framework for appraising projects. Recent works have been published by Berardi [14,15], Todd, et al. [16], Abdalla, et al. [17], and provide a discussion on the topic from different perspectives.

The scope of this paper is to collect the widest range of available information from technical manuals and official websites and via direct relationships with agents on the boards of companies or institutions that created these assessment tools. The main contributions offered by this paper are the analysis of many rating systems for buildings that were collected from different sources, the reconstruction of their chronological evolution and geographical distribution worldwide, and the thorough comparison and analysis of the six most studied and adopted rating systems. Moreover, the scoring mechanisms of these six rating systems are presented.

The paper is divided into six sections. The first describes the concepts underlying the environmental assessment schemes. The second section summarizes the two main approaches for assessing building sustainability performance: rating systems and life cycle assessment. Appendix A collects a large number of schemes and tools and provides information about their year of introduction, promoting countries, and owners/administrators. The list of rating systems listed in Appendix A may not be exhaustive, although a wide range is included. The material and methods adopted to develop this paper are presented in Section 3. After the establishment of four selection criteria, six rating systems were selected and are presented in detail in Section 4. Section 5 is dedicated to the analysis and comparison of the six selected schemes based on several criteria such as project type, building type, life cycle phase, and scopes, arranged considering all the aspects involved in environmental performance evaluation. A summary of the primary contributions of this paper is presented in the last section.

2. Overview of Environmental Assessment Schemes for Buildings

During the last 20 years, there have been significant developments in the investigation of the impact of buildings on the environment. The common tendency has been to establish an objective and comprehensive methodology for assessing a broad range of environmental impacts caused by a building or even a group of buildings. The purpose of these schemes is to measure the environmental sustainability of a built environment in a consistent and comparable manner, with respect to pre-established standards, guidelines, factors, or criteria [18]. The two main approaches that have been used to design environmental assessment schemes for buildings are life cycle assessment (LCA) and building assessment methods or rating systems. In some applications, both of these approaches were combined [11,16].

In this paper, we only focus on the analysis of rating systems and do not carry out an in-depth investigation of LCA tools that are mostly designed to estimate the embodied energy or equivalent emissions related to materials and products. Brief information on both rating systems and LCA tools are presented in the subsequent two sections.

2.1. Life Cycle Assessment

The life cycle assessment is a method for examining the environmental impact of a material, product, or process throughout its whole life cycle [19,20]. This procedure of assessment—in some cases considered more objective than others—appraises in a quantitative way all the exchange flows between the products and the environment in all the transformation processes involved. It can be applied to a wide spectrum of fields, including the building industry.

LCA is distinguishable in two approaches that are called *attributional LCA* and *consequential LCA*. *Attributional LCA* focuses on the analysis of the physical environmental impact from a life cycle perspective, while *consequential LCA* analyzes how this environmental impact will change in response

Sustainability **2017**, *9*, 1226 4 of 27

to possible decisions [20]. In both approaches, LCA can be implemented in a wide range of software available on the market, and the type of assessment to be done will dictate which software is used [21]. LCA has been used since 1990, and specifically, current regulations introduce the cradle-to-grave as the common way to state the attributional LCA. For instance, the international standard ISO 14040 declares: "LCA studies the environmental aspects and potential impact throughout a product's life (i.e., cradle-to-grave) from raw material acquisition through production, use and disposal. The general categories of environmental impacts needing consideration include resource use, human health, and ecological consequences" [22]. LCA is, hence, a systematic analysis that can be used to evaluate the alternatives for environmental improvement as a support for the decision-making process. The system boundaries of the building's LCA can be of three types: cradle-to-grave, cradle-to-gate, and gate-to-gate. The *cradle-to-gate* approach is an assessment of a partial life cycle of a product, from resource extraction to the factory gate, before the product is transported to the consumer. It is usually used as a basis for the environmental product declaration [23]. The gate-to-gate approach is a partial analysis that looks at only one process in the entire production chain. Information about each gate-to-gate module can be linked accordingly in a product chain, including information about the extraction of raw materials, transportation, disposal, and reuse, to provide a full cradle-to-gate evaluation. The cradle-to-grave approach is the most used because it starts from the pre-use phase, including raw material acquisition, goes through manufacturing and transportation to site, and terminates with the end-of-life phase, which includes demolition, recycling potential, landfill, and reuse [24].

In recent years, the consequential LCA has been increasingly used in the building industry and construction sector, but this study concentrates on the rating systems for assessing the environmental performance of buildings, so both attributional and consequential LCA approaches are outside its scope.

2.2. Rating Systems for Assessing the Environmental Performance of Buildings

The rating systems for assessing the environmental performance of buildings are intended to establish an objective and comprehensive method for evaluating a broad range of environmental performance. The aim of these schemes is to measure the performance of a building in a consistent and harmonized manner with respect to pre-established standards, guidelines, factors, or criteria. Scoring methods [25] have been used the most to create rating systems for assessing the environmental sustainability of buildings and are based on four major components:

- *Categories*: these form a specific set of items relating to the environmental performance considered during the assessment;
- Scoring system: this is a performance measurement system that cumulates the number of possible
 points or credits that can be earned by achieving a given level of performance in several
 analyzed aspects;
- Weighting system: this represents the relevance assigned to each specific category within the overall scoring system;
- *Output*: this aims at showing, in a direct and comprehensive manner, the results of the environmental performance obtained during the scoring phase.

This structure is used by all rating systems for assessing the environmental impact of buildings, but when the details are examined specific adaptations may diverge in several significant parts.

2.3. Rating Systems for Assessing the Environmental Impact of Buildings in the World

The Building Research Establishment Environmental Assessment Method (BREEAM) was the first scheme aimed at assessing the environmental impact of a building. It was introduced in 1990 [26,27], and, since then, the field of the rating systems for assessing the environmental impact of buildings has been subject to a rapid increase in the number of schemes developed and introduced on the market worldwide [12]. This phenomenon seems to have reached stabilization in the last few years (Figure 2).

Sustainability **2017**, *9*, 1226 5 of 27

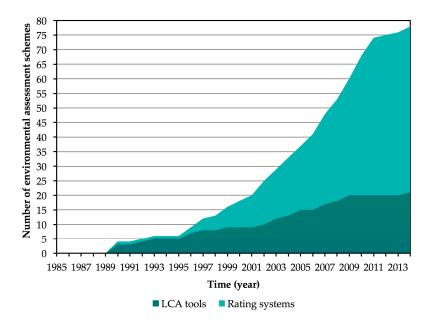


Figure 2. Trend of the schemes used for assessing the environmental impact of buildings presented worldwide from 1990 to 2014. LCA: life cycle assessment.

Table A1, shown in Appendix A, lists more than 70 sustainable building assessment systems released worldwide, including LCA schemes and the rating systems, and provides additional information. Figures 2 and 3 graphically represent the data collected in Table A1, exploiting their temporal evolution and their geographical distribution. The highest rate of introduction of new schemes was registered between 1995 and 2010. After 2010, the rate went down. The rating systems represent the larger share of all schemes presented worldwide and show a logistic growth. Conversely, the trend of the LCA schemes develops quite linearly.

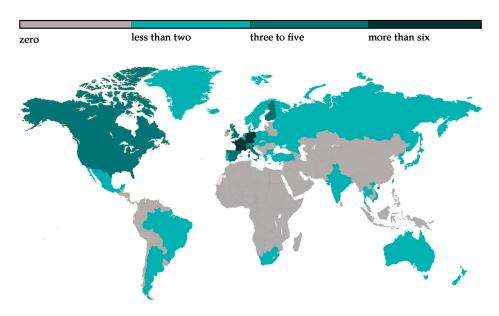


Figure 3. Number of rating systems for assessing the environmental impact of buildings available per country.

The geographical distribution of the collected tools is as follows: 54 schemes in Europe, 15 in Asia, 8 in North America, 3 in both Oceania and South America, and almost 0 in Africa and Middle Eastern

Sustainability **2017**, *9*, 1226 6 of 27

countries. Furthermore, some schemes (e.g., the Sustainable Building Tool (SBTool) and SPeAR) cannot be attributed to any specific country or continent. However, the three schemes available in South America are just a customization of frameworks originally developed in other continents.

3. Methodology

As already mentioned, this paper focuses on the rating systems. The great majority of data used in this study was acquired directly from the official technical manuals for the rating schemes. Additional material was collected from the official homepages of the certification organizations or from previous scientific review papers. However, the literature concerning the schemes and their structure and content is rather limited and most of the proposed reviews only pertain to applications of the schemes to local case studies. In this paper, the selected schemes were not applied and tested on case studies and the analysis exclusively focuses on the elaboration and evaluation of the officially declared attributes of the frameworks.

For this study, only environmental rating systems for assessing the environmental performance of buildings have been considered and no benchmarking or evaluation software (e.g., ATHENA, BeCost, BEES, Eco-Quantum, Envest 2, EQUER, LEGEP®, PAPOOSE, ABCplanner, Green Globe 21, BEAT, PLACE3S, SCALDS, SPARTACUS) has been further analyzed. An analysis of a few evaluation tools can be found in [12]. Moreover, among all the rating systems available worldwide, only those that meet all the following four criteria were considered in the subsequent analyses:

- 1. An exclusive focus on buildings;
- 2. Scientific interest: cited in at least 20 papers reflected in the *Elsevier's Scopus* database; the search was executed on article titles, abstracts, and keywords.
- 3. Widespread adoption: more than 500 certified projects;
- 4. A consolidated development state: more than 5 years of service.

As shown in Table 1, only six rating systems met the four selection criteria, and will be described in Section 4:

- 1. Leadership in Energy and Environmental Design (LEED®), United States;
- 2. Building Research Establishment Environmental Assessment Methodology (BREEAM), United Kingdom;
- 3. Comprehensive Assessment System for Built Environment Efficiency (CASBEE), Japan;
- 4. SBTool, international;
- 5. Haute Qualité Environnementale (HQETM), France;
- 6. Deutsche Gesellschaft für Nachhaltiges Bauen (DGNB), Germany.

Table 1. Evaluation of rating systems against the identified four selection criteria.

Rating System	Research Keys in Elsevier's Scopus (5 April, 2017)	Citations in Scopus	Certified Projects	Years of Development
LEED	leed OR "leadership in energy and environmental design" AND sustainable AND building AND (assessment OR evaluation)	256	89,600	19
BREEAM	breeam OR ("bre environmental assessment method" OR "building research establishment environmental assessment methodology") AND sustainable AND building AND (assessment OR evaluation)	132	>559,000	26
CASBEE	casbee OR "comprehensive assessment system for built environment efficiency" AND sustainable AND building AND (assessment OR evaluation)	47	>14,000 a	11
SBTool	sbtool AND sustainable AND building AND (assessment OR evaluation)	28	<2000	21
HQE TM	hqe OR ("haute qualité environnementale" OR "High environmental quality") AND sustainable AND building OR (assessment OR evaluation)	24	380,000 ^b	23
DGNB	dgnb OR "deutsche gesellschaft für nachhaltiges bauen" AND sustainable AND building AND (assessment OR evaluation)	24	>718	8
Green Star	"green star" AND sustainable AND building AND (assessment OR evaluation)	19	1450	9
GreenGlobes	greenglobes OR "green globes" AND sustainable AND building AND (assessment OR evaluation)	10	1200	17
Green Mark	"green mark" AND sustainable AND building AND (assessment OR evaluation)	6	3000	12
NABERS	nabers OR "national australian built environment rating system" AND sustainable AND building AND (assessment OR evaluation)	5	15,000	16
EEWH	eewh AND sustainable AND building AND (assessment OR evaluation)	5	4300	18
TERI-GRIHA	teri-griha OR "teri green rating for integrated habitat assessment" AND sustainable AND building AND (assessment OR evaluation)	0	875	10
BEAM Plus	"beam plus" AND sustainable AND building AND (assessment OR evaluation)	6	467	21
LEnSE	lense AND sustainable AND building AND (assessment OR evaluation)	4	N/A	9
PromisE	promise AND finland AND sustainable AND building AND (assessment OR evaluation)	0	N/A	11
ESCALE	escale AND sustainable AND building AND (assessment OR evaluation)	0	N/A	16
Økoprofil	økoprofil OR ecoprofil AND sustainable AND building AND (assessment OR evaluation)	0	N/A	18
SICES	sices OR "sustainability index of a community energy system" AND sustainable AND building AND (assessment OR evaluation)	0	N/A	N/A
SPeAR [®]	spear OR "sustainable project appraisal routine" AND sustainable AND building AND (assessment OR evaluation)	3	N/A	17
LiderA	lidera OR "liderar pelo ambiente para a construção sustentável" AND sustainable AND building AND (assessment OR evaluation)	5	24	12
CEPAS	cepas OR "comprehensive environmental performance assessment scheme" AND sustainable AND building AND (assessment OR evaluation)	1	N/A	15
SBAT	sbat OR "sustainable building assessment tool" AND sustainable AND building AND (assessment OR evaluation)	14	N/A	15
GHEM	ghem OR "Green home evaluation manual" AND sustainable AND building AND (assessment OR evaluation)	0	N/A	N/A
GOBAS	gobas OR "green olympic building label" AND sustainable AND building AND (assessment OR evaluation)	0	N/A	14
ESGB	esgb OR "evaluation standard for green building" AND sustainable AND building AND (assessment OR evaluation)	12	N/A	11
LOTUS	lotus OR "sustainable building assessment system" AND sustainable AND building AND (assessment OR evaluation)	3	12	10

^a updated in 2015; ^b updated in 2016; N/A: not available; LEED: Leadership in Energy and Environmental Design; BREEAM: Building Research Establishment Environmental Assessment Methodology; CASBEE: Comprehensive Assessment System for Built Environment Efficiency; HQE: *Haute Qualité Environnementale*; DGNB: *Deutsche Gesellschaft für Nachhaltiges Bauen*; SBTool: Sustainable Building Tool.

Sustainability **2017**, *9*, 1226 8 of 27

Next, these six schemes are thoroughly analyzed in Section 5 to explore similarities and differences between them and to, eventually, identify implications for the design of buildings. To this purpose, the selected rating schemes are grouped into homogeneous categories, and data is compared regarding geographical coverage, design purpose, and requirements, etc. Finally, some general conclusions are drawn.

4. Description of the Selected Rating Systems

The six selected rating systems are described in this section. Exploitation of categories, scoring, weighting and outputs, the structure, and the main features of each system are presented.

4.1. Building Research Establishment Environmental Assessment Methodology (BREEAM)

Conceived in the UK in 1988 by the Building Research Establishment, the Building Research Establishment Environmental Assessment Methodology (BREEAM) was launched in 1990. Currently it has been used in around 556,600 certified buildings all around the world and more than two million buildings have been registered for assessment since its launch in 1990.

The scheme is composed of ten categories describing sustainability through 71 criteria in total. A percentage-weighting factor is assigned to each category, and the overall number of 112 available credits is proportionally assigned. However, there are some constraints on the credit assignment: indeed, a minimum achievement is required for the categories Energy and ECO_2 and ECO_2 and ECO_2 where the categories for each scheme are listed.

Rating System									Ca	tego	ries	•							
	Energy and CO ₂ emissions	Water	Materials	Surface Water Run-Off	Waste	Pollution	Health and Wellbeing	Ecology	Management	Governance	Social and Economic Wellbeing	Resource and Energy	Land Use and Ecology	Transport and Movement	Innovation	Landscape and Heritage	Integrated Design	Stakeholders	Resilience
BREEAM Communities 2012 BREEAM New construction 2016	•	•	•		•	•	•		•	•	•	•	•	•	•				
BREEAM In-use 2015 BREEAM Infrastructure 2016	•	•	•		•	•	•		•				•	•	•	•	•	•	•
BREEAM Nondomestic refurbishment 2015	•	•	•		•	•	•		•				•	•	•				
EcoHomes Code for sustainable homes	•	•	•	•	•	•	•	•	•						•				

Table 2. BREEAM: categories for each scheme.

4.2. Comprehensive Assessment System for Built Environment Efficiency (CASBEE)

The Comprehensive Assessment System for Built Environment Efficiency, usually referred to by the acronym CASBEE, is the Japanese sustainability rating system for buildings. It was developed in 2001 by the Japan Sustainable Building Consortium (JSBC), which is a nongovernmental organization comprising the Japanese government, academic partners, and industry [28]. In 2005, it was launched on the international market and, since 2011, it has become mandatory in 24 Japanese municipalities. CASBEE is structured to have several schemes that depend on the size of a building and address the four main building life phases:

- CASBEE for Predesign, for use in site selection and building planning;
- CASBEE for New Construction, to be used in the first three years after building completion;

Sustainability **2017**, *9*, 1226 9 of 27

- CASBEE for Existing Buildings, to be used after at least one year of operation;
- CASBEE for Renovation, which is intended to support a building refurbishment.

To fulfill the specific purposes, CASBEE also features a huge batch of supplementary rating systems that are relevant when the basic version cannot be used, such as *detached houses*, *temporary constructions*, *heat island effect*, *urban development*, and *cities and market promotions*.

CASBEE assesses a building project using a metric called *building environmental efficiency (BEE)*, which is given by the ratio between the two metrics *built environmental quality (Q)* and *built environmental load (LR)*

$$BEE = \frac{Q}{LR}$$

Q calculates the "improvement in everyday amenities for the building users, within the virtual enclosed space boundary" and LR quantifies the "negative aspects of environmental impact that go beyond the public environment" [29]. Q and LR range between 0 to 100 and are computed based on three subcategories, tabulated on a score sheet, as reported in Table 3.

Table 3. CASBEE's score sheet.

Scoring for Q	Scoring for LR
Q1: Indoor environment Q2: Quality service Q3: Outdoor environment on site	LR1: Energy LR2: Resources and materials LR3: Off-site environment

BEE is expressed as the gradient of a line on a graph that has LR on the *x*-axis and Q on the *y*-axis. Based on the BEE value, a level of performance (i.e., S, A, B+, B-, and C) is associated with a given project. For additional details, see the CASBEE official website [30]. The values calculated in each category are represented on a radar chart. The assessment results sheet analyses and applies weights, using coefficients for each item and the Q and LR values and produces, as a last step, an overall score conveyed through the BEE index [31]. This index is used to assess the six categories covered by the CASBEE evaluation: *indoor environment*, *quality of service*, *outdoor environment* (*on-site*), *energy*, *resources and materials*, and *off-site environment*.

4.3. Deutsche Gesellschaft für Nachhaltiges Bauen

The Deutsche Gesellschaft für Nachhaltiges Bauen, referred to by the abbreviation DNGB, was developed by the Deutsche Gesellschaft für Nachhaltiges Bauen (German Sustainable Building Council), which was founded in 2007, with the collaboration of the Federal Ministry of Transport, Building and Urban Affairs. The DNGB was lunched in 2009 with the aim of promoting building sustainability in Germany and developing a German certificate for sustainable buildings [32]. The DGNB refers to the Environmental Product Declaration developed according to the standards ISO 14025 [33] and EN 15804 [34] and is mostly based on quantitative measures calculated using the life cycle assessment approach. This evaluation system is flexible and can be applied to national and international environmental assessment, including 13 different building types and, since 2011, entire urban districts. The evaluation is based on 63 criteria, subdivided into six categories that are weighted by a specific weighting factor (Table 4). The sum of the points obtained in all the categories provides the overall score for the building. Each criterion can receive a maximum of 10 points. Four categories (ecological quality, economical quality, socio-cultural and functional quality, and technical quality) have equal weight in the assessment, while process quality is less important (see weights in Table 4); thus, the DGNB system gives the same importance to the economic, ecological, sociological, and technical aspects of an intervention.

Category	Weighting Factor	Description				
Ecological quality	22.5%	Ecological impacts on local and global environment of the building's construction, utilization of renewal resources, waste, water and land use.				
Economical quality	22.5%	Life cycle cost and monetary values.				
Socio-cultural and functional quality	22.5%	Health, comfort, user satisfaction, cultural backgrounds, functionality and assurance of design quality.				
Technical quality	22.5%	Fire and noise protection, quality of the building shell and ease of maintenance.				
Process quality	10.0%	Quality of planning and design, construction process, building use and maintenance and quality of the construction activities.				
Quality of the location	Rated independently	Transport-related topics, risks and image of location.				

Table 4. DGNB: categories, weights and category descriptions.

There are some specific minimum requirements that must be considered, such as the *indoor air* quality and the Design for all requirements included in the socio-cultural and functional quality criterion, and the legal requirements for fire safety and sound insulation included in the technical quality criterion. It is necessary to achieve a minimum required level in each quality section to obtain the evaluation.

4.4. Haute Qualité Environnementale (HQE TM)

The Haute Qualité Environnementale standard, referred to by its abbreviation HQETM, was developed in 1994 in France by the HQETM association [35]. This association supports stakeholders, designers, partners, developers, and users during a project's phases and aims to guarantee a high environmental quality of buildings. The HQE™ Association has developed many schemes, exploitable in France and abroad. It is structured to have three organizations in charge of delivering national evaluations (Certivèa, Cerqual, and Cèquami) and one for supporting the evaluation across the world (Cerway) [36]. HQE™ covers buildings throughout their life cycle, that is, throughout their design, construction, operation, and renovation. It is addressed to nonresidential and residential buildings, and detached houses. Furthermore, a specific scheme for the management system of urban planning and development projects is also available. The environmental performance requirements are organized into four topics that together include 14 categories. Topics are almost the same for all building types, but the targets are arranged differently for residential buildings and nonresidential buildings (i.e., commercial, administrative, and service buildings) (Tables 5 and 6, respectively).

Energy and Savings Comfort Target 4: Target 8: Energy management Hygrothermal comfort of spaces

Environment Health and Safety Target 1: Building's relationship Target 12: Quality with its immediate environment Target 5: Water Target 13: Air quality Target 2: Quality of components Target 9: Acoustic comfort and health management Target 14: Water quality Target 7: Maintenance Target 3: Sustainable worksite Target 10: Visual comfort management and health Target 11: Olfactory comfort Target 6: Waste management

Table 5. HQETM: distribution of targets for residential buildings.

Environment	Energy	Comfort	Health
Target 1: Building's relationship with its immediate environment	Target 4: Energy management	Target 8: Hygrothermal comfort	Target 12: Quality of spaces
Target 2: Quality of components		Target 9: Acoustic comfort	Target 13: Air quality and health
Target 3: Sustainable worksite		Target 10: Visual comfort	Target 14: Water quality and health
Target 5: Water management		Target 11: Olfactory comfort	
Target 6: Waste management			

Table 6. HQETM: Distribution of targets for commercial, administrative and service buildings.

A building project obtains an assessment for each target expressed according to three ordinal levels: *basic*, *performing*, and *high Performing*. To be certified, a building must achieve the *high performing* level in at least three categories and the *basic* level in a maximum of seven categories. This rating system does not weight each category by a weighting factor, because they are considered to have the same importance throughout the assessment framework.

4.5. Leadership in Energy and Environmental Design (LEED)

The first Leadership in Energy and Environmental Design Pilot Project Program, referred to as LEED® Version 1.0, was launched in the USA in 1998 by the US Green Building Council (USGB), a nongovernmental organization that includes representatives from industry, academia, and government [37]. Since that time, the LEED® system has undergone some revisions, integrations, and national customizations. The LEED® Version 4.0 was released in 2016 and is currently in use. The LEED® Green Building Rating Systems are voluntary and are intended to evaluate the environmental performance of the whole building over its life cycle. Different schemes are designed for rating new and existing commercial, institutional, and residential buildings. Each scheme has the same list of performance requirements set out in five categories, but the number of credits, prerequisites, and available points change considerably according to the specific area of interest and the building type. Table 7 provides a description of the categories included in the LEED® environmental rating scheme.

Description Category This section examines the environmental aspects linked to the building site. The goal is to Sustainable sites limit the construction impact and verify meteoric water outflow. The section is linked to the water use, management and disposal in the buildings. Water efficiency The reduction of water consumption and meteoric water reuse are promoted. In this section building energy performance improvement, the use of renewable sources Energy and atmosphere and the energy building performance control are promoted. In this area the environmental subjects associated to the material selection, the reduction of Materials and resources virgin material use, the garbage disposal and the environmental impact due to transport The themes considered in this section cover indoor environmental quality, taking into Indoor environmental quality account for example healthiness, comfort, air renewal and air pollution control. The aim of this section is to identify the design aspects that improve on the sustainability Innovation in design operations in the building construction. This area has the objective of encouraging the design groups to focus the attention on the Regional priority local characteristics of the environment.

Table 7. LEED[®]'s categories and description.

Almost all schemes present mandatory prerequisites and noncompulsory credits, which can be selected according to the objectives that is to be achieved. The summation of points for each credit generates the evaluation outcome. All the credits receive a single weight according to a precisely defined scoring system.

The scoring system has a maximum score of 100 points, plus there are up to 10 additional bonus points for complying with two special categories. Out of the possible total of 100 points, a minimum of 40 points should be obtained to pass the basic evaluation.

4.6. SBTool

In 1996, the international Green Building Challenge initiative, which was later named the Sustainable Building Challenge, set the goal of establishing energy and environmental performance standards that would be suitable in both international and national contexts. It was therefore necessary to identify assessment tools that, through different methodological bases, would be able to objectively assess the requirements of the environmental, economic, and social impacts of a building during its entire life cycle.

Developed by the work of representatives from 20 countries, this process led to the so-called SBMethod that was designed to offer, besides a common international standard, an easy customization with respect to individual national contexts. This method is continually updated by a technical committee managed by the International Initiative for a Sustainable Built Environment (iiSBE). The SBMethod covers the three aspects of sustainability (i.e., environmental, economic, and social impacts) from the building perspective and can be used to assess every design concept or existing building independently from its prevalent use and geometrical extension, according to the four phases: predesign, design, construction, and operation.

Originating from the SBMethod, the Green Building Tool (GBTool), as it was initially called, was later renamed the Sustainable Building Tool (SBTool). The SBTool is a generic framework for rating the environmental performance of a building by assigning scores and credits for a number of areas [38]. The method is structured in a way that means that each parameter is defined with a weight. It is a weighted assessment where the weighting factors are different for different building types, such as single buildings, residential buildings, commercial buildings, new-builds and existing constructions, or a mix of the two. The performance issues and the phases of the life cycle used for the assessment are listed in Table 8.

The system provides separate modules for the *site and building* assessments, carried out in the predesign phase, and the *building* assessments, done in the design, construction, or operation phases [39]. The performance framework of SBTool is organized into four levels, namely: (1) performance issues, (2) performance categories, (3) performance criteria, and (4) performance subcriteria [40]. Each performance issue contains categories that represent the domain in a more detailed and specific manner.

issues, (2) performance categories, (3) performance criteria, and (4) performance subcriteria [4]	IJ.
Each performance issue contains categories that represent the domain in a more detailed an	d
specific manner.	
Table 8. The SBTool's issue area expressed per each phase of a building's life cycle. Adapted from [40].	
	_

Issue area	Predesign	Design	Construction	Operation
Site location, available services and site characteristics	•			
Site regeneration and development. Urban design and infrastructure		•		•
Energy and resource consumption		•	•	•
Environmental loadings		•	•	•
Indoor environmental quality		•		•
Service quality		•	•	•
Social, cultural and perceptual aspects		•	•	•
Cost and economic aspects		•	•	•

5. Comparative Analysis of the Selected Rating Systems

As already mentioned, the number of rating systems for assessing the environmental impact of buildings is high, and the goal of this section is to give insights into the subject by the analysis and comparison of a selection of existing schemes. Table 9 summarizes some information about the six schemes selected. How the schemes' categories, similarities, and differences can be exploited is displayed. In the following tables, the schemes are classified according to the following categories:

Table 9. Summary of the main features of the selected rating systems.

Rating System	Launch Year	Launch Country	Certification Body	International Versions and National Adaptations	Weighting System	Rating Levels
BREEAM	1990	UK	BRE	International versions: Nondomestic refurbishment In-use New construction: buildings National adaptations: United Kingdom USA Germany Netherlands Norway Spain Sweden Austria	Applied to each category	 Unclassified Pass Good Very good Excellent Outstanding
CASBEE	2004	Japan	JSBC	N/A	Complex weighting system applied at every level	 S A B+ B- C
DGNB 2014	2008	Germany	DGNB	International version Core 14 National adaptation: Austria Bulgaria China Denmark Germany Switzerland Thailand	Applied to each category	 Bronze * Silver Gold Platinum
HQE TM	1997	France	CertivèaCerqualCèquamiCerway	 International versions Non-residential building in operation 2015 Infrastructures 2015 Habitat and environment Nonresidential building under construction 2015 Residential building under construction 2015 Management system for urban planning projects 2016 	N/A	PassGoodVery goodExcellentExceptional

 Table 9. Cont.

Rating System	Launch Year	Launch Country	Certification Body	International Versions and National Adaptations	Weighting System	Rating Levels
LEED v.4	1998	USA	USGBC	International versions: LEED v3.0 for new construction and major renovations LEED for homes LEED for core and shell LEED for existing buildings: operations and maintenance LEED for commercial interiors LEED for schools LEED for retail LEED for healthcare LEED for neighborhood development (in pilot stage) National adaptations: Argentina Brazil Canada Italy	All credits are equally weighted, but the number of credits related to each issue is different	CertifiedSilverGoldPlatinum
SBTool 2016	2002	International	iiSBE	National adaptations: Czech Republic (SBToolCZ) Portugal (SBToolPT) Italy (Protocollo Itaca) Spain (Verde)	Applied to each category	 -1 0 1 3 5

^{*} Level available only for existing buildings.

- Type of intervention (Table 10);
- Building type (Table 11);
- Phase of the building's life cycle (Table 12);
- Scopes (Table 13).

The first analysis aims at contrasting the selected six rating systems for assessing the environmental impact of buildings with respect to the type of intervention (Table 10). While BREEAM, CASBEE, DGNB, HQETM, and LEED[®] have dedicated subschemes or modules to cover all the four types of intervention, the SBTool does not provide assessment tools for building refurbishment and urban planning.

Rating SystemNew BuildingsExisting BuildingsBuildings under RefurbishmentUrban Planning ProjectsBREEAM
CASBEE
DGNB
HQETM
LEED®
SBTool•••...•••...•••...•••...•••

Table 10. Type of intervention covered by the selected schemes.

Rating schemes can be used to certify the environmental performances of different types of buildings, such as residential, office, commercial, industrial, and educational buildings, and all other buildings that do not fit into any of these building types are grouped in the field called Other types of buildings. It can be seen in Table 11 that BREEAM, CASBEE, DGNB, and HQETM can be used with all building types. LEED[®] and SBTool do not include industrial buildings in their evaluation. Regarding the life cycle phase of a building, BREEAM, CASBEE, DGNB, and HQETM cover all the four considered life cycle phases of a building. LEED[®] does not evaluate *predesign* or *design*, and the SBTool does not cover the *use/maintenance* phase.

Table 11.	Building t	type asses	ssed by the	e selected	schemes.

Rating System	Residential Buildings	Office Buildings	Commercial Buildings	Industrial Buildings	Educational Buildings	Other Type of Buildings	Urban Planning
BREEAM	•	•	•	•	•	•	•
CASBEE	•	•	•	•	•	•	•
DGNB	•	•	•	•	•	•	•
HQE^{TM}	•	•	•	•	•	•	•
$LEED^{\mathbb{R}}$	•	•	•	N/A	•	•	•
SBTool	•	•	•	N/A	•	N/A	N/A

Table 12. Life cycle phase of the building assessed by the selected schemes.

Rating System	Predesign and Design	Construction	Post-Construction	Use/Maintenance
BREEAM	•	•	•	•
CASBEE	•	•	•	•
DGNB	•	•	•	•
HQE^{TM}	•	•	•	•
$LEED^{\circledR}$	N/A	•	•	•
SBTool	•	•	•	N/A

As a matter of fact, regarding the original categories, different items in two or more schemes often refer to the same field and, sometimes, similar denominations do not assess exactly the same attributes. We have therefore identified eight major scopes, in which the characteristic elements of all the categories have been grouped. According to this analysis, the categories that are the ones most

assessed by the schemes are *energy performance* and *solid waste management*. Other important categories are *materials, water, waste water management*, and *ecology and environmental quality*, which are assessed by the great majority of schemes. The scopes that are assessed the least are those related to *resistance to natural disasters*, which are considered only by CASBEE, DGNB, and HQETM. Similarly, the category *olfactory comfort* is considered only by the schemes in HQETM, while, in the other systems, it is included in the more general category *air quality*. Finally, the *building information and users guide* is considered only by the schemes of the BREEAM collection and in some isolated cases by a few subschemes in LEED[®], HQETM, and DGNB. In Figure 4, to support the results, the scopes distribution among the schemes is presented graphically.

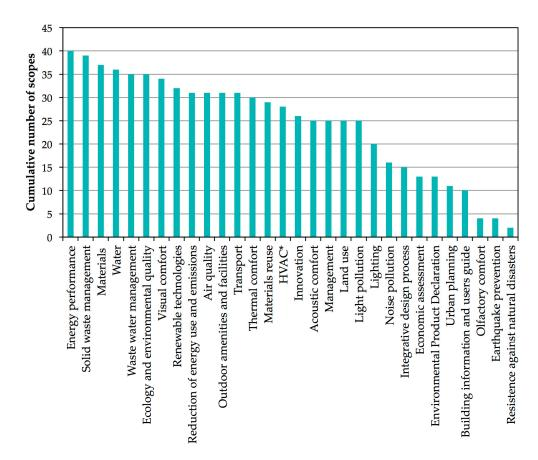


Figure 4. Scopes distribution among the analyzed rating schemes (* HVAC: heating, ventilation, and air-conditioning).

Table 13. Comparison of the scopes and criteria of the six selected rating schemes used for evaluating the sustainability of buildings.

															Sco	pes														
			Energy					Indoor Environmental Quality			Innovation		Monogram	Management				Materials and Resources				•	Pollution and Waste			Kesistance Against Natural Disasters		;	Site Quality	
Rating System	Energy Performance	Renewable Technologies	HVAC	Lighting	Reduction of Energy Use and Emissions	Olfactory Comfort	Visual Comfort	Thermal Comfort	Acoustic Comfort	Air quality	Innovation	Management	Building information and Users Guide	Economic assessment	Integrative Design Process	Materials Reuse	Environmental Product Declaration	Materials	Water	Land Use	Noise Pollution	Light Pollution	Waste Water Management	Solid Waste Management	Earthquake Prevention	Resistance against Natural Disasters	Outdoor Amenities and Facilities	Transport	Urban Planning	Ecology and Environmental Quality
									E	REEA	AM																			
BREEAM Europe Commercial 2009 BREEAM In-use international 2016 BREEAM New construction: infrastructure 2016 (pilot) BREEAM International new construction 2016 BREEAM UK Domestic refurbishment 2014 BREEAM Nondomestic refurbishment 2015 BREEAM UK Datacenters 2010 BREEAM Communities 2012 Code for sustainable homes 2010	•	•	•	•	•		•	•	•	• • •	•	•	•	•	•	•	•	•	•	•	•	•	•	•			•	•		•
CASBEE for home (detached houses) 2007 CASBEE for building (new construction) 2014 CASBEE for market promotion (offices and retail) 2014 CASBEE for urban development 2014 CASBEE for cities 2012	•	•	•	•	•		•	•	•	•	•	•		•		•		:	•	•	•	•	•	•	•	•	•	•	•	•

Table 13. Cont.

															Sco	pes										75				
			Energy					Indoor Environmental Quality			Innovation		Managamont	9911117				Materials and Resources					Pollution and Waste			Kesistance Against Natural Disasters		į	Site Quality	
Rating System	Energy Performance	Renewable Technologies	HVAC	Lighting	Reduction of Energy Use and Emissions	Olfactory Comfort	Visual Comfort	Thermal Comfort	Acoustic Comfort	Air quality	Innovation	Management	Building information and Users Guide	Economic assessment	Integrative Design Process	Materials Reuse	Environmental Product Declaration	Materials	Water	Land Use	Noise Pollution	Light Pollution	Waste Water Management	Solid Waste Management	Earthquake Prevention	Resistance against Natural Disasters	Outdoor Amenities and Facilities	Transport	Urban Planning	Ecology and Environmental Quality
									D	GNB																				
DGNB Core 14	•	•	•	•			•	•	•	•		•	•	•		•			•	•	•		•	•	•	•	•	•	•	•
NF Maison individuelle neuf 2013 NF Maison rénovée 2014 NF Logement habitat neuf NF Qualité environementale des bâtiments 2015 NF Bâtiment durable 2014 HQE™ Nonresidential building in operation 2015 HQE™ Infrastructures 2015 Habitat & Environnement	•	•	•	:	:	•	•	•	H	QETM	1	•		•		•		•	•	•	•	•	•	•		•	:	•	•	•
HQE TM Non-residential building under construction 2015 HQE TM Residential building under construction 2015 HQE TM Management system for urban planning projects 2016	•	•	•	•	•	•	•	•	•	•		:	•	•		•		•	•	•	•		•	•			•	:	:	•

Table 13. Cont.

															Sco	nes									—			—		
			Energy					Indoor Environmental Quality			Innovation		M	Management	3.5	PES		Materials and Resources				,	Pollution and Waste			Resistance Against Natural Disasters			Site Quality	
Rating System	Energy Performance	Renewable Technologies	HVAC	Lighting	Reduction of Energy Use and Emissions	Olfactory Comfort	Visual Comfort	Thermal Comfort	Acoustic Comfort	Air quality	Innovation	Management	Building information and Users Guide	Economic assessment	Integrative Design Process	Materials Reuse	Environmental Product Declaration	Materials	Water	Land Use	Noise Pollution	Light Pollution	Waste Water Management	Solid Waste Management	Earthquake Prevention	Resistance against Natural Disasters	Outdoor Amenities and Facilities	Transport	Urban Planning	Ecology and Environmental Quality
										LEED)®																			
						LI	EED v	4 for l	Home	es Des	ign ar	nd Co	nstruc	tion																
Multifamily mid-rise 2010 Homes and multifamily low-rise 2010	•	•	•	•	•	7.7	ZED	4 C T		•	•	•			•			:	•	•			•	•			:			:
Commercial interiors and hospitality	-	_	_	_	_	LI	EED V	4 for I	nterio	л Des	ıgıı aı	iu Co	ristruc	Luon	_	_	_	_	•			•		•	—		•	—	•	
Retail	•	•	•	•	•		•			•	•	•			•	•	•	•	•			•		•			•		•	
							LEEL	v4 fc	or Ope	eratio	n and	Main	tenan	ce																
Existing buildings and schools Retail, data centers, hospitality, warehouses and distribution centers, multifamily	•	•	•		•		•	•		•	•	•				•		•				•	•	•			•	•		•

Table 13. Cont.

															Sac	pes														
			Energy					Indoor Environmental Quality			Innovation			Management	300	ppes		Materials and Resources				•	Pollution and Waste			Kesistance Against Natural Disasters		;	Site Quality	
Rating System	Energy Performance	Renewable Technologies	HVAC	Lighting	Reduction of Energy Use and Emissions	Olfactory Comfort	Visual Comfort	Thermal Comfort	Acoustic Comfort	Air quality	Innovation	Management	Building information and Users Guide	Economic assessment	Integrative Design Process	Materials Reuse	Environmental Product Declaration	Materials	Water	Land Use	Noise Pollution	Light Pollution	Waste Water Management	Solid Waste Management	Earthquake Prevention	Resistance against Natural Disasters	Outdoor Amenities and Facilities	Transport	Urban Planning	Ecology and Environmental Quality
						LE	ED v	for B	uildii	ng De	sign a	ınd Co	nstru	ction																
Schools Healthcare Core and shell New construction, retail, data centers, warehouses and distribution centers, hospitality Neighborhood development	:	•	•		•		•	•	•	•	•		•		•	•	•	•	•	•	•	•	•	•			:	•	•	•
SBTool 2012	•			•	•		•	•	•	SBTo	ol			•				•	•		•		•	•			•	•	•	•

Sustainability **2017**, *9*, 1226 21 of 27

6. Conclusions

In this paper, an overview of the available rating systems for assessing the environmental impact of buildings is presented. The rating systems for assessing the environmental impact of buildings are technical instruments that have been developed with the specific purpose of evaluating the environmental performances of buildings. In the last decade, a growing interest in sustainability and sustainable development has been registered due to the urgent requirement for a worldwide reduction in greenhouse gas emissions for the safety of our planet and the health of global society. This has had a remarkable impact on the building and construction industry and, consequently, a wide array of rating schemes has been developed with different purposes and features to enhance buildings' sustainability.

The core of this work is a comparative analysis of six widespread and consolidated schemes that are the most cited in the scientific literature. The present study is motivated by the need to identify differences in the rating schemes to better understand their main features and identify their possible implications. After carrying out a survey of more than 70 schemes for assessing the environmental impact of buildings, the following six schemes were selected and analyzed in depth: the Building Research Establishment Environmental Assessment Methodology (BREEAM), the Comprehensive Assessment System for Built Environment Efficiency (CASBEE), the *Deutsche Gesellschaft für Nachhaltiges Bauen* (DGNB), the *Haute Qualité Environnementale* (HQETM), the Leadership in Energy and Environmental Design (LEED[®]), and the SBTool.

Data was collected from technical manuals and official websites and, sometimes, through direct relationships with agents on the technical or administrative board of the companies creating these systems. In this regard, we should point out that some challenges were faced during the data acquisition process. User manuals are not always available, and information, even though it is usually publicly disclosed, often appears to be fragmentary or is only available in local languages.

We also noticed that a systematic comparison of the schemes is difficult, sometimes even prohibitive. As a matter of fact, different rating schemes have been developed for different purposes and hence a precise comparison of categories and subcategories is often not achievable.

The analysis has been carried out considering several aspects, and we discovered the following:

- All rating systems for assessing the environmental impact of buildings are suitable for both new
 and existing buildings and, apart from the SBTool, cover the refurbishment of buildings as well;
- BREEAM, CASBEE, DGNB, and HQETM can be used to assess all types of buildings, while LEED[®] does not cover industrial buildings and the SBTool is the most limited since it does not cover urban planning projects, and building types other than residential, office, commercial, and educational buildings;
- BREEAM, CASBEE, DGNB, and HQETM cover all the life cycle phases of a building;
- SBTool is the only system that has also been designed for certifying a low performance level of a building;
- Regarding the categories assessed by the schemes, *energy performance*, *solid waste management*, *material*, and *water* are the most considered categories from a quantitative perspective;
- The categories that are considered less are *resistance against natural disasters*, *earthquake prevention*, and *olfactory comfort*.

In conclusion, it should be noted that these schemes have been largely accepted and widely used in the building sector. Regarding future development of these schemes, desirable features are:

- Completeness, that is, analyzing in an appropriate way all the elements characterizing a building and its life cycle;
- Representing in a clear way the weighting system and supporting the scoring system with sound evidence.

Acknowledgments: This work was partially funded by the European Union's Horizon 2020 Research and Innovation Programme under grant agreement 680529, often referred to by the acronym QUANTUM. The sole

Sustainability **2017**, *9*, 1226 22 of 27

responsibility for the content of this article lies with the authors. It does not necessarily reflect the opinion of the European Commission (EC). The EC is not responsible for any use that may be made of the information this article contains.

Author Contributions: The work presented in this article is the result of a collaboration of all authors. Elena Bernardi, Salvatore Carlucci, and Cristina Cornaro analyzed the literature on the subject, contributed to writing the manuscript, and edited the document. Salvatore Carlucci, Cristina Cornaro, and Rolf André Bohne critically reviewed the article. All authors contributed to the discussion and conclusions of this research.

Conflicts of Interest: The authors declare no conflict of interest.

Appendix A

Table A1. Rating systems assessing the environmental impact of buildings in use worldwide. Adapted from [41].

Region	Country	Name	Owner/Management	Year	Type of Method	Reference
Africa	South Africa	Green Star SA	South Africa GBC	2008	Rating system	[41,42]
		SBAT	CSIR	2002	Rating system	[43,44]
		GHEM	China Real Estate Chamber of Commerce	N/A	Rating system	[41]
	China	GOBAS DGNB	Minister of Science & Technology DGNB China	2003 2009	Rating system	[41,45]
		ESGB	Ministry of Housing and Urban-Rural Construction	2009	Rating system Rating system	[32,41,46 [41,47]
		BEAM Plus	HK-BEAM Society	1996	Rating system	[41,48]
	Hong Kong	CEPAS	HK Building Department	2002	Rating system	[41]
	T 1:	TERI-GRIHA	The Energy & Research Institute (TERI)	2007	Rating system	[41,49]
Asia	India	LEED® India	Indian GBC	2011	Rating system	[41,49,50
	Ianan	CASBEE	Japan Sustainable Building Consort.	2004	Rating system	[51,52]
	Japan	NIRE-LCA	National Institute for Resource and Environment	1996	LCA tool	[53]
	Korea	GBCC	Korean Korea Institute of Energy Research	1997	Rating system	[54]
	Singapore	Green Mark	Singapore Building & Construction Authority	2005	Rating system	[55]
	Taiwan	EEWH	Architecture and Building Research Institute	1999	Rating system	[56]
	Thailand	DGNB	ARGE—Archimedes Facility—Management GmbH, Bad Oeynhausen & RE/ECC	2010	Rating system	[46]
	Vietnam	LOTUS	Vietnam GBC	2007	Rating system	[57]
		BREEAM AT	DIFNI	N/A	Rating system	[58]
	Austria	DGNB	ÖGNI	2009	Rating system	[46]
	Belgium	LEnSE	Belgian Building Research Institute	2008	Rating system	[41]
	Bulgaria	DGNB	Bulgarian GBC	2009	Rating system	[46]
	Czech	DGNB	DIFNI	2011	Rating system	[46]
	Republic	SBToolCZ	iiSBE International, CIDEAS	2010	Rating system	[59]
	Denmark	BEAT 2002	SBI	2002	Rating system	[12,60]
		DGNB	Denmark GBC	2011	Rating system	[32,46]
	T: 1 1	PromisE	VTT	2006	Rating system	[41]
	Finland	BeCost	VTT	N/A	LCA tool	[12]
Europe		KCL-ECO	VTT	1992	LCA tool	
		HQE™ Method	HQE™	1997	Rating system	[41]
		ELODIE	CSTB's Environment division	2006	LCA tool	[41]
	France	TEAMTM	Ecobilan	1995	LCA tool	[12,61]
		EQUER	Ècole des Mines de Paris, Centre d'Énergétique et Procédés	1995	LCA tool	[12,61]
		ESCALE	CSTB and the University of Savoie	2001	Rating system	[12,62]
		PAPOOSE	TRIBU Architects	N/A	LCA tool	[12,61]
		DGNB	German Sustainable Building Council	2008	Rating system	[46]
		BREEAM DE	DIFNI	2011	Rating system	[58]
	Germany	GABI	IKP University of Stuttgart, PE Product Engineering GmbH	1990	LCA tool	
		GEMIS	Oeko-Institut (Institute for applied Ecology)	1990	LCA tool	
		LEGEP®	LEGEP Software GmbH	2001	LCA tool	[12]
		OpenLCA	GreenDeltaTC GmbH	2013	LCA tool	

Sustainability **2017**, 9, 1226 23 of 27

 Table A1. Cont.

Region	Country	Name	Owner/Management	Year	Type of Method	Reference
		Umberto	Ifu Hamburg GmbH	-	LCA tool	
	Greece	DGNB	DIFNI	2010	Rating system	[46]
	Hungary	DGNB	DIFNI	2010	Rating system	[46]
		LEED® Italia	Italy GBC	2006	Rating system	[63]
	Italy	Protocollo ITACA	iiSBE Italia	2004	Rating system	[41]
		eVerdEE	ENEA	2004	LCA tool	
	Luxembourg	BREEAM LU	DIFNI	2009	Rating system	[58]
		BREEAM-NL	Dutch GBC	2011	Rating system	[41,58,64
	Netherlands	SIMAPRO	Pre Consultants	1990	LCA tool	[65]
		Eco-Quantum	IVAM	2002	LCA tool	[12]
		BREEAM-NOR	Norwegian GBC	2012	Rating system	[12,58]
	Norway	Økoprofil	SINTEF	1999	Rating system	[66]
	Poland	DGNB	DGNB International	2013	Rating system	[46]
		LiderA	Instituto Superior Técnico, Lisbon	2005	Rating system	[41]
Europe	Portugal	SBToolPT	iiSBE Portugal, LFTC-UM, ECOCHOICE	2007	Rating system	[67]
Lurope	Russia	DGNB	DGNB International	2010		[46]
	Russia				Rating system	
	C	VERDE	Spanish GBC	2006	Rating system	[41]
	Spain	DGNB	N/A	2011	Rating system	[46]
		BREEAM ES	Fundacion Instituto Technològico de Galicia	2010	Rating system	[58,68]
	Sweden	EcoEffect	Royal Institute of Technology	2006	Rating system	[69]
	-	BREEAM SE	Swedish GBC	2008	Rating system	[58]
	Switzerland	BREEAM CH	DIFNI	N/A	Rating system	[58]
		DGNB	SGNI	2010	Rating system	[46]
		Eco-Bat	University of Applied Science of Western Switzerland	2008	LCA tool	[70]
		REGIS	Sinum AG	1993	LCA tool	
	Turkey	DGNB	-	2010	Rating system	[46]
	Ukraine	DGNB	DGNB International	N/A	Rating system	[46,71]
	United	BREEAM	BRE	1990	Rating system	[12,58,7]
	Kingdom	CCaLC Tool	The University of Manchester	2007	LCA tool	
		Envest 2	BRE	2003	LCA tool	[12,73]
		LEED [®] Canada	Canada GBC	2009	Rating system	[41,74]
	Canada	GreenGlobes	ECD Canada	2000	Rating system	[41,75]
North	Canada	Environmental Impact Estimator	ATHENA Sustainable Material	2008	LCA tool	
America		ATHENATM	ATHENA Sustainable Material Institute	2002	LCA tool	[12,73,70
	Mexico	SICES	Mexico GBC	N/A	Rating system	[41]
		LEED®	United States GBC	1998	Rating system	[12,41]
	United	BEES 4.0	NIST	1998	LCA tool	[12,73,7
	States	GreenGlobes	Green Building Initiative	2004	Rating system	[41,75]
		Green Star	Australian GBC	2004	Rating system	
O :	Australia					[78,79]
Oceania		NABERS	NSW Office of Environment and Heritage	2001	Rating system	[80,81]
	New Zealand	Green Star NZ	New Zealand GBC	2007	Rating system	[82,83]
South	Argentina	LEED® Argentina	Argentina GBC	N/A	Rating system	[68,84]
America	Brazil	LEED [®] Brazil	Brazil GBC	2007	Rating system	[39,85]
		HQETM	Fundação Vanzolini	2014	Rating system	[35]
Generic		SBTool	iiSBE	2002	Rating system	[38,67]
		SPeAR	Ove Arup Ltd.	2000	Rating system	[86]

Sustainability **2017**, *9*, 1226 24 of 27

References

1. Brundtland, G.H.; Khalid, M. Report of the World Commission on Environment and Development: Our Common Future; Oxford University Press: Oxford, UK, 1987.

- Clayton, R. Is sustainable development an oxymoron? Process Saf. Environ. Prot. 2001, 79, 327–328. [CrossRef]
- 3. Choi, J.S.; Pattent, B.C. Sustainable development: lessons from the paradox of enrichment. *Ecosyst. Health* **2001**, *7*, 163–178. [CrossRef]
- 4. Meadows, D.H.; Meadows, D.L.; Randers, J. The Limits to Growth; Universe Books: New York, NY, USA, 1972.
- 5. Ayres, R.U. Cowboys, cornucopians and long-run sustainability. Ecol. Econom. 1993, 8, 189–207. [CrossRef]
- 6. Ayres, R.U.; Ayres, L.W.; Warr, B. Exergy, power and work in the US economy, 1900–1998. *Energy* **2003**, *28*, 219–273. [CrossRef]
- 7. Hopwood, B.; Mellor, M.; O'Brien, G. Sustainable Development: Mapping Different Approaches. *Sustain. Dev.* **2005**, *13*, 38–52. [CrossRef]
- 8. Elkington, J. *Cannibals with Forks—The Triple Bottom Line of 21st Century Business*; New Society Publishers: Gabriola, BC, Canada, 1997.
- 9. Goodland, R. The Concept of Environmentl Sustainability Annu. Rev. Ecol. Syst. 2005, 26, 1–24. [CrossRef]
- 10. World Bank. Environmental Assessment Sourcebook; World Bank: Washington, DC, USA, 1992.
- 11. Crawley, D.; Aho, I. Building environmental assessment methods_applications and development trends. *Build. Res. Inf.* **1999**, 27, 300–308. [CrossRef]
- 12. Haapio, A.; Viitaniemi, P. A critical review of building environmental assessment tools. *Environ. Impact Assess. Rev.* **2008**, *28*, 469–482. [CrossRef]
- 13. Ding, G.K. Sustainable construction: The role of environmental assessment tools. *J. Environ. Manag.* **2008**, *86*, 451–464. [CrossRef] [PubMed]
- 14. Berardi, U. Sustainability Assessment in the Construction Sector: Rating Systems and Rated Buildings. *Sustain. Dev.* **2012**, *20*, 411–424. [CrossRef]
- 15. Berardi, U. Beyond Sustainability Assessment Systems: Upgrading Topics by Enlarging The Scale of Assessment. *Int. J. Sustain. Build. Technol. Urban Dev.* **2011**, 2, 276–282. [CrossRef]
- 16. Todd, J.A.; Crawley, D.; Geissler, S.; Lindsey, G. Comparative assessment of environmental performance tools and the role of the Green Building Challenge. *Build. Res. Inf.* **2010**, 29, 324–335. [CrossRef]
- 17. Abdalla, G.; Maas, G.; Huyghe, J.; Oostra, M. Criticism on Environmental Assessment Tools. In Proceedings of the 2nd International Conference on Environmental Science and Technology, Belgrade, Serbia, 28 September–2 October 2016.
- 18. Poveda, C.A.; Lipsett, M.G. A Review of Sustainability Assessment and Sustainability/Environmental Rating Systems and Credit Weighting Tools. *J. Sustain. Dev.* **2011**, *4*, 36–55. [CrossRef]
- 19. Guinée, J. Handbook on life cycle assessment operational guide to the ISO standards. *Int. J. Life Cycle Assess.* **2002**, *7*, 311–313. [CrossRef]
- 20. Finnvedern, G.; Hauschild, M.Z.; Ekvall, T.; Guinée, J.; Heijungs, R.; Hellweg, S.; Koehler, A.; Pennington, D.; Suh, S. Recent developments in Life Cycle Assessment. *J. Environ. Manag.* 2009, 91, 1–21. [CrossRef] [PubMed]
- 21. Rice, G.; Clift, R.; Burns, R. Comparison of currently available european LCA software. *Int. J. Life Cycle Assess.* **1997**, 2. [CrossRef]
- 22. ISO. *ISO* 14040: Environmental Management—Life Cycle Assessment—Principles and Framework; International Organization for Standardization: Geneva, Switzerland, 2006.
- 23. Puettmann, M.E.; Bergman, R.; Hubbard, S.; Johnson, L.; Lippke, B.; Oneil, E.; Wagner, F.G. Cradle-to-gate life-cycle inventory of US wood products production: CORRIM Phase I and Phase II products. *Wood Fiber Sci.* **2010**, *42*, 15–28.
- 24. Ortiz, O.; Castells, F.; Sonnemann, G. Sustainability in the construction industry: A review of recent developments based on LCA. *Constr. Build. Mater.* **2009**, 23, 28–39. [CrossRef]
- 25. Podvezko, V. The Comparative Analysis of MCDA Methods SAW and COPRAS. *Eng. Econ.* **2011**, 22, 134–146. [CrossRef]
- 26. Sev, A. A comparative analysis of building environmental assessment tools and suggestions for regional adaptations. *Civ. Eng. Environ. Syst.* **2011**, *28*, 231–245. [CrossRef]

Sustainability **2017**, *9*, 1226 25 of 27

27. Retzlaff, R. Green buildings and building assessment systems: A new area of interest for planners. *J. Plan. Lit.* **2009**, *24*, 3–21. [CrossRef]

- 28. Wong, S.-C.; Abe, N. Stakeholders' perspectives of a building environmental assessment method: The case of CASBEE. *Build. Environ.* **2014**, *82*, 502–516. [CrossRef]
- 29. CASBEE. Green Book Live. Available online: http://www.greenbooklive.com/page.jsp?id=1 (accessed on 26 June 2017).
- 30. CASBEE. CASBEE Homepage. Available online: http://www.ibec.or.jp/CASBEE/english/overviewE.htm (accessed on 26 June 2017).
- 31. IBEC. CASBEE for New Construction. Technical Manual; Institute for Building Environment and Energy Conservation (IBEC): Tokyo, Japan, 2008.
- 32. DGNB. DGNB Official Web Page. Available online: http://www.dgnb-system.de/en/system/international/China.php (accessed on 26 June 2017).
- 33. ISO. Environmental Labels and Declarations—Type III Envronmental Declarations—Principles and Procedures; ISO: Geneva, Switzerland, 2006; p. 25.
- 34. CEN. EN 15804:2012 + A1:2013. Sustainability of Construction Works—Environmental Product Declarations—Core Rules for the Product Category of Construction Products; European Committee for Standardization (CEN): Bruxelles, Belgium, 2012/2013.
- 35. HQE. Haute Qualitè Environnementale. Available online: http://www.behqe.com (accessed on 26 June 2017).
- 36. Cerway. HQE™ Management System for Urban Planning Projects. Requirements Scheme for the Management System of Urban Planning and Development Projects—HQE™ Certified by Cerway; Cerway: Paris, France, 2014.
- 37. USGBC. LEED for New Construction and Major Renovation; US Green Building Council: Washington, DC, USA, 2009.
- 38. iiSBE. International Initiative for a Sustainable Built Environment Homepage. Available online: http://iisbe.org/sbtool-2012 (accessed on 26 June 2017).
- USGBC. US Green Building Council Homepage. Available online: http://www.usgbc.org/DisplayPage. aspx?CMSPageID=220S (accessed on 26 June 2017).
- 40. Larsson, N. User Guide to the SBTool Assessment Framework; iiSBE: Ottawa, ON, Canada, 2012.
- 41. Loftness, V.; Haase, D. Sustainable Built Environments—Selected Entries from the Encyclopedia of Sustainability Science and Technology; Springer: New York, NY, USA, 2013; Volume XIV, p. 746.
- 42. GBC. Green Building Council South Africa. Available online: https://www.gbcsa.org.za/green-star-sarating-system/ (accessed on 26 June 2017).
- 43. CSIR. CSIR eNews Official Web Page. Available online: http://www.csir.co.za/enews/2008_mar/be_02. html (accessed on 26 June 2017).
- 44. Gibbert, J.T. Sustainable building assessment tool: Integrating sustainability into current design and building process. In Proceedings of the World Sustainable Building Conference, Melbourne, Australia, 21–25 Setpember 2008.
- 45. Borong, L.; Qin, O.; Daojin, G.; Lei, T. Assessment practices of Gobas in China. In Proceedings of the 2005 World Sustainable Building Conference, Tokyo, Japan, 27–29 September 2005.
- 46. DGNB. DNGB International Application. Available online: http://www.dgnb-system.de/en/system/international/ (accessed on 26 June 2017).
- 47. Wang, Z.Q.; Hu, Q. The Comparative Study on the Sustainable Sites Indicators between ESGB and LEED. *Appl. Mech. Mater.* **2012**, 253–255, 249–253. [CrossRef]
- 48. HKGBC. Hong Kong Green Building Council. Available online: https://www.hkgbc.org.hk/eng/BEAMPlus_NBEB.aspx (accessed on 26 June 2017).
- 49. Korkmaz, S.; Erten, D.; Syal, M.; Potbhare, V. A review of green building movement timelines in developed and developing countries to build an international adoption framework. In Proceedings of the Fifth International Conference on Construction in the 21st Century: Collaboration and Integration in Engineering, Management and Technology, Istanbul, Turkey, 20–22 May 2009; pp. 20–22.
- 50. IGBC. Indian Green Building Council. Available online: https://igbc.in/igbc/ (accessed on 26 June 2017).
- 51. CASBEE. CASBEE Official Web Page. Available online: http://www.ibec.or.jp/CASBEE/english/ (accessed on 26 June 2017).

Sustainability **2017**, *9*, 1226 26 of 27

52. Aotake, N.; Ofuiji, N.; Miura, M.; Shimada, N.; Niwa, H. Comparison among results of various comprehensive assessment systems-a case study for a model building using CASBEE, BREEAM and LEED. In Proceedings of the Sustainable Building Conference (SB05), Tokyo, Japan, 27–29 September 2005.

- 53. Research Center for Life Cycle Assessment. AIST-LCA Ver.4. Available online: https://www.aist-riss.jp/old/lca/cie/activity/software/aist/outline.html (accessed on 13 March 2017).
- 54. KGBCC. Korean Green Building Certification Criteria. Available online: http://wfi.worldforestry.org/media/posters/kt_park.pdf (accessed on 26 June 2017).
- 55. BCA. Building and Construction Authority Official Web Page. Available online: http://www.bca.gov.sg/greenmark/green_mark_buildings.html (accessed on 26 June 2017).
- 56. EEWH. EEWH Assessment System for Building Renovation. Available online: http://twgbqanda.com/english/e_tgbr.php?Type=2&menu=e_tgbr_class&pic_dir_list=0 (accessed on 26 June 2017).
- 57. CEC. CEC Green Building Library. Available online: http://www3.cec.org/islandora-gb/en/islandora/object/greenbuilding%3A100 (accessed on 26 June 2017).
- 58. BREEAM. BREEAM Official Web Page. Available online: http://www.breeam.org (accessed on 26 June 2017).
- 59. SBToolCZ. Národní Nástroj pro Certifikaci Kvality Budov. Available online: http://www.sbtool.cz (accessed on 26 June 2017).
- 60. Forsberg, A.; von Malmborg, F. Tools for environmental assessment of the built environment. *Build. Environ.* **2004**, *39*, 223–228. [CrossRef]
- 61. Nibel, S.; Rialhe, A. Implementation and comparison of four building assessment tools. In Proceedings of the Sustainable Building Conference, Maastricht, The Netherlands, 22–25 October 2000.
- 62. Gerard, C.; Chantagnon, N.; Achard, G.; Nibel, S. ESCALE: A method for assessing the environmental quality of buildings at design stage. In Proceedings of the 2nd International Conference on Decision Making in Urban and Civil Engineering, Lyon, France, 9–11 October 2000.
- 63. GBC. Green Building Council Italia. Available online: http://www.gbcitalia.org/page/show/-leed-leadership-in-energy-and-environmental-design (accessed on 26 June 2017).
- 64. BREEAM-NL. BREEAM Netherlands Official Web Page. Available online: https://epeaswitzerland.com/fr/2014/10/breeam-nl/ (accessed on 26 June 2017).
- 65. Castro, M.; Remmerswaal, J.A.; Reuter, M.A. Life cycle impact assessment of the average passenger vehicle in the Netherlands. *Int. J. Life Cycle Assess.* **2003**, *8*, 297–304. [CrossRef]
- 66. Pettersen, T.D.; Strand, S.M.; Haagenrun, S.E.; Krigsvol, G. EcoProfile—A Simplistic Environmental Assessment Method Experiences and New Challenges. Available online: http://globe2.thaicyberu.go.th/node/2405724 (accessed on 26 June 2017).
- 67. Mateus, R.; Braganca, L. Sustainability assessment and rating of buildings: Developing the methodology SBTool PT–H. *Build. Environ.* **2011**, *46*, 1962–1971. [CrossRef]
- 68. Larsson, N.K.; Cole, R.J. Green Building Challenge: the development of an idea Build. *Res. Inf.* **2001**, 29, 336–345. [CrossRef]
- 69. Glaumann, M. EcoEffect—A holistic tool to measure environmental impact of building properties. In Proceedings of the International Conference Sustainable Building, Maastricht, The Netherlands, 22–25 October 2000; pp. 1–3.
- 70. Favre, D.; Citherlet, S. Eco-Bat: A Design Tool for Assessing Environmental Impacts of Buildings and Equipment. *Build. Simul.* **2008**, *1*, 83–94. [CrossRef]
- 71. EGS-plan. EGS-plan Ingenieurgesellschaft für Energie, Gebäude und Solartechnik mbH. Available online: http://www.stz-egs.de/home/?lang=en (accessed on 26 June 2017).
- 72. Grace, M. BREEAM—A practical method for assessing the sustainability of buildings for the new millennium. In Proceedings of the Sustainable Building Conference, Maastricht, The Netherlands, 22–58 October 2000.
- 73. DOE. Energy Efficiency and Renewable Energy, Building Energy Software Tool Directory. Available online: http://www.eere.energy.gov/buildings/tools_directory (accessed on 26 June 2017).
- 74. CAGBC. Canada Green Building Council—Every Building Greener. Available online: https://www.cagbc.org (accessed on 26 June 2017).
- 75. GreenGlobes. Green Globes Official Web Site. Available online: http://www.greenglobes.com/home.asp (accessed on 26 June 2017).
- 76. Meil, J.K. Building materials in the context of sustainable development: an overview of forintek's research program and model. *Life Cycle Anal.* **1995**, *8*, 79–92.

Sustainability **2017**, *9*, 1226 27 of 27

77. Trusty, B.W.; Horst, S. Integrating LCA Tools in Green Building Rating Systems. Available online: https://www.irbnet.de/daten/iconda/CIB2759.pdf (accessed on 26 June 2017).

- 78. GBCA. Green Building Council of Australia. Available online: https://www.gbca.org.au/green-star/(accessed on 26 June 2017).
- 79. Roderick, Y.; McEwan, D.; Wheatley, C.; Alonso, C. Comparison of energy performance assessment between LEED, BREEAM and Green Star. In Proceedings of the Eleventh International IBPSA Conference, Glasgow, Scotland, 27–30 July 2009; pp. 1167–1176.
- 80. NABERS. National Australian Built Environment Rating System. Available online: http://www.nabers.gov.au/public/WebPages/Home.aspx (accessed on 26 June 2017).
- 81. Cole, R.J.; Howard, N.; Ikaga, T.; Nibel, S. Building Environmental Assessment Tools: Current and future roles. In Proceedings of the World Sustainable Building Conference, Tokyo, Japan, 27–29 September 2005.
- 82. NZGBC. New Zealand Green Building Council. Available online: http://www.nzgbc.org.nz (accessed on 26 June 2017).
- 83. Byrd, H.; Leardini, P. Green buildings: Issues for New Zealand. Procedia Eng. 2011, 21, 481–488. [CrossRef]
- 84. GBC, A. Argentina Green Building Council. Available online: http://www.argentinagbc.org.ar/leed/(accessed on 26 June 2017).
- 85. GBCB. Green Building Council Brazil. Available online: http://www.gbcbrasil.org.br (accessed on 26 June 2017).
- 86. Arup. Ove Arup Official Web Page. Available online: http://www.arup.com/Projects/SPeAR.aspx (accessed on 26 June 2017).



© 2017 by the authors. Licensee MDPI, Basel, Switzerland. This article is an open access article distributed under the terms and conditions of the Creative Commons Attribution (CC BY) license (http://creativecommons.org/licenses/by/4.0/).