Effects of English L2 on Norwegian L1

English outweighs other languages as a source for linguistic borrowing in present-day Norwegian. Most of the research on English influence in Norwegian has considered direct lexical loans. Observations indicate that English is increasingly burrowing its way below the lexical surface of Norwegian – evident in the rising number of calques. This study investigates how a selection of recently observed multiword calques from English are evaluated by native Norwegian speakers. This is examined through acceptability judgements among young bilingual Norwegians (n = 83, mean age 18), and among two control groups comprising 10 bilingual adults (mean age 55) and 16 minimally bilingual seniors (mean age 75), respectively. A translation test was included to compare the judgements against production data. Based on our overall findings, we suggest that increased calquing is a sign of heightened proficiency in and exposure to the English language.

Keywords Acceptability judgements, borrowing, calquing, English influence, Norwegian

1. INTRODUCTION

Research on the 'anglicisation' of European languages has focused predominantly on direct lexical borrowing, meaning open class word forms and expressions that are based on formal imitation of the English model. Less attention has been given to the indirect or 'subterranean' impact of English, such as calques (or loan translations), in which compounds or multiword units are transferred to native forms in the borrowing language system. This is also characteristic of contact research in Norway, which has been concerned largely with direct loanwords, together with potential domain loss situations (Graedler & Johansson, 1997; Graedler, 1998, 2004; Sunde, 2016; Ljosland, 2008; The Norwegian Language Council, 2005). This perspective is not surprising considering the massive import of English words and expressions into Norwegian, particularly after 1950. Nevertheless, observations indi-

cate that English is increasingly burrowing its way below the lexical surface of the language, as illustrated by the following authentic examples:¹

(1) a. Moteklær for selvsikre unge menn som liker å **stå ut**Fashion clothes for self-confident young men who REL like to stand out.

'Fashion clothes for self-confident young men who like to stand out.'

(Slogan for the clothing chain Volt)

b. De insisterer at folkeavstemningen skjer
 They insist that referendum-DEF happens
 'They insist that the referendum takes place.'

(Newspaper article, Dagbladet)

c. **Dette er hvorfor** man bør si ja til dataspilling som fag
This is why one should say yes to computer gaming as subject

'This is why one should say yes to computer gaming as a (school) subject.'2

(Newspaper article, Aftenposten)

In (1a), the English phrasal verb *stand out* is translated into *stå ut*, and used instead of native Norwegian formulations like *skille seg ut* 'separate oneself out'. In (1b), *insistere* 'insist' takes a complement clause where one would normally expect the collocation *insistere på* 'insist on' in Norwegian, but not in English. Lastly, (1c) is a case in which a collocation and a complement clause are replaced by a wh-clause. While this construction is possible in English, a more traditional Norwegian version would be *Dette er årsaken til* + compl. 'This is reason-def to + compl.'. Hence, (1c) also resembles an English pattern (the constructions are further discussed in Section 2.3).

1.1 Calques

In the present study, the constructions in (1) are analysed as CALQUES, that is, itemby-item translations of English multiword units (e.g. collocations, phrasal verbs or idioms) (cf. Pulcini et al., 2012b; Haspelmath, 2009). Calques are an important type of INDIRECT BORROWING – a process whereby borrowed words or phrases are entirely reproduced through native forms in the borrowing language system (Pulcini et al., 2012b:6).³ Compared with multiple direct borrowings from English, calques, or indirect borrowings in general, appear to be less frequent and more camouflaged; since the copied constructions are applied onto native words, they tend to go unnoticed.

However, this type of borrowing seems to be on the rise in Norwegian and other European languages. Pulcini et al. (2012b:13) have described multiword calquing as "a new dimension of the influence of English on European languages", and recently calquing have received increasing scholarly attention (cf. e.g. Gottlieb, 2012; Fiedler, 2012, 2017; Pulcini et al., 2012b). In a study of Danish, a language closely related to Norwegian, Gottlieb (2012:177) claimed that successful English calques, which appear in a local guise and thus lack the 'positive connotations' assumed to favour borrowing, indicate that influence of English runs deep. In a similar vein, MacKenzie (2012:27) hypothesised that the growing English proficiency of Europeans will affect borrowing patterns, with intensified borrowing of complex lexical traits among the anticipated changes.

1.2 Aims

This study is based on a similar prediction: that increased English proficiency among Norwegians is leading to increased calquing from English. Hence, we assume that borrowings as in (1) are signs of a more intensive contact with English in Norway. Norwegians have become increasingly familiar with English over the last few decades and as a rule have sufficient English skills for everyday use. Such skills are believed to be greater among the younger generation, who have been exposed to English daily, both inside and outside the classroom, throughout childhood and adolescence. As part of an investigation of recent English borrowings among young Norwegians, Sunde (2016) examined production data from the highly anglicised gaming culture. The study revealed intensive direct borrowing, yet found little evidence of new calques. Nevertheless, observations indicate that calquing is on the rise in Norwegian. Therefore, the present inquiry focuses on perceptions, exploring how Norwegians evaluate recent English calques in their native language. This is examined through acceptability judgements among 83 high school pupils (mean age 18 years, referred to as PUPILS). One group of 16 relatively monolingual senior citizens (mean age 75, referred to as seniors) and another group of 10 bilinguals roughly one generation above the pupils (mean age 55, referred to as ADULTS) were used as controls.

Previous studies have shown that acquiring an additional language (L2) can affect the perception of the first (L1). For instance, Laufer (2003) found that L2 speakers of Hebrew were far less able to spot collocations modelled on Hebrew in their Russian L1, compared with monolingual Russians. Similarly, Balcom (2003) found that native speakers of French with English as an L2 tended to judge well-formed French middle voice constructions as ungrammatical when they violated English constraints. Hence, by testing the acceptance of English calques in Norwegian, we may be able to reveal a hidden or passive English influence that is not necessarily detected by testing language production exclusively. In this study, the influence of English may be even stronger, because the chosen calques have been attested in Norwegian – meaning that the participants may also be be influenced by 'anglicised Norwegian'. However, by choosing calques that are evaluated as nonestablished – which indicates that they have not yet penetrated general usage as have, for example, gå inn for 'go in for' and sitte på gjerdet 'sit on the fence' – such an effect is minimised. (This is discussed further in Sections 2.3, 3.1 and 5.)

Our objective is to determine whether the accept rate increases with level of English proficiency. We predict that the chosen calques will be accepted at a higher rate among the most proficient participants, and at a lower rate among the least proficient ones. We therefore expect to find differences between the young bilinguals and the senior monolinguals as well as internally among the young bilinguals. The bilingual adults were included in order to investigate the effect of English proficiency, together with age, on the judgements. The participants are discussed in more detail in Section 3.2.

1.3 Outline

The article is organised as follows. Section 2 presents the backdrop for the study, including an overview of relevant terms and definitions, and it introduces the 12 calques that the study investigates. Section 3 presents the methods and the experiment design. The findings are presented in Section 4 and discussed in Section 5.

Section 6 summarises and concludes the paper.

2. BACKDROP

2.1 English in Norway

In the postwar era, British and American culture have exerted a major influence across Europe. This has left its mark on the Norwegian lexis and the linguistic landscape in Norway more generally. English has become the prime source of loanwords (Sandøy, 2013:231) and plays a pivotal role in important social domains, especially academia and the business sector (Schwab, 2006; Ljosland, 2007, 2008; The Norwegian Language Council, 2005). English is introduced in first grade and continues as a compulsory subject throughout primary and lower secondary school. Also significant is the informal and potentially substantial language practice outside the classroom – a tendency observed in Denmark as early as the 1990s (Preisler, 1999:246). English is omnipresent in Norway's written and audio-visual media and popular culture, and Norwegian youth often immerse themselves in leisure activities involving rich English input. In several studies from Sweden, researchers have found a correlation between English skills and the time devoted to English language leisure activities, especially computer gaming (Sundqvist, 2009; Sylven & Sundqvist, 2012; Sundqvist & Wikström, 2015). These findings are transferable to Norway, which resembles Sweden in terms of societal habits and where gaming is also dominated by computer games in English (see Sunde, 2016). Together with the school system's English training, this may lead to a comprehensive knowledge of English and the English language system early in life.

In view of these influences, it is unsurprising that English is now regarded as a second language in Norway and Scandinavia (e.g. Phillipson, 1992:25; McArthur, 1996:10). However, English lacks an official status in Norway, and the reputation for English fluency among Norwegians tends to be exaggerated; studies have shown that Norwegians do not have the requisite English skills for certain educational and occupational roles (Hellekjær, 2009:198f) (cf. Hellekjær, 2005, 2007). Hence, the

status of English in Norway is best described as occupying the transitional space between a foreign and second language (Rindal & Piercy, 2013:212). Nevertheless, the level of English proficiency in Norway is improving (ibid.), and the language is widely present in both private and professional contexts. This may affect borrowing patterns in Norway (cf. e.g. MacKenzie, 2012).

2.2 Borrowing and the linguistic repertoire

Borrowing is the term most commonly used to discuss language contact phenomena (Curnow, 2006:413), but there is no clear consensus regarding how to define the concept. The definition also depends on whether one studies the outcome or the process of contact, that is, changes in a speech community as a whole or bilingual language processing in individuals. Although false or pseudo borrowings defined, for example, by Pulcini et al. (2012b:7) may occur without widespread bilingualism, this study focuses on loans arising from enhanced L2 proficiency.

The perspective applied in this paper follows Matras (2009, 2010, 2011) (see also Matras & Sakel, 2007), who investigates language contact from the perspective of the bilingual individual. Instead of viewing borrowing as the exchange of linguistic features between discrete language systems, Matras defines it as 'the removal of an invisible demarcation line that separates subsets within the linguistic repertoire' of a bilingual individual (2011: 204). These subsets are commonly referred to as the speaker's 'languages' and consist of word forms, constructions and rules associated with the same set of contexts. A central assertion is that these systems are not isolated (Matras, 2009:4, 214). Instead, they constitute a complex bank of linguistic elements that, through a process of linguistic socialisation, become associated with specific social activities and arenas, including topics and interlocutors. Thus, what we commonly refer to as 'languages' are the linguistic features that have become associated with the same set of contexts.⁴

Further, Matras assumes that the bilingual speaker cannot completely block or deactivate subsets of the linguistic repertoire – a view shared by Amaral & Roeper (2014:13ff.). Hence, bilingual speakers face a challenge in controlling their linguistic

repertoire and selecting 'context-appropriate' material in communication (Matras, 2009:4–5). The rules governing the selection of appropriate material are believed to be part of the speaker's communicative competence, and derive from a more or less conscious wish to make full use of the acquired repertoire as well as to comply with social norms and expectations (ibid.; Matras, 2010:66). Some conversation settings naturally allow for greater flexibility of choices than others, and mixing between languages may therefore be expected or even required in many contexts. In situations where bilinguals share the same languages (and find themselves in what Grosjean (2001, 2008) refers to as 'bilingual mode'), both or all of the languages may be activated and used intentionally in an integrated manner. Other situations require speakers to separate languages to a greater degree. Apart from cases in which language mixing is intended (e.g. when speakers diverge from the expected selection of word forms in order to convey a certain communicational effect), the bilingual Norwegian speaker faces the largely subconscious task of inhibiting the activation of words and constructions associated with English in settings that require Norwegian, and vice versa.

Explaining why borrowing happens is not a straightforward task. Borrowing is sensitive to various and complex relations. Regarding loanwords, however, there are two common explanations. The first posits that they result from linguistic 'gaps' in the borrowing language, and the second posits that they derive from the 'prestige' enjoyed by the socially more powerful source language (Myers-Scotton, 1993:169, 172; Haspelmath, 2009:46–48). Whether filling gaps or establishing associations with a specific culture or linguistic group, direct loanwords are often recognisably foreign. Calques of various kinds, on the other hand, are not always immediately evident, since the borrowed constructions appear in local guise. According to Matras (2009:234), this concealment may extend to the processing of such constructions in speech production. Matras (2009:151, 235) suggests that lexical word forms are more easily identified by the interaction contexts in which they are normally used compared to more abstract organisational patterns. Consequently, differentiating between subsets of lexical material may be easier than differentiating between subsets

of constructions. In other words, constructions are more difficult to connect to the contexts to which they belong and harder to 'choose correctly' in communication. The Norwegian speaker may thus, unintentionally, choose a construction associated with, or acquired through, English, while nonetheless complying with the interlocutors' expectations to choose Norwegian word forms. This may result in calquing.

Finally, not all linguistic innovations will lead to change, and calquing is often an ad hoc process in oral speech. According to Matras (2009:33), the chances of a linguistic innovation's success and propagation depend on whether the interlocutors understand and accept it. This suggests that the chances for the establishment of a new English calque in Norwegian increase when the interlocutors have acquired the English construction on which the specific calque is modelled.

2.3 Test constructions

The calques chosen for the present study are shown in Table 1.

Table 1. Calques

No.	Calques	English source	Norwegian target
1	komme opp med	come up with	_
2	se ut for	look out for	se opp for
3	over og over igjen	over and over again	om og om igjen
4	i min mening	in my opinion	etter min mening
5	for nå	for now	-
6	stå ut	stand out	skille seg ut
7	møte med	meet with	møte
8	insistere + at	insist + that	insistere på + at
9	identifisere + med	identify + with	identifisere seg + med
10	stå opp for seg selv	stand up for oneself	_
11	dette er hvorfor	this is why	dette er årsaken til at
12	hva + infinitive	what + infinitive	hva + S + Vfin

Norwegian has several well-established calques from English, at both the word level (e.g. *kroppsbygger* 'body builder', *frynsegode* 'fringe benefit') and phrase level (e.g. *gå inn for* 'go in for' and *sitte på gjerdet* 'sit on the fence' (Graedler & Johansson, 1997:10). However, several of the established calques – at least those at the word

level – are the result of a conscious policy of replacing English loans with Norwegian substitutes (Graedler, 2002:62). The common denominator of the calques in Table 1 (except numbers 1 and 2 – see below) is that they are considered relatively recent loans that have emerged without conscious promotion. Numbers 3–12 are among a range of newly discovered English calques. None of the calques are registered in a Norwegian dictionary, and most appear to be relatively infrequently used (see Section 3.1). Nevertheless, they have been observed by the authors in oral and written language – from TV and radio shows to newspaper articles and online ads.⁵

The reason for choosing nonestablished borrowings is to investigate how proficiency in English affects speakers' perception of Norwegian. The aim is not to examine how Norwegians react to well-established English borrowings. Still, to establish a basis for comparison, an established calque was added to the study. This is calque number 1, komme opp med, which is noted in the Norwegian Bokmål dictionary. ⁷ In addition, an undocumented but potential English calque was included. This is calque number 2, se ut for from the English LOOK OUT FOR. Although this collocation already exists in Norwegian (meaning 'look like' or 'seem like'), the native Norwegian expression normally takes a complement clause, whereas the English expression takes a direct object (compare the difference between Det ser ut for at-compl han kommer 'It looks out for that-compl he comes' and Se ut for fare-do 'look out for danger-Do').8 The English version, as far as we are aware, never crops up in Norwegian, an assumption supported by the corpus study (Section 3.1). This calque was included to observe the participants' reaction to a construction they were likely to understand but probably have never encountered, at least in this particular sense.

Numbers 3 and 4 are calques of fixed English expressions that have native Norwegian equivalents: *om og om igjen* 'around and around again' and *etter min mening* 'after my opinion', respectively. Calque number 5 lacks a clear Norwegian equivalent and translates to either *inntil videre* 'until further' or *for øyeblikket* 'for moment-DEF'. Number 6 is a case of a translated phrasal verb (as exemplified in (1a)), for which *skille seg ut* 'separate oneself out' is a Norwegian equivalent, whereas number

7 turns the transitive verb $m\phi te$ into a prepositional verb by adding med 'with'.

Number 8 is a case of a reduced Norwegian collocation, as exemplified in (1b). Whereas the English 'insist' may take a complement clause alone, Norwegian traditionally requires the collocation *insistere på* 'insist on'. In a similar vein, number 9 lacks a reflexive pronoun. Unlike most Germanic languages, English does not require overt reflexive marking (McWhorter, 2007:61–63). Although it is tested with only one verb, omission of reflexive pronouns seems to affect several Norwegian reflexive verbs (cf. Sunde, 2013). The expression in calque 10 is idiomatic and lacks a clear Norwegian equivalent.

Finally, calques 11 and 12 involve copying English wh-clause patterns. Number 11 illustrates the tendency of replacing the collocation *årsaken til* 'reason-def to' and a complement clause with a wh-clause, as exemplified in (1c). This pattern has been attested with other wh-words as well, but only *hvorfor* is included in this study. The calque is therefore referred to as *dette er hvorfor*.

Number 12 illustrates the use of infinitives (and infinitive markers) within wh-clauses. Although Norwegian wh-clauses traditionally contain a subject and a finite verb, recent observations have shown that these are increasingly being replaced by an infinitive, as in English. For example, *Noen som vet* HVA Å GJØRE? 'Someone who-REL knows what to do?' instead of *Noen som vet* HVA MAN KAN GJØRE? 'Someone who-REL knows what one can do?' Even this pattern is found with other wh-clauses, but it is referred to in this study as *hva* + *infinitive*.

The present study regards collocations, phrasal verbs, idiomatic expressions and wh-clause patterns as cases of calquing. Although it is difficult to prove, it is reasonble to assume that the Norwegian innovations are modelled on English, because the calques in question have clear English equivalents, but they have only recently begun to catch on in Norwegian.

3. METHODS

3.1 Corpus studies

In order to investigate whether the calques in Table 1 have penetrated general usage, the calques were looked up in two corpora: *The Corpus for Bokmål Lexicography* (Knudsen & Fjeld, 2013) (LBK) and *Norwegian Web as Corpus* (Guevara, 2010) (NoWaC). LBK is based on written *Bokmål*-texts from 1985 to 2013 and consists of approximately 100 million words. NoWaC was compiled by downloading and processing all Web documents on the .no-domain from late 2009 to early 2010, and consists of 700 million words. Furthermore, in order to balance data from written texts with data from oral speech, the constructions were also looked up in the *Nordic Dialect Corpus* (Johannessen et al., 2009). This corpus, which has 2.8 million words and is considerably smaller than LBK and NoWaC, had zero examples of the calques.

Table 2 shows the matches for each English calque in both corpora. The specific combination of words that constitutes several of the English calques may appear naturally in Norwegian. Therefore, there are many occurrences of, for instance, *for* $n\mathring{a}$ and $st\mathring{a}$ ut in the corpora, that do not constitute calques and are hence not relevant to the study. This is illustrated in (2).

- (2) a. Du kom i rette øyeblikk, for nå skal vi alle ha pause You came in right moment, for now shall we all have break 'You came just in time, because we were just about to take a break.'
 - b. Utstillingen står ut oktober
 Exhibition-DEF stands out October
 'The exhibition runs through October.'

In (2a), for is a conjunction, and $n\mathring{a}$ a topicalised adverbial. In (2b), ut is the head of a prepositional phrase, not a verb particle. Hence, these matches are not English calques.

To avoid examining every match of the specific strings of words, the maximum number of hits was limited to 200, and the selection was randomised. Hits marked

with an asterisk signify that the corpora contain more than 200 matches for the specific strings of words as looked up. For instance, there are more than 200 hits for *komme opp med* in the corpora, but only 152 and 183 of the 200 concordance lines examined in the LBK and NoWaC, respectively, contain the English calque.

Table 2. Relevant corpus matches of the calques in Table 1.

No.	Calques	LBK	NoWaC
1	komme opp med	*152	*183
2	se ut for	0	*0
3	over og over igjen	0	11
4	i min mening	1	*130
5	for nå	*0	*10
6	stå ut	*3	*24
7	møte med	*1	*3
8	insistere at	1	27
9	identifisere med	1	*9
10	stå opp for seg selv	5	41
11	dette er hvorfor	0	29
12	hva + infinitive	1	19

As Table 2 indicates, *komme opp med* seems to be established in Norwegian, as over three-quarters of the hits contain the English calque. Furthermore, there are no hits for *se ut for* in the sense of 'look out for'. Both these findings are as expected. Regarding the rest, the two corpora show somewhat different results. The calques have either zero hits or a solitary hit in LBK, save for *stå ut* and *stå opp for seg selv* which have three and five hits, respectively. NoWaC generally has more hits for each calque. Notably, *stå ut*, *insistere at*, *stå opp for seg selv*, *dette er hvorfor* and *hva* + *infinitive* have between 19 and 41 hits. Last but not least, *i min mening* has 130 hits – a much higher number than the other calques. This is partly because the specific string of words that constitutes the calque does not normally occur in other meanings (as opposed to e.g. *stå ut*); hence, most of the hits will be calques. However, the same principle applies, for example, to *insistere at* and *stå opp for seg selv* – which have fewer hits – indicating that *i min mening* may be catching on in Norwegian.

NoWaC has more matches partly because this corpus is seven times larger than

LBK. Additionally, LBK consists of text written in the 1980s and 1990s, when the influence of English may not have been as pervasive as today. Furthermore, NoWaC may reflect language use from a different, more informal source. Whereas LBK is based largely on published, and hence proofread, material, NoWaC was derived from a large number of unpublished texts, such as texts from discussion forums. NoWaC may therefore be said to represent actual language use more accurately. Whereas the LBK results support our assumption that these calques have not yet penetrated general language use, the NoWaC results indicate that some of the calques are, in fact, on the rise and potentially spreading within certain parts of the Norwegian speech community.¹¹

3.2 Judgement test design and participants

Acceptability judgements are an important source of linguistic data. ¹² The method is intended to reveal (im)possible linguistic structures in a language by gathering native speakers' intuitions of their well-formedness (Schütze & Sprouse, 2013:28). Such data is useful when studying features or constructions that are infrequent in linguistic production (Schütze, 1996:2). In our case, testing the acceptability of English calques in Norwegian can shed light on the distribution of emerging phenomena as well as reveal covert influences of English. Both are difficult to illuminate by investigating only production data.

The judgement data in this study was gathered from 83 pupils in four high school classes and from 26 adults and seniors in two distinct control groups, making the total number of participants 109 (the control groups are discussed in Section 3.2.1). The pupils' median age was 18 years (mean age 17.8 ± 0.8), which means that they have received at least 10 years of formal English training at school. They are therefore evaluated as unbalanced yet functionally bilingual. In line with our hypothesis that increased calquing is caused by increased English proficiency, we expected that the calques would be accepted at a higher rate among the most English proficient pupils and at a lower rate among the least proficient ones. To investigate this, the pupils were divided into three groups based on an English proficiency test,

taken after the judgement test. The judgement results were then compared between the groups and with the pupil average.

The judgement test consisted of 100 sentences in total, 12 of which were relevant to the present study.¹³ The rest were a collection of filler sentences meant to camouflage the relevant test sentences. These were either grammatical or ungrammatical, and a few were neutral. Example sentences from the judgement test are given in Appendix A.

The sentences were recorded in the local dialect of the specific region and presented orally to the school classes. The participants were asked to evaluate the sentences on the basis of what they believed sounded like a natural sentence in their dialect. The sentences were rated on a scale from 1 to 4, where 4 represented an acceptable sentence and 1 an impossible, unacceptable sentence. Scores of 3 and 2 counted as milder versions of accepted and unaccepted, respectively. The scale had no neutral alternative, because it was assumed that the participants would have an immediate positive or negative intuition about a sentence. Finally, the participants were assured that the judgement test had no right or wrong answers and were asked to trust their instinctive response.

Although the purpose of testing acceptability judgements was to investigate how the participants evaluated anglicised Norwegian, it is fruitful to compare judgement data with data obtained by other methods. This is because there may be a discrepancy between intuitions and rating, on the one hand, and intuitions and actual language use, on the other. To investigate the relationship between intuition and actual language use, the English versions of the 12 calques given in the judgement test also appeared in an English-to-Norwegian translation test. The English constructions were included in full English sentences, and the test was camouflaged as part of the English proficiency test. Examples from the translation test are shown in Appendix B. Besides the translation test, the English proficiency test consisted of 45 exercises distributed across four sections: two grammar tests, one vocabulary test and one reading comprehension test.

3.2.1 Control groups

As mentioned, two control groups were included in the study: one group of 16 seniors (mean age 74.8 ± 5.8) and one group of 10 adults (mean age 54.9 ± 5.8). Both groups were recruited from the same region as the pupils – the seniors through two senior associations and the adults through snowball sampling 40–50 year olds who use English regularly at work or in their daily lives. The seniors were considered relatively monolingual, and were recruited in order to investigate the effect of minimal English proficiency on the judgements. With the ubiquitous presence of English in Norwegian society, most Norwegians have at least some knowledge of English, and their L1 may also become influenced by anglicised Norwegian. However, in contrast to the pupils, the seniors had received little English teaching in school and have not been heavily exposed to English in their childhood and adolescence. Hence, it is fair to assume that their English proficiency level was the lowest among the groups in the study, and they will be considered minimally bilingual. The adults were considered functionally bilingual in a similar fashion to the pupils, and were included in order to investigate the effect of English proficiency, combined with higher age, on the judgements.

Whereas the senior participants participated in only the judgement test, the adults took part in both the judgement and translation tests. However, the control groups did not participate in the English proficiency test. Instead, their proficiency levels were based on self-reporting from a background questionnaire, where they rated their English proficiency level on a scale from 1 (very poor) to 6 (fluent). The adults' mean proficiency score was 4.3 (the median was 4), which corresponds to 'good'. The seniors' mean and median score on the proficiency scale was 2.5, which corresponds to a proficiency level between 'poor' and 'medium'. (For comparison, the pupils' mean score was 4.6 [the median was 5], which corresponds to 'very good'.) Although one should be cautious about trusting such self-reports – especially since the alternatives were not described in detail – the reports were nevertheless consistent with our assumptions: the pupils reported the highest English proficiency level and the seniors the lowest. While this does not provide accurate

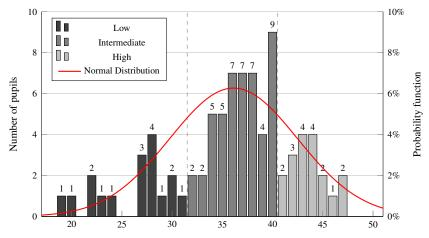


Figure 1. English test scores and proficiency group limits.

data regarding the groups' proficiency levels, it does shed light on the relative difference of the perceived level of English proficiency in each group.

4. RESULTS

4.1 English test

For each of the 45 exercises in the proficiency test, correct answers were given one point. An additional point was awarded in the four cases where fewer than 50% of the 83 pupils answered correctly, making the highest possible test score 49. The mean score was 36.12 points, with a standard deviation of 6.36. The median was 37.

The pupils were sorted into three groups based on the test scores. The group limits were chosen at approximately equidistant points from the mean value, such that the limits did not divide a cluster of scores in two. The pupils were sorted into a low proficiency group (LP, \leq 31 points), an intermediate group (IP, > 31 points and \leq 40 points) and a high proficiency group (HP, > 40 points). Figure 1 shows the distribution of the results and the chosen scores separating the groups. The IP group was the largest, with 48 pupils. The LP and HP groups were of roughly equal size, containing 17 and 18 pupils, respectively.

4.2 Judgement results

To account for the possibility that some participants were prone to accepting or rejecting at an excessively high rate, 12 filler sentences – 6 normal and 6 ungrammatical – were used as controls. The participants were expected to accept the normal sentences and reject the ungrammatical ones, and deviations were regarded as 'errors'. Participants who had more than one error were removed from the study, thereby allowing for an accidental mistake. Removing all participants who deviated from the correct series of answers would have excluded too many participants, as Table 3 demonstrates.

Table 3. Number and percentage of participants remaining after control test.

Group	Total no.	≤ 2 errors	≤ 1 errors	0 errors
LP	17	16 / 94%	15 / 88%	7 / 41%
IP	48	45 / 94%	39 / 81%	31 / 65%
HP	18	18 / 100%	15 / 83%	9 / 50%
Adults	10	10 / 100%	10 / 100%	9 / 90%
Seniors	16	16 / 100%	15 / 94%	10 / 63%

Figure 2 shows the average accept rate for the proficiency and control groups for all calques in total. Part (a) includes all the initial participants, whereas part (b) excludes participants with more than one error in judging the control sentences (bold column in Table 3). This figure shows that the general trend is similar, with the control groups differing distinctly from the pupils (discussed in more detail in Section 5.2). The most obvious change is that the accept rate for the HP group became the lowest among the pupils. The total number of participants in the analysis then became 94 (69 pupils and 25 control participants).

Figure 3 shows the number of accepted calques versus the English test score. The graph indicates a negative correlation (r=-0.36) between the English test score and the number of calques accepted, contrary to expectations. Furthermore, the figure shows that although there was a certain scatter within each group, there were no groups of outliers pulling the LP and HP groups in their respective directions.

Proceeding with the remaining $n_p = 69$ pupils, and the 10 adults and 15 seniors,

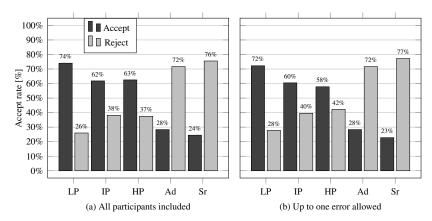


Figure 2. Percentage distribution of accept and reject across all groups for the calques combined.

a statistical analysis was conducted. In the judgement test, scores of 1 and 2 indicated rejecting a sentence, whereas scores of 3 and 4 indicated accepting it. For each calque, the answer can thus be rated as 'accept' or 'reject', which translates to 'success' or 'failure' in a binomial trial. The pupils were used to provide an estimate p_a for the probability of a randomly selected individual accepting a given calque. This was obtained by dividing the number of accepts by the total number of pupils, resulting in a binomial distribution: $bin(n_p, p_a)$. This can be approximated to a normal distribution, $\mathcal{N}(p_a, p_a(1-p_a)/n_p)$, given that the inequality $n_p \cdot min(p_a, 1-p_a) \ge 5$ holds, which was the case for all calques. This is a standard technique for making the necessary calculations somewhat easier and to avoid the discrete nature of the binomial distribution.

The null hypothesis was that there would be no difference between the five groups in accepting or rejecting the calques. The main hypothesis was then that the groups would behave differently compared with the pupil group average when judging a calque. Based on our assumption that heightened calquing can be connected to increased English proficiency, we expected that the bilingual pupils would have a higher accept rate than the minimally bilingual seniors. Further, our initial expectation was that the HP group would have the highest accept rate among the pupils and the LP group the lowest. We had no prediction for the bilingual adults, as they were included in order to investigate the the effect of English proficiency together with

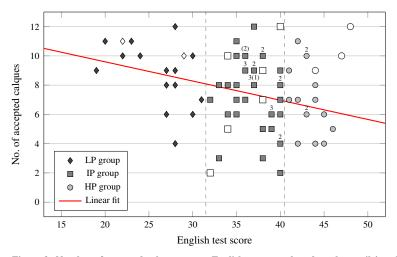


Figure 3. Number of accepted calques versus English test score based on the pupils' replies, where a number above the marker indicates multiple participants. White markers and numbers in parenthesis indicate participants excluded from the analysis.

age.

To test the hypothesis that the groups accepted or rejected the calques at different rates, a two-tailed t-test was performed for all 12 calques listed in Table 1. Each t-test had n_G-1 degrees of freedom, where n_G was the number of informants in each group. It was assumed that the informants answered independently of each other. The t-distribution was obtained by the approximation from the binomial accept/reject data as described above, with estimated mean values and variances based on the 69 pupils. Each test then checked whether each subgroup behaved differently than the total pupil average, and a p-value of 0.05 was chosen to signify statistical significance. The pupil average was extended to a 95% prediction interval (see Figure 4), where any value outside this interval constitutes statistical significance.

Table 4 shows the accept rates of the different groups for each calque. The number and percent of accept are given, along with calculated p-values. The symbols \uparrow and \downarrow indicate that the accept rates are significantly high or low, respectively.

The established English calque *komme opp med* was accepted by the majority in all groups. Equally, the undocumented calque *se ut for* was rejected by most of the participants, except for those in the LP group. Furthermore, the pupil groups

Table 4. Accept rates from the acceptability judgement test. Statistically significant results (p-value ≤ 0.05) are marked in bold.

Construction	LP group	IP group	HP group	Adults	Seniors
	%/ #/ p	%/ #/ p	%/ #/ p	%/ #/ p	%/ #/ p*
komme opp med	87/ 13/ 0.69	87/34/ 0.46	67/ 10/ 0.13	80/ 8/ 0.83	73/11/ 0.36
se ut for	53/ 8/0.10	26/ 10/ 0.41	27/ 4/0.67	0/ 0/ 0.06	7/ 1/ 0.06
over og over igjen	73/ 11/ 0.05 ↑	44/ 17/ 0.87	20/ 3/0.07	20/ 2/ 0.15	7/ 1/ 0.01 ↓
i min mening	93/ 14/ 0.02 ↑	51/20/ 0.40	40/ 6/0.18	0/ 0/ 0.01↓	13/ 2/ < 0.01 ↓
for nå	67/ 10/ 1.00	59/ 23/ 0.32	87/ 13/ 0.12	50/ 5/ 0.29	7/ 1/ <0.01 ↓
stå ut	73/ 11/ 0.76	64/ 25/ 0.46	80/ 12/ 0.40	0/ 0/ < 0.01 ↓	0/ 0/ < 0.01 ↓
møte med	80/ 12/ 0.91	79/31/ 0.79	87/ 13/ 0.60	30/ 3/ <0.01 ↓	27/ 4/ <0.01 ↓
insistere at	93/ 14/ 0.25	79/31/ 0.79	73/ 11/ 0.45	40/ 4/ 0.01 ↓	60/ 9/ 0.06
identifisere med	67/ 10/ 0.33	51/20/ 0.77	47/ 7/0.60	0/ 0/ 0.01↓	27/ 4/ 0.06
stå opp for seg selv	87/ 13/ 0.38	95/37/ 0.61	93/ 14/ 0.93	80/ 8/ 0.16	13/ 2/ <0.01 ↓
dette er hvorfor	87/ 13/ 0.38	77/ 30/ 0.99	67/ 10/ 0.37	40/ 4/ 0.02 ↓	40/ 6/ 0.01 ↓
hva + infinitive	7/ 1/ 0.66	13/ 5/ 0.58	7/ 1/0.66	0/ 0/ 0.32	0/ 0/ 0.22

^{*} p-values marked as < 0.01 are very small and typically of the order 10^{-5} to 10^{-8} .

Table 5. Calculated *p*-values* from *t*-test comparing the five groups.

	LP group	IP group	HP group	Adults	Seniors
LP group	1.00	0.05↑	0.04↑	<0.01↑	<0.01↑
IP group		1.00	0.64	<0.01↑	<0.01↑
HP group			1.00	<0.01↑	<0.01↑
Adults				1.00	0.42
Seniors					1.00

^{*}Values shown as < 0.01 were of the order of 10^{-4} to 10^{-8} .

accepted, by more than 50%, six of the 10 remaining calques (for nå, stå ut, møte med, insistere at, stå opp for seg selv and dette er hvorfor) and rejected only hva + infinitive. The majority of the adults accepted only stå opp for seg selv and for nå, whereas the majority of the seniors accepted only insistere at. The accept rates were significantly low in seven of the 10 calques in the senior group and in six of the 10 calques in the adult group.

A comparison of the pupil groups revealed obvious group differences in several of the individual calques; the calques were mostly accepted, and the judgements were by and large evenly distributed between accept and reject across all groups (e.g. stå opp for seg selv, møte med and stå ut). However, the LP group's accept rate was higher than the pupil average in six individual calques – of which over og over igjen and i min mening were statistically significant (as shown in Figure 4).

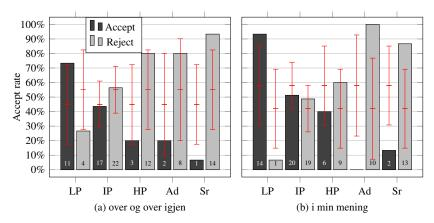


Figure 4. Percentage distribution of accept and reject across all groups in two selected calques. The number at the bottom of each bar denotes the total number of accepts and rejects per group; the red lines indicate the prediction interval (*p*-value 0.05) based on the pupil group average.

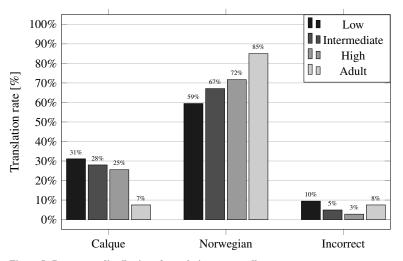
To check for a more general trend rather than for individual calques, two-tailed t-tests comparing the groups with each other were carried out using the average accept rate for each informant. Table 5 shows the t-test results for each group compared with every other group. For instance, if the IP group (row 2) is compared with the adult group (column 4), the p-value is approximately 10^{-5} , and the arrow \uparrow indicates that the IP group had a significantly higher accept rate. The table is symmetric. Further, the table shows that the adult and senior groups' average accept rates were unequivocally lower than those of the pupil groups, but that there is no significant disparity between the two control groups. Further, the LP group stood out by having a significantly higher accept rate compared with both the IP and HP group.

4.3 Translation results

The translations were sorted into three categories. If the English construction was translated word by word into Norwegian, this was categorised as a 'calque' (C). If the English construction was paraphrased or translated into a Norwegian parallel expression, this was categorised as 'Norwegian' (N). Finally, if the sentence was either not translated or misunderstood, and hence translated into something that changed its meaning, it was classed as 'incorrect' (I) (see examples in Appendix B). These

three outcomes resulted in a trinomial distribution. However, in undertaking the same analysis, it is possible to lump two alternatives together to form a binomial distribution when performing the analysis.¹⁵ For instance, 'calqued' and 'not calqued' are the two outcomes, meaning that 'not calqued' is a combination of 'Norwegian' and 'incorrect'.

Figure 5 shows the average translation results of the different groups for the 12 English constructions. Recall that the seniors did not participate in this test. The participants who were excluded on the basis of the control test were also excluded from the translation results. The translation rates for each construction are given in Appendix D.



 $\label{prop:continuous} \textbf{Figure 5. Percentage distribution of translations across all groups.}$

As shown in Figure 5, the translation results support the group division made on the basis of the English test; the LP group had the highest percentage of incorrect translations, whereas the HP group had the lowest. The adults ended up between the LP and IP groups, which may indicate that their level of English proficiency was on par with the pupils'. The results further show that the majority of the translations across all groups were made to what is defined as 'Norwegian' and hence that the groups behaved more uniformly in the translation test than in the judgement test.

To quantify the trend, *t*-tests comparing the groups with each other were carried out using the average translation rate for each informant. Table 6 shows the *t*-test

Calqued Norwegian Incorrect LP IP HP Ad LP HP Ad LP ΙP HP Ad LP 1.00 0.47 0.25 <0.01↑ 0.10 0.02↓ <0.01↓ 0.03↑ 0.01↑ 0.57 ΙP 1.00 0.52 <0.01↑ 1.00 0.29 <0.01↓ 1.00 0.23 0.27 HP 1.00 <0.01↑ 1.00 0.01↓ 1.00 0.09 Ad 1.00 1.00 1.00

Table 6. Calculated *p*-values* from *t*-test comparing the four groups.

results for each group compared with every other group.

The adult group had a significantly lower rate of calqued translations compared with all pupil groups, while simultaneously having a significantly higher rate of Norwegian translations. These findings are in accordance with the judgement test, where the adults' average accept rate was significantly lower compared with the pupils'. Among the pupil groups, the LP group stood out by having a significantly low rate of Norwegian translations compared with the HP group. In addition, the LP group had a significantly high rate of incorrect translations compared with both the IP and HP groups. Whereas Figure 5 shows that the LP group had the highest rate of calqued translations and the HP group the lowest, Table 6 shows no statistically significant disparities. This indicates that there was a difference between perception and production data in this study.

4.4 Main findings

Summarising the findings, we detected considerable differences in the judgement test between the pupils and the control groups. For the pupil groups, the average accept rates for all calques were 72%, 60% and 58% in the LP, IP and HP groups, respectively; the corresponding accept rates were 28% for the adults and 23% for the seniors. As shown, the disparities between the pupils and the control groups were statistically significant (discussed in Section 5.2). Furthermore, there were internal differences between the pupil groups; the LP group stood out by accepting the calques at a significantly high rate compared with the IP and HP groups (discussed in Section 5.3). This was contrary to our expectations.

^{*}Values shown as < 0.01 were of the order of 10^{-3} to 10^{-5} .

In addition, there were differences between the pupils and the adults in the translation test, although these were not as striking as in the judgement test (discussed in Section 5.4). The English constructions were mostly translated into Norwegian across all groups. The observed pattern between the pupil groups was replicated in the translation test, although to a lesser extent.

5. DISCUSSION

5.1 Point of departure

The main assumption of this study is that growing English skills among Norwegians are leading to increased calquing from English. This was distilled into two predictions: (1) that the chosen calques would be accepted at a higher rate among the functionally bilingual pupils than the minimally bilingual seniors, and (2) that the accept rate would be higher among the most English proficient pupils, and lowest among the least proficient ones. Recall that we had no predictions about the bilingual adult group since we did not know whether their judgements would be determined mainly by English proficiency level or by age. Further, we had no predictions about the translation test, as this was included to compare judgements against linguistic production.

Before discussing how well the predictions fared, we will briefly comment on the judgements regarding the established calque *komme opp med* and the undocumented calque *se ut for*, which were included in order to establish a basis for comparison when evaluating the 10 presumably nonestablished and potentially emerging calques. As shown in Table 4, the majority of the participants accepted the established calque and rejected the undocumented calque. The results therefore confirm what is suggested by the corpus findings in Table 2 – that *komme opp med* is established in Norwegian, whereas *se ut for* is not. Furthermore, the results suggest that the acceptability judgements reflect existing Norwegian language practice. The acceptance of *komme opp med* by the seniors (as well as the adults) indicates that the expression is familiar to Norwegians in general, regardless of their English skills.

Conversely, *se ut for*, which is not observed in Norwegian, was rejected by the majority of the participants. Whether the judgements can be said to reflect existing language practice with respect to the remaining calques is considered in Section 5.4. First, we address the differences between the pupils and the control groups and the differences between the pupil groups.

5.2 Pupils versus control groups

The majority of the seniors and the adults clearly rejected most of the calques, whereas most of the pupils accepted them. Compared with the pupil groups, the seniors' and adults' accept rates were significantly low (see Table 5). This was also true for several individual calques (see Table 4). Hence, the results confirm the prediction about the seniors versus the pupils. This suggests that the null hypothesis, stating that there would be no discrepancies between the age groups, can be rejected.

Seniors were included in the study to control for the effect of minimal English proficiency in the judgement test. The fact that the pupils and the seniors were born 60 years apart naturally yields several differences in their respective linguistic repertoires. Whereas the pupils have acquired English from a young age, both in school and through heavy extracurricular exposure, the seniors grew up when English was far less ubiquitous in Norwegian society than it is today. For that reason, the disparities between the pupils' and seniors' accept rates are likely due to the pupils' higher level of English proficiency as well as to their more intense daily exposure to English.

The pupils are believed to have the English constructions (which the calques are modelled on) stored in their linguistic repertoires. Matras (2009) suggests that such constructions are harder to keep track of and 'choose correctly' in communication than lexical word forms. This difficulty presumably applies in reverse when it comes to the detection of 'foreign' constructions in the native language. The pupils' familiarity with the constructions could increase the likelihood that the constructions will be accepted when applied to native Norwegian word forms. This suggests that the pupils were more likely to associate the English calques with and accept them within

a 'Norwegian context'.

Furthermore, although it is true that the seniors' L1 may have been influenced by English throughout their lifetimes, it is unreasonable to assume that their English skills will ever reach the level of the pupils, unless acquiring English is consciously pursued (even then, they may still lag behind). Hence, the various English borrowings that have been taken up by the seniors have probably entered their language by spreading in Norwegian. This may explain why most of the seniors accepted the established calque *komme opp med*.

Although the adult group did not take the English proficiency test, we can assume that their average proficiency level lay closer to that of the pupils than the seniors, as they were recruited from groups of people who use English regularly. If accepting a calque is largely determined by English proficiency, we should therefore expect the adults to behave more like the pupils than like the seniors. This is not what the test shows. Instead, the adults' judgements resembled those of the seniors. What distinguished the adults from the pupils is presumably, as with the seniors, the amount of early and informal experience they have had with English. Although one should be cautious about drawing conclusions based on a fairly small sample, we will offer a brief explanation for why this factor may be decisive.

According to the declarative/procedural model proposed by Ullman (2001a,b), ¹⁶ L1 acquisition relies on two distinct memory systems. Word forms (the lexicon) are memorised and processed in declarative memory (as explicit knowledge). In contrast, aspects of grammar (rules that underlie the composition of words into compounds, phrases and sentences) are stored and processed in procedural memory (as implicit knowledge) (Ullman 2001b:106–107;Ullman 2001a:37). L2 acquisition is characterised by the dominance of declarative knowledge. However, this is dependent on the age of exposure to the L2 and the amount of language practice in it. Ullman (2001b:108) claimed that early L2 learners are able to rely more on procedural memory than late L2 learners. If this is true of the pupils, it means they have been able to analyse and store the English constructions as implicit knowledge in the same manner in which they have stored constructions in their L1. The adults, on

the other hand, may have stored the constructions in the same way in which they memorise and process word forms, that is, as unanalysed chunks that can be more consciously recalled. This suggests that the pupils have stronger, more abstract mental representations of the English constructions than do the adults. If constructions are, indeed, more challenging to separate than word forms, the effect is probably even stronger among constructions that have similar mental representations. Hence, if the pupils have stored the English constructions separately from their lexical expressions, this may explain why they were more inclined to accept the constructions in Norwegian wording.

Lastly, as indicated in the corpus study in Section 3.1, some of the calques may be in an emerging phase in Norwegian – suggesting that the participants may also have been influenced by anglicised Norwegian. This may have affected the pupils more strongly than the adults, as such innovations are more likely to arise and diffuse among young, English proficient Norwegians, who are also less likely to notice that the innovations contain English constructions. This is discussed in Section 5.4.

5.3 Pupil groups

We predicted that the calques would be accepted at a higher rate among the most proficient pupils and at a lower rate among the least proficient ones. This proved to be mistaken, as can be seen in Figure 3. The judgement results show an opposite pattern. A similar pattern was observed in the translation test, but to a lesser extent. As noted, the LP group stood out by having a significantly high accept rate compared with the IP and HP groups. At the same time, they were the only group to accept the undocumented calque *se ut for* by more than 50%. The LP group also recorded the highest number of calqued translations as well as a significantly low number of Norwegian translations. Conversely, the HP group had the lowest accept rate among the pupil groups, although no significant difference between the HP and IP groups was found. Hence, the hypothesis that the HP group would be most inclined to accept the calques is rejected. However, this does not necessarily mean that the prediction fails to apply at a more general level; it only means that expecting such a pattern

to emerge among young peers was naive, as the differences in English proficiency among the pupils were smaller than those between the different age groups.

It is plausible to assume that although there were differences between how well the pupils knew English, they have been evenly exposed to the language on a regular basis. Based on this assumption, the null hypothesis is reasonable. However, the pupil groups did not respond equally to the calques; they differed in a manner opposite to what was expected. This requires an explanation.

Although this study did not test for it explicitly, the results from the English test may be indicative of METALINGUISTIC AWARENESS, that is, the ability to reflect on the rules and characteristics of a language (Jessner, 2008:276). Half of the English proficiency test consisted of grammar exercises, for which high scores may indicate conscious knowledge about the English language system. The procedural/declarative distinction may also be relevant for the pupils' 'handling' of their L2, as high metalinguistic awareness increases a person's conscious or explicit knowledge of a language. Studies have suggested that high degrees of such knowledge strengthen the ability to distinguish between features connected to the various subsets in the linguistic repertoire (known as THE L2 STATUS FACTOR, see e.g. Falk et al. (2014); Bardel & Falk (2012)). Hence, the pupils with a low score on the proficiency test were more likely to have low metalinguistic awareness as well. It is possible that low metalinguistic awareness may impair the ability to retain the demarcation line between Norwegian and English constructions – a task that is intuitively difficult since constructions are harder to identify than word forms. Low metalinguisic awareness may therefore explain why the LP group was most inclined to regard a calque as acceptable and to choose calques in the translation test. An alternative, but not mutually exclusive, explanation may be that the LP group members resorted to word-for-word translations of constructions they did not fully understand.

Conversely, high metalinguistic awareness may strengthen the ability to retain the demarcation lines – as reflected in the HP group's judgements, as well as in their relatively low rate of calqued translations. Hence, whereas spontaneously copying a construction from English requires having acquired the specific construction, being able to evaluate whether the construction is appropriate might depend on the degree of metalinguistic awareness.

Finally, interpreting high accept rates as a 'deficit' in the ability to keep track of one's linguistic repertoire is not necessarily the only solution, as this does not take into account the effect attitudes towards borrowing may have had on the results. It should not be ruled out that participants who accepted the calques were more willing to engage in a freer and more exploratory use of their linguistic repertoire – a point that may be applied to the pupils as a whole.

5.4 Perception versus production

If in fact some of the calques are in an emerging phase in Norwegian, this may help to explain the differences between the adults and the pupils, since such innovations are more likely to arise and diffuse among young, English proficient Norwegians. To investigate the extent to which the calques were entrenched among the pupils, we examined their translation results. These may help us determine whether the judgement results are indicative of existing Norwegian language practice for the calques in general.

Although most of the calques were deemed acceptable by the majority of the pupils, their English versions were mainly not calqued in translation. (For the adults, calquing was even less frequent, see Figure 5 and Table 6). Regarding *komme opp med, for nå* and *stå opp for seg selv*, the judgements were generally in accordance with the translation results, as their English counterparts were mostly translated into calques (cf. Table 4 and Appendix D). A common feature of these calques is that they lack clearly equivalent Norwegian expressions. This may indicate that it is easier for billingual speakers to calque in translation when a native Norwegian expression is hard to find. Such linguistic 'gaps' also make it easier for borrowed words or constructions to gain traction in a language. The judgement and translation results also align for *se ut for* and *hva* + *infinitive*, which were mostly rejected in the judgement test and mostly translated into Norwegian in the translation test.

For the remaining seven constructions, however, there is a discrepancy between

how they were treated in the two tests: they were mostly accepted by the pupils (except for some internal differences) and mostly translated into Norwegian. Hence, judging a calque as acceptable does not necessarily mean that the calque is well enough entrenched to become calqued in translation. This means that although the judgements may reflect existing Norwegian language practice for certain calques, this is not automatically true for the calques in general.

A possible explanation for the discrepancies between the judgements and translations is that certain accept rates are artificially high. Most of the calques are structurally similar to other Norwegian constructions. For instance, many Norwegian verbs take complement clauses, and several phrasal or prepositional verbs contain the preposition *med* 'with'. Hence, both *insistere at* and *møte med* resemble native Norwegian constructions. Similarly, the only feature distinguishing the calques *over og over igjen*, *i min mening* and *se ut for* from their native Norwegian versions is the presence of the prepositions 'over', 'i' and 'ut', as shown in Table 1. This may affect how the English calques were perceived in the judgement test. Conversely, *hva* + *infinitive* may have been rejected because this calque introduces a new structure in Norwegian, as Norwegian wh-clauses normally contain a finite verb together with a subject.

An alternative, but not mutually exclusive, explanation is that the rates of calquing in translation are artificially low. Unlike the judgement test, the proficiency test was written and had correct answers. Because they knew their English skills were being tested, the pupils may have wanted to translate the English sentences into 'proper' Norwegian and thus consciously avoided calquing. There may therefore be a discrepancy between the pupils' translations and how they would normally express these meanings in informal situations.

In summary, the study shows that the threshold for accepting a calque is lower than the threshold for actively producing the same calque. Further, the threshold for accepting calques was clearly much higher among the adults and the seniors than for the pupils. Despite a small sample size, there were evident disparities between the age groups, for which we have offered possible explanations. Lastly, we cannot

disregard the fact that some among the calques are in an emerging phase in Norwegian and that the pupils' overall inclination to accept them is therefore due to the influence of anglicised Norwegian. Nevertheless, the tendency to avoid calquing in translation suggests that the majority of the calques are not, at present, commonplace in the language.

6. SUMMARY AND CONCLUSION

The main objective of this study was to investigate how a selection of recent English calques were evaluated by groups of Norwegians with varying levels of English proficiency. The results show a clear difference between functionally bilingual pupils and minimally bilingual seniors, suggesting that the level of English proficiency is decisive for whether calques are perceived as possible in Norwegian. However, since the judgements of the bilingual adults resembled those of the seniors, we suggest that the amount of early and informal experience with English is also critical. Although more research is necessary before strong conclusions can be made, we stand by our initial assumption that increased calquing from English is connected to growing English skills among Norwegians.

The results of the pupil groups showed a pattern opposite to what was predicted based on English proficiency alone. A possible explanation for this lies in differences in degrees of metalinguistic awareness. Since tasks such as acceptability judgements depend on preferences related to linguistic purism, future studies should test for both metalinguistic awareness and attitudes towards borrowing – in addition to when and in what manner the language has been acquired (i.e. mainly formally or informally).

It may be difficult to make firm conclusions about the degree to which the level of English proficiency alone affected the judgement results. However, when a calque is first introduced in Norwegian, knowledge of English is decisive, as a precondition for applying a specific construction onto Norwegian word forms is having acquired it. Further, the likelihood of a linguistic innovation's success is dependent on the construction being understood and accepted by the interlocutors. In other words,

the more people who know English, the greater the likelihood that a linguistic innovation of English will gain acceptance and diffuse in Norwegian. The academic perspectives on language contact are manifold. Our findings contribute to an understanding of how and why English constructions are finding their way into Norwegian in the first place, and they shed light on a largely unexplored area of contemporary English influence on a European language.

ACKNOWLEDGEMENTS

We are greatly indebted to the three anonymous NJL reviewers and to the journal editor Marit Julien for their careful reading of our manuscript and for their many insightful comments and suggestions. We also want to thank Kristin Melum Eide, Ivar Berg and Brit Kirsten Mæhlum for valuable input and illuminating discussions.

APPENDIX

A. Examples from acceptability judgement test

Examples of (1) test sentences, (2) grammatical fillers, (3) ungrammatical fillers and (4) neutral fillers.

- (1) a. Jeg hørte på den samme sangen over og over igjen
 I listened on the-DEM same song-DEF over and over again

 'I listened to the same song over and over again'
 - b. Dette er hvorfor man bør ta tran This is why one should take codliver oil

'This is why one should take codliver oil'

- (2) a. Jeg har aldri møtt noen som henne tidligere I have never met anyone like her before
 - 'I have never met anyone like her before'
 - b. De ideene sjefen min ga meg var svært verdifulle
 The ideas boss-def my-poss gave me, were very valuable
 'The ideas my boss gave me, were very valuable'
- (3) a. Det ble dessverre oppstått en brann her i går It was unfortunately arisen a fire here yesterday 'Unfortunately, there was a fire here yesterday' (Passive voice of agentless verb)
 - b. Vi så vakta låste porten We saw guard-def locked gate-def 'We saw the guard locked the gate' (Finite verb inside a small clause)
- (4) a. Jeg har nulltoleranse i forhold til rasisme
 I have zero tolerance in relation to racism
 'I have no tolerance when it comes to racism'
 - b. Jon spiste ostekake på fredag i kantina med gaffel Jon ate cheesecake on Friday in cafeteria-def with fork
 'Jon ate cheesecake on Friday in the cafeteria with a fork'

B. Examples from translation test

Two examples of translations defined as 'calque' (C), 'Norwegian' (N), and 'incorrect' (I):

(1) THE TUNNEL IS CLOSED FOR NOW

Tunnelen er stengt for nå (C) Tunnel-DEF is closed for now

Tunnelen er stengt inntil videre (N) Tunnel-DEF is closed until further

Tunnelen er stengt til nå (I) Tunnel-def is closed till now

THE GIRL STOOD OUT AMONG HER FRIENDS

Jenta sto ut blant vennene sine (C) Girl-DEF stood out among friends-DEF her-Poss

Jenta skilte seg ut blant vennene sine (N) Girl-DEF separated herself out among friends-DEF her-Poss

Jenta sto blant vennene sine (I) Girl-DEF stood among friends-DEF her-poss

C. Examples from control test

Examples of (1) grammatical and (2) ungrammatical control sentences:

- (1) a. Det norske kvinnelandslaget har dårlig lagmoral The Norwegian woman national team-DEF has bad team spirit
 - 'The Norwegian women's team has a bad team spirit'
 - b. Jeg trives bedre på fjellet
 - I enjoy better at mountain-DEF than in forest-DEF
 - 'I like being in the mountains better than being in the forest'
- (2) a. Det ble snødd

Det ble snødd utrolig mye den vinteren It was snowed-pass incredibly much that winter-def

'It was snowed a lot that winter'

(Passive voice of agentless verb)

- b. Jeg ligger nøklene på bordet
 - I lay keys-def on table-def
 - 'I put the keys on the table'

(Static verb instead of motion verb)

D. Results from translation test

Table A1 shows the translation rates of the different groups for each construction.

The number and percent of translations are given along with calculated p-values.

Symbols ↑ and ↓ denote that the translation rates are significantly high or low.

Table A1. Translation rates from the translation test. Statistically significant results (p-value ≤0.05) are marked in bold.*

Construction		LP group	IP group	HP group	Adults
		%/ n/ p	%/ n/ p	%/ n/ p	%/ n/ p
	C	73/ 11/ 0.45	64/ 25/ 0.97	53/ 8/0.42	10/ 1/ <0.01 ↓
come up with	N	27/ 4/ 0.45	36/ 14/ 0.97	47/ 7/0.42	80/ 8/ <0.01 ↑
	I	0/ 0/ –	0/ 0/ -	0/ 0/ -	10/ 1/ < 0.01 ↑
	C	0/ 0/ 0.65	2/ 1/0.56	0/ 0/ 0.65	0/ 0/ 0.71
look out for	N	100/ 15/ 0.30	90/ 35/ 0.47	93/ 14/ 0.93	100/ 10/ 0.45
	I	0/ 0/ 0.35	8/ 3/0.62	7/ 1/0.89	0/ 0/ 0.45
	C	7/ 1/ 0.93	8/ 3/0.92	7/ 1/0.93	0/ 0/ 0.40
over and over again	N	93/14/0.93	92/36/0.92	93/14/0.93	100/ 10/ 0.40
	I	0/ 0/ –	0/ 0/ -	0/ 0/ -	0/ 0/ –
	C	13/ 2/ 0.60	21/ 8/0.79	20/ 3/0.91	0/ 0/ 0.16
in my opinion	N	80/ 12/ 0.78	74/ 29/ 0.72	80/ 12/ 0.78	100/ 10/ 0.10
	I	7/ 1/ 0.67	5/ 2/0.81	0/ 0/ 0.42	0/ 0/ 0.52
	C	73/ 11/ 0.15	44/ 17/ 0.22	60/ 9/0.63	10/ 1/ 0.02 ↓
for now	N	27/ 4/ 0.18	54/21/0.27	40/ 6/0.71	80/ 8/ 0.05 ↑
	I	0/ 0/ 0.65	2/ 1/0.56	0/ 0/ 0.65	10/ 1/ 0.05 ↑
	C	14/ 2/ 0.60	20/ 8/0.79	20/ 3/0.91	0/ 0/ 0.16
stand out	N	33/ 5/ 0.24	49/ 19/ 0.95	67/ 10/ 0.20	40/ 4/ 0.56
	I	53/ 8/ 0.10	31/12/0.88	13/ 2/0.15	60/ 6/ 0.09
	C	13/ 2/ 0.11	0/ 0/0.19	7/ 1/0.67	0/ 0/ 0.52
meet with	N	87/ 13/ 0.11	100/ 39/ 0.19	93/14/0.67	100/ 10/ 0.52
	I	0/ 0/ –	0/ 0/ -	0/ 0/ -	0/ 0/ –
	C	27/ 4/ 0.20	13/ 5/0.77	7/ 1/0.40	0/ 0/ 0.23
insist that	N	73/11/0.20	87/ 34/ 0.77	93/14/0.40	100/ 10/ 0.23
	I	0/ 0/ –	0/ 0/ -	0/ 0/ -	0/ 0/ –
	C	7/ 1/ 0.67	5/ 2/0.81	0/ 0/ 0.42	0/ 0/ 0.52
identify with	N	60/ 9/ 0.11	82/ 32/ 0.57	87/ 13/ 0.44	100/ 10/ 0.18
	I	33/ 5/ 0.13	13/ 5/ 0.46	13/ 2/ 0.69	0/ 0/ 0.18
	С	74/ 11/ 0.09	92/ 36/ 0.45	93/ 14/ 0.56	60/ 6/ 0.02 ↓
stand up for oneself	N	13/ 2/ 0.54	8/ 3/0.83	7/ 1/0.79	30/ 3/ 0.03 ↑
	I	13/ 2/ 0.03 ↑	0/ 0/0.29	0/ 0/0.52	10/ 1/ 0.21
	С	66/ 10/ 0.51	64/ 25/ 0.44	33/ 5/ 0.07	10/ 1/ 0.01 ↓
this is why	N	27/ 4/ 0.29	36/ 14/ 0.56	67/ 10/ 0.06	90/ 9/ 0.01 ↑
	I	7/ 1/ 0.11	0/ 0/ 0.45	0/ 0/ 0.65	0/ 0/ 0.71
	С	7/ 1/ 0.67	3/ 1/0.59	7/ 1/0.67	0/ 0/ 0.52
what + infinitive	N	93/ 14/ 0.67	97/ 38/ 0.59	93/14/0.67	100/ 10/ 0.52
	I	0/ 0/ -	0/ 0/ -	0/ 0/ -	0/ 0/ -

^{*}p-values marked as < 0.01 are very small and typically of the order 10^{-5} to 10^{-8} .

ENDNOTES

- Abbreviations: COMPL = complement clause, DEF = definite, DEM = demonstrative, DO =
 direct object, FIN = finite verb, PASS = passive voice, POSS = possessive pronoun, REL =
 relative clause.
- 2. http://www.180.no/bransje/sandqvist-oslo/1.htm; http://www.dagbladet. no/nyheter/egyptiske-forsvaret-advarer-mot-katastrofale-konsekvenser/ 63068602; https://www.aftenposten.no/meninger/debatt/i/Jev4/Dette-erhvorfor-man-bor-si-ja-til-dataspill-som-fag (read 30.03.17).
- Another important type of indirect borrowing is SEMANTIC LOANS, where the polysemy of a source language word form is copied to a word form in the borrowing language (Haspelmath, 2009:39).
- A similar view has been presented in studies on (TRANS)LANGUAGING (e.g. Canagarajah, 2011; Jørgensen, 2008; Møller & Jørgensen, 2009).
- 5. Excluding autotranslated ads on popular websites.
- 6. It should be noted that it is possible to find old examples of a selection of the constructions in use in the digitalised text base of the National library of Norway (https://www.nb. no/). However, the ratio between the traditional Norwegian versions and the presumably calqued versions is strikingly in favour of the former leading us to conclude that the constructions studied herein are, precisely, English calques.
- 7. http://ordbok.uib.no/. *Bokmål* is the most widely used of two official written standards of Norwegian.
- 8. Furthermore, the native Norwegian collocation *se ut for* is not prevalent in the local dialect of the participants (who instead prefer *se ut til* 'look out to').
- 9. Per nå 'per now' is a possible synonym, but this expression is rather formal.
- 10. https://freak.no/forum/showthread.php?t=196923 (read 01.11.17).
- 11. Due to the lack of more recent corpora that are compiled in the same manner as the LBK and NoWaC, it is difficult to determine the rate at which the calques are penetrating the language.
- 12. Potential problems with acceptability testing have been discussed, for example, by Schütze (1996); Cornips & Poletto (2005); Sollid (2005) and Featherston (2008).
- 13. We tested 10 additional constructions that will be the subject of future work.
- 14. Inclination to accept calques may also to some extent be determined by sensitivity towards the Norwegian language, as some participants may have a less clear perception about what constitutes (im)possible Norwegian constructions than others. However, this is partly controlled for by sieving the participants through the control test.

- 15. This can easily be shown by employing the binomial theorem.
- 16. See Paradis (1994, 2004) for a related model.

REFERENCES

- Amaral, Luiz & Tom Roeper. 2014. Multiple Grammars and Second Language Representation. Second Language Research 30(1). 3–36.
- Balcom, Patricia. 2003. Cross-linguistic Influence of L2 English on Middle Constructions in L1 French. In Cook (2003) 168–192.
- Bardel, Camilla & Ylva Falk. 2012. The L2 status factor and the declarative/procedural distinction. In Jennifer Cabrelli Amaro, Suzanne Flynn & Jason Rothman (eds.), *Third Language Acquisition in Adulthood*, 61–78. Philadelphia/Amsterdam: John Benjamins.
- Canagarajah, Suresh. 2011. Translanguaging in the classroom: Emerging issues for research and pedagogy. In Li Wei (ed.), *Applied Linguistics Review 2*, 1–27. Berlin/New York: De Gruyter Mouton.
- Cook, Vivian (ed.). 2003. Effects of the Second Language on the First. Clevedon: Multilingual Matters
- Cornips, Leonie & Cecilia Poletto. 2005. On standardising syntactic elicitation techniques (part 1). *Lingua* 115. 939–957.
- Curnow, Timothy Jowan. 2006. What Language Features Can Be 'Borrowed'? In Alexandra Aikhenvald & R. M. W. Dixon (eds.), Areal Diffusion and Genetic Inheritance, 412–436. Oxford: Oxford University Press.
- Falk, Ylva, Christina Lindqvist & Camilla Bardel. 2014. The role of L1 explicit metalinguistic knowledge in L3 oral production at the initial state. *Bilingualism: Language and Cognition* 18(2). 227–235.
- Featherston, Sam. 2008. Thermometer judgements as linguistic evidence. In Claudia Maria Riehl & Astrid Rothe (eds.), *Was ist linguistische Evidenz?*, Aachen: Shaker Verlag.
- Fiedler, Sabine. 2012. The influence of English on German phraseology. In Pulcini et al. (2012a) 239–260.
- Fiedler, Sabine. 2017. Phraseological borrowing from English into German: Cultural and pragmatic implications. *Journal of Pragmatics* 113. 89–102.
- Gottlieb, Henrik. 2012. Phraseology in flux. Danish Anglicisms beneath the surface. In Pulcini et al. (2012a) 169–198.
- Graedler, Anne-Line. 1998. Morphological, Semantic and Functional Aspects of English Lexical Borrowings in Norwegian: University of Oslo dissertation.

- Graedler, Anne-Line. 2002. Norwegian. In Manfred Görlach (ed.), *English in Europe*, 57–81. Oxford: Oxford University Press.
- Graedler, Anne-Line. 2004. Modern Loanwords in the Nordic Countries. Presentation of a project. *Nordic Journal of English Studies* 3(2). 5–21.
- Graedler, Anne-Line & Stig Johansson. 1997. *Anglisismeordboka. Engelske lånord i norsk.*Oslo: Universitetsforlaget.
- Grosjean, François. 2001. The bilingual's language modes. In Janet Nicol (ed.), *One mind, two languages: Bilingual language processing*, 1–22. Malden: Blackwell Publishers.
- Grosjean, François. 2008. Studying bilinguals. Oxford: Oxford University Press.
- Guevara, Emiliano Raul. 2010. NoWaC: a large web-based corpus for Norwegian. In Proceedings of the NAACL HLT 2010 Sixth Web as Corpus Workshop, Association for Computational Linguistics, 1–7.
- Haspelmath, Martin. 2009. Lexical borrowing: concepts and issues. In Martin Haspelmath & Uri Tadmor (eds.), *Loanwords in the World's Languages. A Comparative Handbook*, 35–54. Berlin: De Gruyter Mouton.
- Hellekjær, Glenn Ole. 2005. The acid test: Does upper secondary EFL instruction effectively prepare Norwegian students for the reading of English textbooks at colleges and universities?: University of Oslo dissertation.
- Hellekjær, Glenn Ole. 2007. Fremmedspråk i norsk næringsliv engelsk er ikke nok! Halden: Fremmedspråksenteret.
- Hellekjær, Glenn Ole. 2009. Academic English reading proficiency at the university level: A Norwegian case study. *Reading in a Foreign Language* 21(2). 198–222.
- Jessner, Ulrike. 2008. A DST model of multilingualism and the role of metalinguistic awareness. *The Modern Language Journal* 92(ii). 270–283.
- Johannessen, Janne Bondi, Joel Priestley, Kristin Hagen, Tor Anders Åfarli & Øystein Alexander Vangsnes. 2009. The Nordic Dialect Corpus an advanced research tool, vol. 4

 Proceedings of the 17th Nordic Conference of Computational Linguistics NODALIDA
 2009. NEALT Proceedings Series, 73–80. http://www.tekstlab.uio.no/nota/scandiasyn/index.html.
- Jørgensen, Jens Nordmann. 2008. Polylingual Languaging Around and Among Children and Adolescents. *International Journal of Multilingualism* 5(3). 161–176.
- Knudsen, Rune Lain & Ruth Vatvedt Fjeld. 2013. LBK2013: A balanced, Annotated National Corpus for Norwegian Bokmål. Proceedings of the workshop on lexical semantic resources for NLP at NODALIDA 2013, NEALT Proceedings Series 19, 12–20. http://www.hf.uio.no/iln/tjenester/kunnskap/sprak/korpus/

- skriftsprakskorpus/lbk/.
- Laufer, Batia. 2003. The Influence of L2 on L1 Collocational Knowledge and on L1 Lexical Diversity in Free Written Expression. In Cook (2003) 19–31.
- Ljosland, Ragnhild. 2007. English in Norwegian academia: A step towards diglossia? World Englishes 26(4). 395–410.
- Ljosland, Ragnhild. 2008. Lingua franca, prestisjespråk og forestilt fellesskap: Om engelsk som akademisk språk i Norge. Et kasusstudium i bred kontekst.: Norwegian University of Science and Technology dissertation.
- MacKenzie, Ian. 2012. Fair play to them: Proficiency in English and types of borrowing. In Pulcini et al. (2012a) 27–42.
- Matras, Yaron. 2009. Language Contact. Cambridge: Cambridge University Press.
- Matras, Yaron. 2010. Contact, convergence and typology. In Raymond Hickey (ed.), Hand-book of Language Contact, 66–85. Hoboken: Wiley-Blackwell.
- Matras, Yaron. 2011. Universals of structural borrowing. In Peter Siemund (ed.), *Linguistic Universals and Language Variation*, 204–233. Berlin: De Gruyter Mouton.
- Matras, Yaron & Jeanette Sakel. 2007. Investigating the mechanisms of pattern replication in language convergence. *Studies in Language* 31(4). 829–865.
- McArthur, Tom. 1996. English in the World and in Europe. In R. Hartmann (ed.), *The English Language in Europe*, 3–25. Oxford: Intellect.
- McWhorter, John. 2007. Language Interrupted: Signs of Non-Native Acquisition in Standard Language Grammars. Oxford: Oxford University Press.
- Møller, Janus Spindler & Jens Normann Jørgensen. 2009. From language to languaging: changing relations between humans and linguistic features. *Acta Linguistica Hafniensia* 41(1). 143–166.
- Myers-Scotton, Carol. 1993. Duelling Languages. Grammatical Structure in Codeswitching. Oxford: Oxford University Press.
- Paradis, Michel. 1994. Neurolinguistic aspects of implicit and explicit memory: Implications for bilingualism and SLA. In N. Ellis (ed.), *Implicit and explicit language learning*, 393–419. London: Academic Press.
- Paradis, Michel. 2004. A neurolinguistic theory of bilingualism. Amsterdam: John Benjamins.
- Phillipson, Robert. 1992. Linguistic Imperialism. Oxford: Oxford University Press.
- Preisler, Bent. 1999. Functions and Forms of English in a European EFL Country. In Tony Bex & Richard Watts (eds.), *Standard English: The Widening Debate*, 239–267. London: Routeledge.
- Pulcini, Virginia, Cristiano Furiassi & Félix Rodríguez González (eds.). 2012a. The Angli-

- cization of European Lexis. Amsterdam/Philadelphia: John Benjamins.
- Pulcini, Virginia, Cristiano Furiassi & Félix Rodríguez González. 2012b. The lexical influence of English on European Languages. From words to phraseology. In Pulcini et al. (2012a) 1–24.
- Rindal, Ulrikke & Caroline Piercy. 2013. Being 'neutral'? English pronounciation among Norwegian learners. *World Englishes* 32(2). 211–229.
- Sandøy, Helge. 2013. Linguistic globalization: Experiences from the Nordic laboratory. In Eline Zenner & Gitte Kristiansen (eds.), New Perspectives on Lexical Borrowing: Onomasiological, Methodological and Phraseological Innovations, 225–249. Boston/Berlin: De Gruyter Mouton.
- Schütze, Carson T. 1996. *The Empirical Base of Linguistics. Grammatically Jugdments and Linguistic Methodology.* Chicago: University of Chicago Press.
- Schütze, Carson T. & Jon Sprouse. 2013. Judgment data. In Robert J. Podesva & Devyani Sharma (eds.), Research Methods in Linguistics, 27–50. Cambridge: Cambridge University Press.
- Schwab, Inger L. 2006. Learning to "Walk the talk": Language socialization in MBA class-room and the production of marginality. University of Oslo MA thesis.
- Sollid, Hilde. 2005. Språkdannelse og -stabilisering i møtet mellom kvensk og norsk. Oslo: Novus Forlag.
- Sunde, Anne Mette. 2013. *Bortfall av obligatoriske* seg-refleksiver. En studie av mønsterlån fra engelsk til norsk. Norwegian University of Science and Technology. MA thesis.
- Sunde, Anne Mette. 2016. "Inspect kniven i inventoryen min." Språklig praksis i et nytt domene. *Norwegian journal of Linguistics* 34. 7–34.
- Sundqvist, Pia. 2009. Extramural English Matters. Out-of-school English and its Impact on Swedish Ninth Graders' Oral Proficiency and Vocabulary.: Karlstad University dissertation.
- Sundqvist, Pia & Peter Wikström. 2015. Out-of-school digital gameplay and in-school L2 English vocabulary outcomes. *System* 51. 65–76.
- Sylven, Liss Kerstin & Pia Sundqvist. 2012. Gaming as extramural English L2 learning and L2 proficiency among young learners. *ReCALL* 24(3). 302–321.
- The Norwegian Language Council. 2005. Norsk i hundre! Norsk som nasjonalspråk i globaliseringens tidsalder. Et forslag til strategi. Oslo: Språkrådet.
- Ullman, Michael T. 2001a. The Declarative/Procedural Model of Lexicon and Grammar. *Journal of Psycholinguistic Research* 30(1). 37–69.
- Ullman, Michael T. 2001b. The neural basis of lexicon and grammar in first and second

language: the declarative/procedural model. *Bilingualism: Language and Cognition* 4(1). 105-122.