# 1 Hygrothermal properties of compressed earthen bricks

- 2 Lei Zhang <sup>a</sup>, Liu Yang <sup>a,b,\*</sup>, Bjørn Petter Jelle <sup>c,d</sup>, Yu Wang <sup>e</sup>, Arild Gustavsen <sup>f</sup>
- 3 <sup>a</sup> College of Architecture, Xi'an University of Architecture and Technology, Shaanxi 710055, China
- 4 <sup>b</sup> State Key Laboratory of Green Building in West China, Xi'an, Shaanxi 710055, China
- 5 ° Department of Materials and Structures, SINTEF Building and Infrastructure, Trondheim, Norway
- 6 <sup>d</sup> Department of Civil and Environmental Engineering, Norwegian University of Science and Technology (NTNU), Trondheim,
- 7 Norway
- 8 \* Department of Architecture and Planning, Norwegian University of Science and Technology (NTNU), Trondheim, Norway
- 9 <sup>f</sup> Department of Architecture and Technology, Norwegian University of Science and Technology (NTNU), Trondheim, Norway
- 10 Abstract

11	The present study investigates the relationship between bulk density and hygrothermal behaviour of
12	compressed earthen bricks. The experimental results show that the thermal conductivity linearly
13	increases from 0.5228 W/(m K) to 0.9308 W/(m K) as the bulk density increases, and that the equilibrium
14	moisture content increases with increasing relative humidity. Hysteresis effects are observed. When
15	relative humidity changes, compressed earthen bricks usually reach an equilibrium in four days and it
16	means compressed earthen bricks can be used to regulate indoor relative humidity. The hysteresis values
17	of compressed earthen bricks with different bulk densities are close to each other, especially low relative
18	humidity, as the results of Brunauer-Emmett-Teller (BET) show that samples with different bulk densities
19	have similar porous structure including specific surface area (15.5008 $\sim$ 16.2091 m²/g), micropore
20	volume (0.000867 ~ 0.001221 cm <sup>3</sup> /g) and mesopore volume (0.030785 ~ 0.032239 cm <sup>3</sup> /g). Moreover,
21	the hysteresis loops in this study belong to the type H3 hysteresis loops which indicate that there are
22	some slitlike pores inside the matrix.

- 23 Keywords
- 24 Hygrothermal properties; Thermal conductivity; Hygroscopic behaviour; Porous structure; Compressed

<sup>\*</sup> Corresponding author.

E-mail address: yangliu@xauat.edu.cn (L. Yang).

### 25 earthen brick.

#### 26 Highlights:

- Thermal conductivity of compressed earthen bricks increases with increasing bulk density.
- The response of compressed earthen bricks to a relative humidity change is rather fast.
- **29** Hysteresis values of compressed earthen bricks increased with increasing relative humidity.
- Hygroscopic properties of compressed earthen bricks with different bulk densities are close to
   each other.

## 32 1. Introduction

33	The increased use of non-renewable resources and increased greenhouse gas emissions result in
34	growing environmental problems. The impact of building performance on the ecological environment
35	gradually attracts more and more public attention. In the western world, buildings account for
36	approximately a third of both all energy use and greenhouse gas emissions [1]. In China, energy
37	consumption in commercial and residential buildings has considerably increased in recent years, the
38	building energy demand will account for 35 % of the total energy consumption in 2020 [2]. The energy
39	requirement for heating, cooling and ventilation accounts for the major part of the building energy
40	consumption. Therefore, several solutions have been implemented to reduce energy consumption, e.g.
41	promotion of increased levels of thermal insulation, use of renewable energy and promotion of energy
42	efficiency [3,4]. Besides, the application of the environmental friendly building materials will be
43	important to reduce embodied emissions (i.e. emission related to building material production and
44	maintenance) [4]. Earth-based materials may be important in this respect [5,6]. They can also have
45	hygrothermal properties that can result in a more stable indoor environment [7].
46	The hygrothermal properties of building materials can influence the ability of indoor climate
47	stabilization of buildings. For example, a well-insulated building envelope can reduce the heat transfer

- 48 through the building envelope and weaken the impact of outdoor climate changes on indoor environment.
- 49 Materials with good moisture storage abilities, on the other hand, are able to absorb water vapour from

50 the air when the relative humidity increases and release water vapour when the relative humidity 51 decreases in order to maintaining a more stable indoor relative humidity [7,8]. In situations where a more 52 stable indoor relative humidity is desirable, the building envelope should have the ability of moisture 53 storage.

54 Soil and/or earthen materials have been used for construction purpose for thousands years; and 55 nowadays, approximately one half of the world's population still live in earthen buildings [7,9]. 56 Compared with some common building envelope materials, i.e. fired clay bricks and concrete, earthen 57 materials have a larger moisture capacity [10]. This can be explained from that earthen materials are 58 typical porous materials that have a moisture storage capability caused by single layer adsorption, multi-59 layer adsorption and capillary condensation [11]. More importantly, as a natural, sustainable and eco-60 friendly building material, the abundant source of earthen materials can lead to direct site-to-service 61 application, thus reducing the costs caused by acquisition, transportation and production.

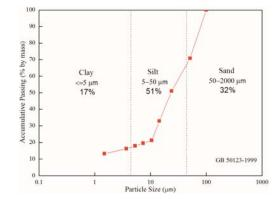
62 During the last few years, a growing interest has appeared for the hygrothermal properties of earthen 63 materials. Liuzzi et al. [9] and Cagnon et al. [12], respectively, conducted experimental studies to 64 compare the thermal conductivity values between earthen bricks from different regions; the results 65 showed that the differences of mineral composition and grading level have a huge impact on the thermal 66 conductivity values of earthen bricks. Hall et al. [13], Mansour et al. [14] and Tang et al. [15] studied the 67 effect of bulk density, water content and degree of saturation on the thermal conductivity of compressed 68 earthen bricks. Results demonstrated that there is a linear correlation between the thermal conductivity 69 and density and then the thermal conductivity significantly increases with increasing degree of saturation. 70 Taallah et al. [16], Ashour et al. [17] and Adam et al. [18] respectively added natural fibers and chemical 71 additives into earthen materials to produce stabilized earthen materials, where the results demonstrated

72	that natural fibers are able to reduce the thermal conductivity as the fibres contain a lot of pores.
73	Conversely, cementitious products formed by hydration reaction increase the thermal conductivity of
74	stabilized earthen materials. For hygroscopic behaviour of earthen bricks, Liuzzi et al. [9] and Cagnon
75	et al. [12] measured earthen bricks from different regions and results indicated that there are obvious
76	differences between them as mineral composition of earthen materials has a serious influence on the
77	adsorption and desorption ability. Ashour et al. [19,20] presented that addition of natural fibers increases
78	the equilibrium moisture content of earthen materials; however, cementitious materials, i.e. cement, lime
79	and gypsum, have the opposite effect on the equilibrium moisture content [11,20]. McGregor et al. [21]
80	indicated that the variation of density influences the pore structure and therefore affects the capillary
81	condensation which leads to the significant increase of the equilibrium moisture content. Raimondo et
82	al. [22] and Randazzo et al. [23] measured the pore size and specific surface area of earthen materials by
83	helium pycnometry and Brunauer-Emmett-Teller (BET) method and obtained the correlation between
83 84	helium pycnometry and Brunauer-Emmett-Teller (BET) method and obtained the correlation between the porous structure and hygroscopic behaviour.
84	the porous structure and hygroscopic behaviour.
84 85	the porous structure and hygroscopic behaviour. It is noteworthy that the presented studies have essentially considered the thermal properties or
84 85 86	the porous structure and hygroscopic behaviour. It is noteworthy that the presented studies have essentially considered the thermal properties or hygroscopic properties of earthen materials, and very few papers have investigated the hygrothermal
84 85 86 87	the porous structure and hygroscopic behaviour. It is noteworthy that the presented studies have essentially considered the thermal properties or hygroscopic properties of earthen materials, and very few papers have investigated the hygrothermal properties of earthen materials and, in particular, compressed earthen bricks. The objective of this study
84 85 86 87 88	the porous structure and hygroscopic behaviour. It is noteworthy that the presented studies have essentially considered the thermal properties or hygroscopic properties of earthen materials, and very few papers have investigated the hygrothermal properties of earthen materials and, in particular, compressed earthen bricks. The objective of this study is to investigate how the porous structures of compressed earthen bricks vary with change of bulk density
84 85 86 87 88 89	the porous structure and hygroscopic behaviour. It is noteworthy that the presented studies have essentially considered the thermal properties or hygroscopic properties of earthen materials, and very few papers have investigated the hygrothermal properties of earthen materials and, in particular, compressed earthen bricks. The objective of this study is to investigate how the porous structures of compressed earthen bricks vary with change of bulk density and then the effect of the porous structure on the hygrothermal properties of compressed earthen bricks.
84 85 86 87 88 89 90	the porous structure and hygroscopic behaviour. It is noteworthy that the presented studies have essentially considered the thermal properties or hygroscopic properties of earthen materials, and very few papers have investigated the hygrothermal properties of earthen materials and, in particular, compressed earthen bricks. The objective of this study is to investigate how the porous structures of compressed earthen bricks vary with change of bulk density and then the effect of the porous structure on the hygrothermal properties of compressed earthen bricks. Additionally, such studies presented that bulk density has a significant effect on thermal or hygroscopic

94 preparation of compressed earthen bricks to reach the requirements concerning hygrothermal behavior.

## 95 2. Experimental

- 96 2.1. Materials
- 97 The earthen materials used in this investigation derive from Turpan, located at 42°26' N, 89°5' W in
  98 the Xinjiang Uygur Autonomous Region, Northwest of China. The grading curves and the particle sizes
  99 of the earthen materials were investigated by grain size analysis, according to GB/T 50123-1999 [24].
  100 The composition of the earthen material is 17 % clay (less than 5 µm), 51 % silt (between 5 and 50 µm)



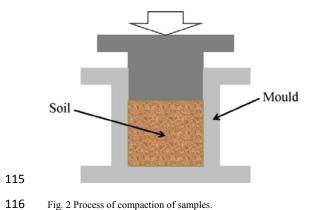
and 32 % sand (between 50 and 2000  $\mu$ m). The test results are presented in Fig. 1.

**103** Fig. 1 Grain size distribution of earthen material used.

## 104 2.2. Sample preparation

102

Before the preparation of compressed earthen samples, the earthen material was sieved to remove the oversized gravel (larger than 2 mm diameter) and organic matter. The sieved material was dried in air at a temperature of 105 °C to obtain a constant weight. To produce the compressed earthen samples at different bulk densities, the dried material put into the mould was controlled and the mass of dried material inside the mould was determined by the calculation of target bulk density times volume of mould. The classification of bulk density includes 1.5, 1.7, 1.9 and 2.1 g/cm<sup>3</sup> and the sample dimensions were  $50 \text{ mm} \times 50 \text{ mm} \times 25 \text{ mm}$ . Samples were prepared by a hydraulic press under a pressure of from 20 to 70 kN, as shown in Fig. 2. After compaction, the samples were placed in controlled laboratory conditions for 14 days to avoid cracking. The environmental temperature and relative humidity in the laboratory during the drying process were 20 °C and 60 %, respectively.



- 117 2.3. Characterization
- 118 2.3.1. Physical and chemical characterization

119 The earthen material was characterized by some basic tests including Atterberg limit and chemical 120 composition. The Atterberg limits were determined by the Liquid-plastic Tester according to JTJ051-93 121 [25] and results are shown in Table 1. The plastic index is 5.5 % which means the earthen material 122 belongs to silty clays and is suitable for production of compressed earthen bricks [26]. The chemical 123 composition of the earthen material was estimated on the basis of x-ray fluorescence and results are given 124 in Table 2. The earthen material in this study was mainly composed of silica, calcium oxide and alumina. 125 Taking into account the above results, it could be concluded that the earthen material was rich in quartz, 126 calcite and aluminum minerals.

**127** Table 1 Atterberg limits of the earthen material.

Atterberg limits		
Liquid limit	23.7 %	
Plastic limit	18.2 %	
Plasticity index	5.5 %	

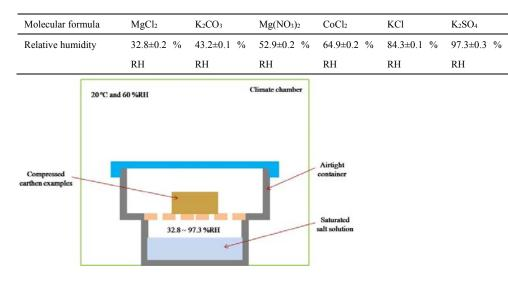
**128** Table 2 Chemical composition of soil used (wt%).

SiO <sub>2</sub>	Al <sub>2</sub> O <sub>3</sub>	Fe <sub>2</sub> O <sub>3</sub>	CaO	MgO	Na <sub>2</sub> O	K <sub>2</sub> O	$SO_3$	TiO <sub>2</sub>	MnO	ZrO <sub>2</sub>
47.770	12.210	8.845	19.367	4.261	3.980	1.940	0.454	0.860	0.231	0.082

129 2.3.2. Adsorption-desorption isotherms

130 Adsorption-desorption isotherms are comprised of an adsorption branch which indicates the tested 131 specimen adsorbs water vapour from the surrounding at a series of relative humidity and a desorption 132 branch which presents the tested specimen releases water vapour to surrounding to reach an equilibrium. 133 In this study, method of saturated salt solutions was used to measure adsorption-desorption isotherms of 134 compressed earthen samples in order to describe the hygroscopic behaviour according to GB/T 20312-135 2006 [27]. All samples were previously oven dried at 105 °C to reach a constant mass. Six relative 136 humidities, i.e.  $32.8 \pm 0.2$ ,  $43.2 \pm 0.1$ ,  $52.9 \pm 0.2$ ,  $64.9 \pm 0.2$ ,  $84.3 \pm 0.1$  and  $97.3 \pm 0.3$  % RH, were used 137 for tests and different relative humidity were obtained using saturated salt solutions (Table 3). The dried 138 samples were placed on the plastic meshes over airtight containers which were contained with various 139 saturated salt solutions from low to high, respectively (Fig. 3). The airtight containers were placed inside 140 a chamber at 20 °C and 60 % RH and then the samples were weighed periodically until the variation of 141 two consecutive results 24 h apart was less than 0.1 %. When the tested samples reached a moisture 142 equilibrium at 97.3  $\pm$  0.3 % RH condition, the adsorption branch tests were finished and samples were 143 transferred immediately into the  $84.3 \pm 0.1$  % RH condition to measure the desorption branch. The tested 144 samples were placed in the lower relative humidity after reaching an equilibrium at a certain relative

- 145 humidity. The desorption branch tests were completed when the tested examples reached an equilibrium
- 146 at  $32.8 \pm 0.2$  % RH condition.
- 147 Table 3 Saturated salt solutions used for obtaining different relative humidity.

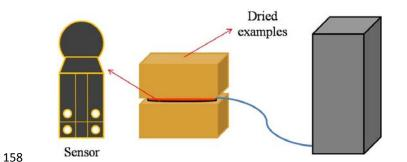


149 Fig. 3 Operation conditions for adsorption-desorption isotherms.

150 2.3.3 Thermal conductivity

148

The thermal conductivity values of compressed earthen samples were measured by using a Hot Disk apparatus (TPS-2500 S) according to ISO/DIS 22007-2:2015 [28]. Prior to testing, the equipment was calibrated with an expanded polystyrene board to ensure the accuracy of the tested results and the flatness of samples was checked to make a perfect contact between the sensor and the surface of sample, as shown in Fig. 4. Additionally, the samples were oven dried at 105 °C for 24 hours in order to measure the dry thermal conductivity of the samples .Each measurement was repeated three times and the mean value was reported.



159 Fig. 4 Experimental setup for thermal conductivity measurements by using Hot Disk apparatus.

160 2.3.4 Pore structure


161	TriStar 3000 surface area and porosity analyzer was used to characterize the specific surface area and
162	pore structure of the samples. The specific surface area, total volume of pores and pore size distribution
163	are crucial parameters to describe the pore structure of compressed earthen materials. Specific surface
164	area, pore volume and monolayer adsorption were determined by Brunauer-Emmett-Teller (BET)
165	method. All the samples were degassed at 250 °C overnight prior the nitrogen adsorption measurements.
166	The nitrogen adsorption measurements were carried out at -196 °C. The pore size distribution was
167	determined according to the desorption curve of isotherms using the Barrett-Joiner-Halenda (BJH)
168	method [29].

169 3. Results and discussions

170 3.1. Microstructure of compressed earthen bricks

The microstructure images of compressed earthen samples for different bulk densities are illustrated by scanning electron microscopy (SEM) in Fig. 5. It can be seen that there is a variation of pore quantity in compressed earthen samples at different bulk densities, the quantity of pore inside the matrix decreases with increasing bulk density. When the bulk density increases from 1.5 g/cm<sup>3</sup> to 2.1 g/cm<sup>3</sup>, the matrix of

- 175 compressed earthen bricks becomes more and more compact and the pore diameter reduces significantly.
- 176 When the bulk density is 2.1 g/cm<sup>3</sup>, the visible pores barely exist in matrix of compressed earthen sample,



177 which leads to a high compactness and a low porosity inside the matrix.

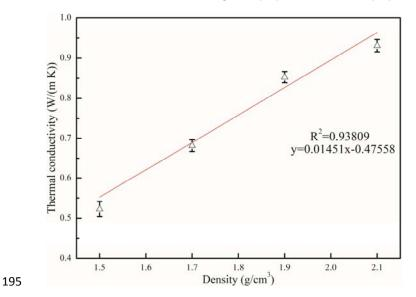
178

179 Fig. 5 SEM images of compressed earthen materials at different bulk densities.

180 3.2. Thermal conductivity

Thermal conductivity is one of the crucial parameters which are used to evaluate the thermal insulation of building materials. The lower thermal conductivity, the lower heat transfer through the building envelope. The effect of bulk density on thermal conductivity of compressed earthen bricks is presented in Fig. 6. In detail, the mean values of the thermal conductivity are reported with the uncertainty calculated as the standard deviation of the mean. As shown in Fig. 6, there is a linear correlation between the thermal conductivity and the bulk density, where the mean values of the thermal conductivity increase

from 0.5228 to 0.9308 W/(m K) with increasing bulk density. This phenomenon can be explained by the difference of thermal conductivity between air (about 0.026 W/(m K)) and compressed earthen bricks (between 0.5228 and 0.9308 W/(m K)), and increasing the bulk density will increase the solid content and decrease the porosity at the same time . In general, the compressed earthen material with low bulk density has more pores which were filled with air at dry state and the thermal conductivity value of air is considerably lower than solid phase. Therefore, the compressed earthen material with lower bulk density has lower thermal conductivity than materials with higher bulk density. The results are similar as



the conclusion in the studies of Tang et al. [15] and Taallah et al. [16].

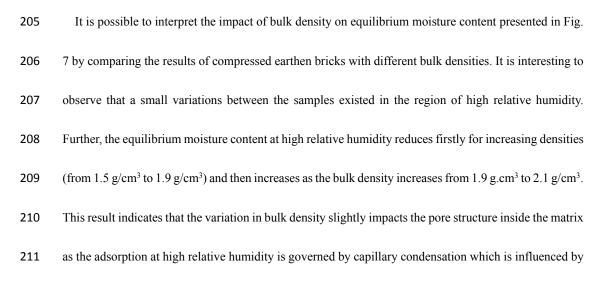
196 Fig. 6 Thermal conductivity vs. bulk density of compressed earthen material.

#### 197 3.3. Adsorption-desorption isotherms

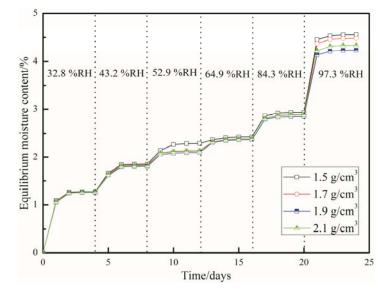
194

Fig. 7 shows the evolution of equilibrium moisture content of compressed earthen bricks with different bulk densities in increasing relative humidity. The evolution with time for compressed earthen bricks subjected to increasing relative humidity demonstrates that the response of samples to a relative humidity change is rather fast and equilibrium moisture content values of examples at different bulk densities usually reach a stabilization in four days. This shows that compressed earthen bricks with different bulk

203 densities can absorb moisture from surrounding with increasing relative humidity to regulate the indoor204 relative humidity.



the pore structure and pore size inside the matrix.



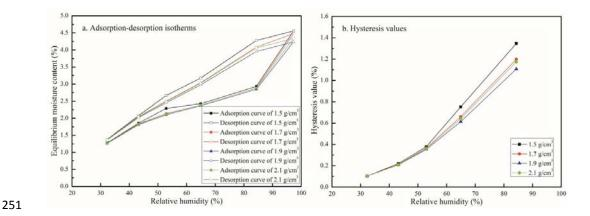
213

214 Fig. 7 Evolution of equilibrium moisture content with increasing relative humidity.

Fig. 8 shows the adsorption-desorption isotherms (Fig. 8a) and hysteresis values (Fig. 8b) of compressed earthen samples at different bulk densities. It can be seen from the adsorption curve, equilibrium moisture content increases with increasing relative humidity. This phenomenon indicates that the compressed earthen samples adsorb water vapour from surrounding as relative humidity

219	increases. Two mechanisms are suitable for interpretation of the adsorption [19]: (1) At low relative
220	humidity, water molecules reach to the pore walls and form a monolayer water film by Van der Waals'
221	force. (2) As the relative humidity increases, the water film becomes thicker until the narrow pores are
222	blocked and then the capillary condensation phenomenon occurs. When relative humidity rises and
223	reaches 52.89±0.2 % RH, the first inflection point is appeared on the adsorption curve. It means the
224	single layer surface adsorption occurs at the relative humidity of less than 52.89±0.2 % RH and when
225	relative humidity exceeds 52.89±0.2 % RH, the multilayer surface adsorption occurs. The relative
226	humidity of 84.34±0.1 % RH is the second inflection point which means the capillary condensation
227	occurs in narrow pores as relative humidity exceeds 84.34±0.1 % RH.
228	Fgaier et al. [30] presented that the variation in the adsorption behaviour is mainly related to the type
229	of clay and to the specific surface area of the raw materials. In this study, the adsorption curves of
230	compressed earthen bricks with different bulk densities are very close to each other. On the one hand,
231	the samples used in this study have the similar mineral composition as the rural materials were selected
232	from the same location; on the other hand, it may be explained by the similar specific surface area for
233	compressed earthen bricks with different bulk densities.
234	Additionally, a distinct difference, which is defined as hystersis, can be observed between adsorption
235	and desorption curves as shown in Fig. 8a. McGregor et al. [11] indicated that hysteresis is associated
236	with capillary condensation caused by micropores and mesopores inside the matrix and it can be used to
237	evaluate the moisture buffering as an important parameter. As shown in Fig. 8b, the hysteresis values of
238	compressed earthen bricks increase with increasing relative humidity as the same as Cagnon et al.'s
239	results [12]. This phenomenon can be explained that when the samples, which have completed the
240	adsorption process, start to release water vapour to surrounding, the narrow pores are blocked with

241 condensed water leads to the adsorbed water molecules can't evaporate outward and then hysteresis 242 occurs. With relative humidity reduces to the degree corresponding to Kelvin's radius, capillary 243 evaporation releases condensed water to surrounding in favour of developing a desorption process and 244 then the hysteresis value reduces with decreasing relative humidity. Fig. 8b also shows that the hysteresis 245 value increases firstly and then decreases with increasing bulk density at a given relative humidity. This 246 result can be interpreted by compactness variation caused by change of bulk density. Fgaier et al. [30] 247 presented a loose soil matrix that had an open texture which facilitated the entry and release of water 248 vapour and impeded increasing of the hysteresis value. When the bulk density increases to 2.1 g/cm<sup>3</sup>, 249 increasing of hysteresis values may be explained by increasing amount of mesopores as capillary 250 condensation, which is the reason for hysteresis, usually appears in mesopores [11].



252 Fig. 3 Adsorption-desorption isotherms and hysteresis values of compressed earthen samples at different bulk densities

#### 253 3.4. Porosity

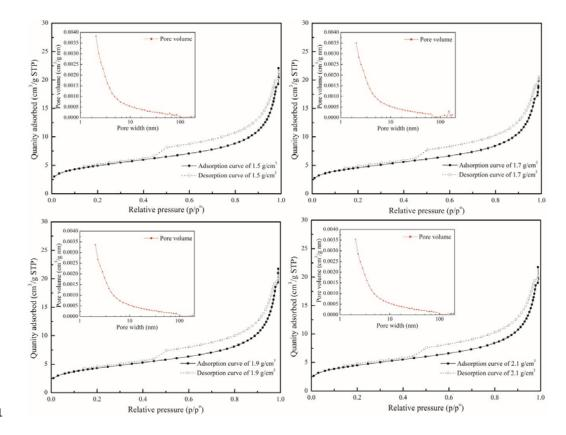
Nitrogen adsorption-desorption isotherms of compressed earthen bricks with different bulk densities are examined in order to characterise the effect of porosity on the hygroscopic behaviour. Nitrogen adsorption-desorption isotherms results are presented in Table 3 in terms of specific surface area and pore volume calculated by the BET method, and average pore width obtained with the BJH method.

Bulk density	Specific surface area $(m^2/g)$	Micropore volume (cm <sup>3</sup> /g)	Mesopore volume (cm <sup>3</sup> /g)	Average pore width (nm)
$(g/cm^3)$				
1.50	17.7023	0.001221	0.032239	8.2406
1.70	16.4277	0.001118	0.031268	8.2988
1.90	15.5008	0.000867	0.030785	8.3446
2.10	16.2091	0.000937	0.031019	8.1649

259	Specific surface area is a key indicator to evaluate the adsorption capacity of porous materials. Fgaier
260	et al. [30] demonstrated a series of experiments for three types of unfired clay bricks and the results
261	showed that the bricks with higher specific surface area have higher adsorption capacity. The
262	experimental values are distributed between 15 and 18 $m^2/g$ in this study, compared with 1 to 4 $m^2/g$ in
263	Raimondo et al.'s study [22] and 4 to 15 m <sup>2</sup> /g in Arrigoni et al.'s study [31]. These results interpret that
264	compressed earthen bricks in this study have a larger adsorption capability (between 2.30 $\%$ and 2.50 $\%$
265	at 64.92 %RH) than the existing studies (the highest value in Arrigoni et al.'s study is 2.028 % at 58 %RH).
266	Then, a slight difference in the specific surface area between compressed earthen bricks with different
267	bulk densities leads to the tested samples have a similar adsorption behaviour as shown in Fig. 7. In
268	addition, the tiny differences in the equilibrium moisture content between compressed earthen bricks
269	with different bulk densities at high relative humidity are caused by the slight differences in mesopore
270	volume of samples. The micropore volume reveals the hygroscopic ability at low relative humidity and
271	the mesopore volume are responsible for capillary condensation and hysteresis [9]. Furthermore, the
272	relationship between mesopore volume and bulk density results in the hysteresis value firstly reduces
273	and then increases with increasing bulk density.
274	Nitrogen adsorption-desorption isotherms and BJH desorption pore volume curves of compressed

274 Nitrogen adsorption-desorption isotherms and BJH desorption pore volume curves of compressed
275 earthen samples at different bulk densities are shown in Fig. 9. Adsorption-desorption isotherms at
276 different bulk densities express the same trend with relative pressure changes and the distinct hysteresis

277	loops existed between adsorption and desorption isotherms. According to a classification of
278	physisorption isotherms raised by the IUPAC in 1984, the hysteresis loops in this study are associated
279	with capillary condensation taking place in mesopores which are between 2 to 50 nm in diameter [29].
280	The IUPAC classified hysteresis loops in 4 types and related them with pore structures [32]. The
281	hysteresis loops in this study belong to the type H3 hysteresis loops which is observed with aggregates
282	of platelike particles. Isotherms with type H3 hysteresis loops indicate that the pores existed in the
283	examples may include micropores or mesopores which interconnect to form a slitlike pore [33]. The
284	compressed earthen bricks in this study contain amounts of clay minerals which demonstrate a platy
285	structure and there are many slitlike pores in the matrix of samples as shown in Fig. 5. In addition, the
286	absorption curves at different bulk densities are biased toward vertical coordinates when the relative
287	pressure of nitrogen is less than 0.1 and absorbed quantity values are lower than 5 cm <sup>3</sup> /g, showing that
288	the existing micropore volume values in the samples are very small. Then, the absorption curves rapidly
289	raise in the high relative pressure phase, demonstrating the existing pores in the samples may be
290	composed of irregular pores which are formed by accumulation of earthen materials.





292 Fig. 4 Nitrogen adsorption-desorption isotherms and BJH desorption pore volume results.

According to the existence of hysteresis between adsorption and desorption isotherms, desorption isotherms curves were used to analyze the distribution of the mesopores' widths. As shown in Fig. 9, there is no obvious peak in the BJH desorption pore volume curves of compressed earthen samples at different bulk densities. It reveals that the pore size of compressed earthen materials distributes in a high content and that no uniform pore structure exist in compressed earthen samples.

# 298 4. Conclusions

This study presented a series of experimental analyses for the thermal conductivity and hygroscopic behaviour of compressed earthen bricks at different bulk densities. The effect of bulk density on hygrothermal properties may be summarized as follows:

302 1. The thermal conductivity of compressed earthen bricks linearly increased with increasing bulk

density. This phenomenon might be explained by both porosity and pore diameter inside the matrixdecreased with increasing bulk density.

- 2. The moisture content in compressed earthen bricks with different bulk densities reached an
   equilibrium within four days after the relative humidity changed, which indicated that compressed
- 307 earthen bricks can be used to regulate the indoor relative humidity.
- 308 3. Compressed earthen bricks adsorbed water vapour from surrounding as relative humidity increased
- 309 according to single layer surface adsorption, multilayer surface adsorption and capillary condensation.
- 310 4. Compressed earthen bricks in this study have a larger adsorption capability to stabilize indoor
- 311 relative humidity than in earlier studies.
- 5. There are many slitlike pores in the matrix of samples and the pore size of compressed earthen
- 313 materials distributes in a high content.

## 314 Acknowledgements

- 315 This study is supported by The National Science Fund for Distinguished Young Scholars in China
- 316 (Project No. 51325803). Lei Zhang thanks the financial support from China Scholarship Council and
- 317 Research Council of Norway (Project No. 263919). The authors thank also The Research Centre on
- 318 Zero Emission Neighbourhoods in Smart Cities (ZEN) and NanoLab at NTNU for the support in
- 319 carrying out the experiments. The Research Council of Norway is acknowledged for the support to the
- 320 Norwegian Micro- and Nano-Fabrication Facility, NorFab.

# 321 References

- 322 [1] IEA 2015. Energy and climate change.
- 323 https://www.iea.org/publications/freepublications/publication/WEO2015SpecialReportonEnergyandClimateChange.pdf

- 324 [2] X.W. Liu, Y.M. Chen, H. Ge, P. Fazio, G.J. Chen, X.G. Guo. Determination of optimum insulation thickness for building
- 325 walls with moisture transfer in hot summer and cold winter zone of China. Energy Build 2015; 109: 361-8.
- 326 [3] D.B. Özkan, C. Onan. Optimization of insulation thickness for different glazing areas in buildings for various climatic regions
- 327 in Turkey. Appl energy 2011; 88: 1331-42.
- 328 [4] A.G. Hestnes, N.L. Eik-Nes. Zero Emission Building. Project report 2016. Trondheim: NTNU.
- 329 [5] L. Soudani, A. Fabbri, J.C. Morel, M. Woloszyn, P.A. Chabriac, H. Wong, A.C. Grillet. Assessment of the validity of some
- common assumptions in hygrothermal modeling of earth based materials. Energy Build 2016; 116: 498-511.6]
- 331 [6] X. Dong, V. Soebarto, M. Griffith. Achieving thermal comfort in naturally ventilated rammed earth houses. Build Environ
- **332** 2014; 82: 588-598.
- 333 [7] M. Hall, D. Allinson. Analysis of the hygrothermal functional properties of stabilised rammed earth materials. Build Environ
- **334** 2009; 44: 1935-42.
- 335 [8] M. Ozel. Determination of optimum insulation thickness based on cooling transmission load for building walls in a hot
- climate. Energy Convers Manag 2013; 66: 106-14.
- 337 [9] S. Liuzzi, M.R. Hall, P. Stefanizzi, S.P. Casey. Hygrothermal behaviour and relative humidity buffering of unfired and
- **338** hydrated lime-stabilised clay composites in a Mediterranean climate. Build Environ 2013; 61: 82-92.
- 339 [10] Q.D. Li, R.Y. You, C. Chen, X.D. Yang. A field investigation and comparative study of indoor environmental quality in
- 340 heritage Chinese rural buildings with thick rammed earth wall. Energy Build 2013; 62: 286-83.
- 341 [11] F. McGregor, A. Heath, E. Fodde, A. Shea. Conditions affecting the moisture buffering measurement performed on
- 342 compressed earth blocks. Build Environ 2014; 75: 11-8.
- 343 [12] H. Cagnon, J.E. Aubert, M. Coutand, C. Magniont. Hygrothermal properties of earth bricks. Energy Build 2014; 80: 208-17.
- 344 [13] M. Hall, D. Allinson. Assessing the effects of soil grading on the moisture content-dependent thermal conductivity of
- 345 stabilised rammed earth materials. Appl Therm Eng 2009; 29: 740-7.

- 346 [14] M.B. Mansour, A. Jelidi, A.S. Cherif, S.B. Jabrallah. Optimizing thermal and mechanical performance of compressed earth
- 347 blocks (CEB). Constr Build Mater 2016; 104: 44-51.
- 348 [15] A.M. Tang, Y.J. Cui, T.T. Le. A study on the thermal conductivity of compacted bentonites. Appl Clay Sci 2008; 41: 181-9.
- 349 [16] B. Taallah, A. Guettala. The mechanical and physical properties of compressed earth block stabilized with lime and filled
- 350 with untreated and alkali-treated date palm fibers. Constr Build Mater 2016; 104: 52-62.
- 351 [17] T. Ashour, A. Korjenic, S. Korjenic, W. Wu. Thermal conductivity of unfired earth bricks reinforced by agricultural wastes
- with cement and gypsum. Energy Build 2015; 104: 139-46.
- 353 [18] E.A. Adam, P.J. Jones. Thermophysical properties of stabilised soil building blocks. Build Environ 1995; 30: 245-53.
- 354 [19] T. Ashour, H. Georg, W. Wu. An experimental investigation on equilibrium moisture content of earth plaster with natural
- reinforcement fibres for straw bale buildings. Appl Therm Eng 2011; 31: 293-303.
- 356 [20] T. Ashour, A. Korjenic, S. Korjenic. Equilibrium moisture content of earth bricks biocomposites stabilized with cement and
- **357** gypsum. Cem Concr Compos 2015; 59: 18-25.
- 358 [21] F. McGregor, A. Heath, A. Shea, M. Lawrence. The moisture buffering capacity of unfired clay masonry. Build Environ
- **359** 2014; 82: 599-607.
- 360 [22] M. Raimondo, M. Dondi, F. Mazzanti, P. Stefanizzi, P. Bondi. Equilibrium moisture content of clay bricks: The influence of
- the porous structure. Build Environ 2007; 42: 926-932.
- 362 [23] L. Randazzo, G. Montana, A. Hein, A. Castiglia, G. Rodonò, D.I. Donato. Moisture absorption, thermal conductivity and
- 363 noise mitigation of clay based plasters: The influence of mineralogical and textural characteristics. Appl Clay Sci 2016; 132-
- **364** 133: 498-507.
- 365 [24] Standardization Administration of the People's Republic of China. GB/T 50123-1999. Standard for soil test method. Beijing:
- 366 Standards Press of China; 1999.(in Chinese)
- 367 [25] Ministry of Transport of the People's Republic of China. JTJ 051-93. Test methods of soils for highway engineering.

- 368 Beijing: China Communications Press; 1993.(in Chinese)
- 369 [26] H.Y. Yu, L. Zheng, J.J. Yang, L.L. Yang. Stabilised compressed earth bricks made with coastal solonchak. Constr Build
- **370** Mater 2015; 77: 409-18.
- 371 [27] Standardization Administration of the People's Republic of China. GB/T 20312-2006. Hygrothermal performance of
- 372 building materials and products-Determination of hygroscopic sorption properties. Beijing: Standards Press of China;
- **373** 2006.(in Chinese)
- 374 [28] ISO/DIS 22007-2, Plastics Determination of thermal conductivity and thermal diffusivity Part 2: Transient plane source
- 375 method.
- 376 [29] F. Collet, M. Bart, L. Serres, J. Miriel. Porous structure and water vapour sorption of hemp-based mateirals. Constr Build
- **377** Mater 2008; 22: 1271-80.
- 378 [30] F.E. Fgaier, Z. Lafhaj, C. Chapiseau, E. Antczak. Effect of sorption capacity on thermo-mechanical properties of unfired
- **379** clay bricks. J Build Eng 2016; 6: 86-92.
- 380 [31] A. Arrigoni, A.C. Grillet, R. Pelosato, G. Dotelli, C.T.S. Beckett, M. Woloszyn, D. Ciancio. Reduction of rammed earth's
- 381 hygroscopic performance under stabilisation: an experimental investigation. Build Environ 2017; 115: 358-67.
- 382 [32] K.S.W. Sing, R.T. Williams. Physisorption hysteresis loops and the characterization of nanoporous materials. Adsorpt Sci
- **383** Technol 2004; 22: 773-82.
- 384 [33] M. Kruk, M. Jaroniec. Gas adsorption characterization of ordered organic-inorganic nanocomposite materials. Chem Mater

**385** 2001; 13: 3169-83.